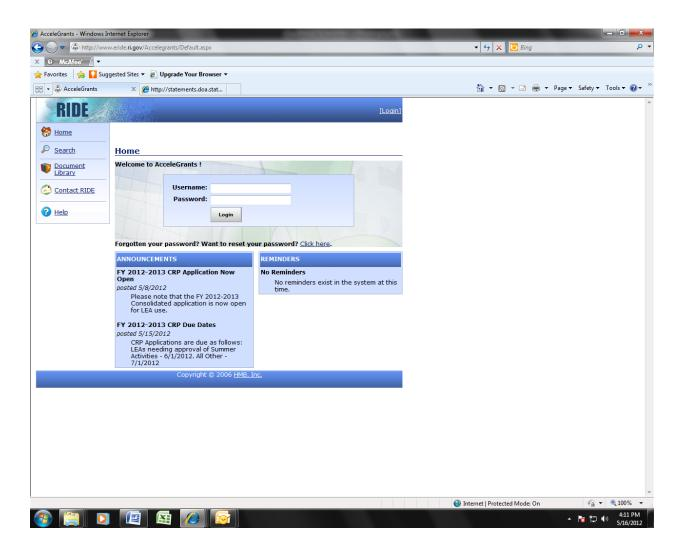
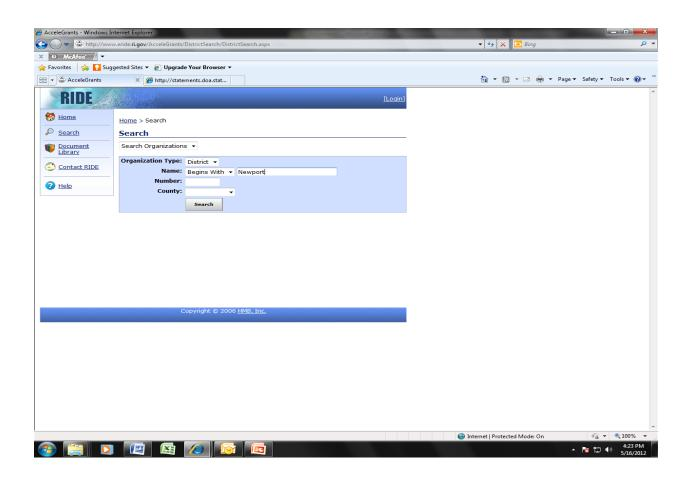
## **Instructions for Public Access to AcceleGrants Website**

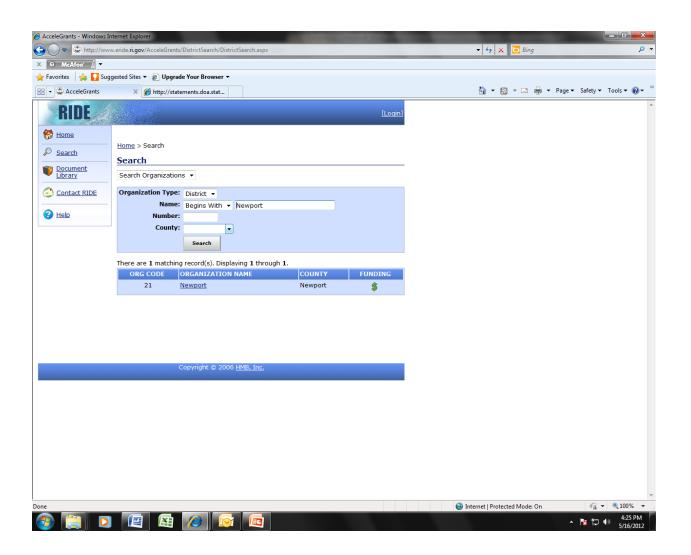
- **Step 1.** Go to web address: http://gms.ride.ri.gov
- **Step 2.** Then Click on the word <u>Search</u> located in the left hand column. See screen shot below.



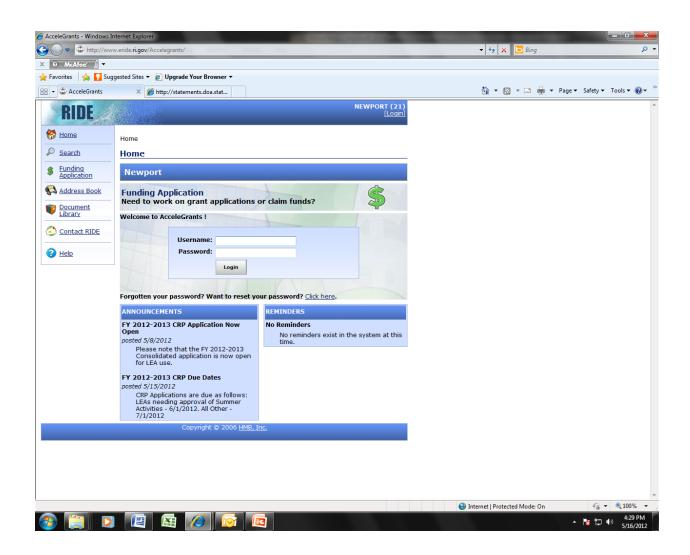
**Step 3.** On the next screen, enter the name or the first letter of the name of the organization to be searched. Example below: Enter "Newport" in the Name field and then click on the search button located below the name of the organization or leave the name field blank and click on the search button to display a list of all organizations in the AcceleGrants system.



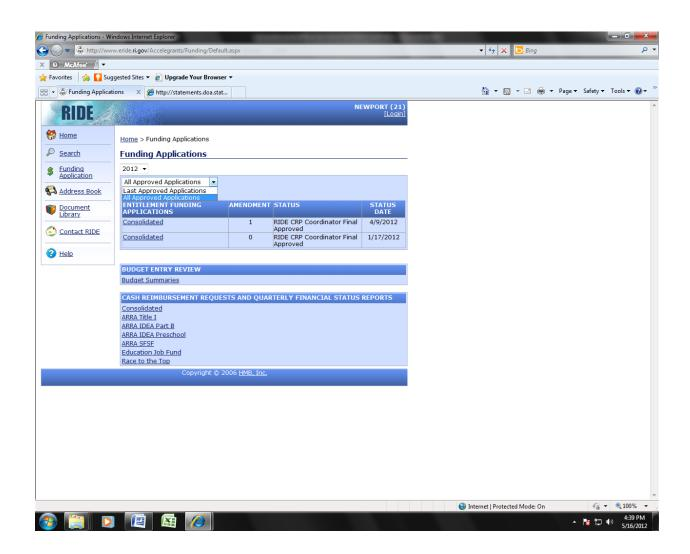
**Step 4.** The result will look like this screen shown below. Then either click on the name of the organization, in this case <a href="Newport">Newport</a> or click on the green dollar (\$) sign located under the word FUNDING.



**Step 5.** On the next screen (shown below), click on the large green dollar (\$) sign located in the center of the screen.



**Step 6.** You will now be able to search each application and the related quarterly expenditure reports and cash reimbursement requests by state fiscal year funded and all approved versions or the last approved version of each grant application type.



To view the LEA ESSER II applications, select 2021 as the fiscal year and click on ESSER II under the entitlement funding applications. Below is a list of LEAs that are receiving ESSER II funds and the amount of ESSER II allocated to each LEA.

Org Code	Organization	Allocation
41	Achievement First Providence Mayoral Academy	\$3,106,629.00
01	Barrington	\$286,550.00
58	Beacon Charter School	\$410,792.00
54	Blackstone Academy	\$612,112.00
96	Bristol Warren School District	\$1,889,795.00
03	Burrillville	\$1,537,026.00
04	Central Falls	\$6,739,205.00
81	Charette Charter	\$477,150.00
98	Chariho School District	\$1,174,391.00
06	Coventry	\$2,401,489.00
07	Cranston	\$8,969,793.00
08	Cumberland	\$2,235,741.00
40	Davies Career and Tech	\$1,163,074.00
09	East Greenwich	\$239,283.00
10	East Providence	\$5,230,672.00
97	Exeter-West Greenwich School District	\$517,549.00
12	Foster	\$179,419.00
99	Foster-Glocester School District	\$531,221.00
13	Glocester	\$576,854.00
48	Highlander Charter School	\$1,418,221.00
53	International Charter School	\$440,850.00
15	Jamestown	\$339,601.00
16	Johnston	\$2,571,753.00
52	Kingston Hill Academy	\$69,743.00
59	Learning Community	\$1,020,880.00
17	Lincoln	\$1,917,009.00
18	Little Compton	\$63,861.00
60	MET Career and Tech	\$1,427,015.00
19	Middletown	\$945,971.00
20	Narragansett	\$667,322.00
22	New Shoreham	\$60,000.00
21	Newport	\$3,056,659.00
23	North Kingstown	\$1,761,631.00
24	North Providence	\$2,803,918.00
25	North Smithfield	\$677,204.00

42	Nowell Leadership Academy	\$460,965.00
69	Nuestro Mundo	\$296,592.00
51	Paul Cuffee Charter School	\$1,580,562.00
26	Pawtucket	\$14,086,524.00
27	Portsmouth	\$888,020.00
28	Providence	\$57,265,624.00
83	Providence Preparatory	\$356,554.00
50	R.I. School for the Deaf	\$113,275.00
63	Rhode Island Nurses Institute Middle College	\$613,003.00
47	RIMA-Blackstone Valley	\$2,432,742.00
79	RISE Prep Mayoral Academy	\$388,380.00
30	Scituate	\$769,689.00
46	Segue Institute for Learning	\$440,093.00
31	Smithfield	\$788,332.00
32	South Kingstown	\$1,334,163.00
43	SouthSide Elementary Charter School	\$313,134.00
55	The Compass School	\$63,719.00
62	The Greene School	\$161,292.00
68	The Hope Academy	\$395,891.00
33	Tiverton	\$757,507.00
61	Trinity Academy for the Performing Arts	\$479,605.00
49	Urban Collaborative	\$331,420.00
64	Village Green	\$545,591.00
35	Warwick	\$5,429,122.00
38	West Warwick	\$3,677,623.00
36	Westerly	\$2,005,103.00
39	Woonsocket	\$12,877,502.00
	Total	\$166,372,410.00