Nevada Department of Education Consolidated State Plan Under the Every Student Succeeds Act



U.S. Department of Education

OMB Number: 1810-0576

Paperwork Burden Statement According to the Paperwork Reduction Act of 1995, no persons are required to respond to a collection of information unless such collection displays a valid OMB control number. The valid OMB control number for this information collection is 1810-0576. The time required to complete this information collection is estimated to average 2181 hour per response, including the time to review instructions, search existing data resources, gather the data needed, and complete and review the information collection. If you have any comments concerning the accuracy of the time estimate(s) or suggestions for improving this collection, please write to: U.S. Department of Education, Washington, DC 20202-4537. If you have comments or concerns regarding the status of your individual submission of this collection, write directly to: Office of Elementary and Secondary Education, U.S. Department of Education, 400 Maryland Ave., S.W., Washington, DC 20202-3118.

Expiration Date: November 30, 2019

Contents

Nevada Department of Education Consolidated State Plan Under the Every Student Succeeds Act	1
Cover Page: ESSA Amendment	5
Cover Page	ε
Title I, Part A: Improving Basic Programs Operated by Local Educational Agencies (LEAs)	8
Statewide Accountability System and School Support and Improvement Activities (1111(c) and (d))	8
Title I, Part C: Education of Migratory Children	<u>S</u>
Title I, Part D: Prevention and Intervention Programs for Children and Youth Who Are Neglected, Delinquer At-Risk	
Title II, Part A: Supporting Effective Instruction	S
Title III, Part A, Subpart 1: English Language Acquisition and Language Enhancement	10
Title IV, Part A: Student Support and Academic Enrichment Grants	10
Title V, Part B, Subpart 2: Rural and Low-Income School Program	10
Education for Homeless Children and Youth Program, McKinney-Vento Homeless Assistance Act, Title VII, S B	
Programs Included in the Consolidated State Plan	11
Letter from the State Superintendent	13
Section 1: Long-term Goals	14
Academic Achievement – Grades 3-5	15
Academic Achievement – Middle School	16
Academic Achievement – High Schools	17
Long Term Goals and Measures of Interim Progress: Elementary School ELA	18
Elementary School Math	19
Middle School ELA (Smarter Balance Assessments)	20
Middle School Math (Smarter Balance Assessments)	21
Long Term Goals and Measures of Interim Progress: High School ACT ELA and Math Math	22
ELA	22
Nevada uses the 4-year graduation rate as well as the 5-year graduation rate in the accountability system	24
4-Year ACGR	25
5-year Adjusted Cohort Graduation Rate (note, dates reflect original year class of)	26
5-Year ACGR	27
Nevada Expected Time to English Language Proficiency	28

Nevada Expected Time to English Language Proficiency	28
Section 2: Consultation and Performance Management	31
2.1 Consultation.	31
2.2 System of Performance Management	34
Section 3: Academic Assessments	38
Section 4: Accountability, Support, and Improvement for Schools	40
4.1 Accountability System.	40
SY1617-SY1819 Elementary School Star Ranges	58
Middle School Star Ranges	58
Performance Level Descriptions for each Star Level	59
4.2 Identification of Schools	65
Establishing Performance Level Expectations for Subgroups for Additional TSI	69
4.3 State Support and Improvement for Low-performing Schools.	70
Section 5: Supporting Excellent Educators	74
5.1 Educator Development, Retention, and Advancement	74
5.2 Support for Educators.	78
5.3 Educator Equity.	80
Section 6: Supporting All Students	84
6.1 Well-Rounded and Supportive Education for Students.	84
ELEMENTARY SCHOOL TO MIDDLE SCHOOL	86
6.2 Program-Specific Requirements.	91
Consolidated State Plan Assurances	111
APPENDICES	112
Appendix A: Measurments of interim progress	113
A. Academic Achievement	113
Smarter Balanced	113
ACT	113
B. Graduation Rates Four-year adjusted cohort graduation rate	113
5-year adjusted cohort graduation rate	114
C. English Language Proficiency	114
Appendix B: EDUCATOR EQUITY DIFFERENCES IN RATES	115
DIFFERENCES IN RATES CALCULATED USING STUDENT-LEVEL DATA	115
Appendix C: EDUCATOR EQUITY EXTENSION	117

Appendix D: ESSA WORK GROUP RECOMMENDATIONS	118
Accountability Work Group	118
Assessment Work Group	119
English Language Learner Work Group	120
School Improvement Work Group	121
Funding Streams Work Group	122
Teaching and Leading Work Group	123
Appendix E: Nevada's Approach to differentiated school support & improvement	126
Appendix F: overview of essa programs and budgets	127
Appendix G: Nevada educator performance framework for teachers	129
Appendix H: Staffing/Vacancy Data Comparisons (2015-2016 to 2016-2017)	130
Statewide	130
Elementary School Point Attribution Tables:	132
ES Indicator: Academic Achievement (25 points total)	132
ES Indicator: Growth (35 points total)	133
ES Indicator: English Language Proficiency (10 points total)	134
ES Indicator: Opportunity Gap (20 points total)	135
ES Indicator: Student Engagement (10 points total)	135
Middle School Point Attribution Tables	136
MS Indicator: Academic Achievement (25 points total)	136
MS Indicator: Growth (30 points total)	137
MS Indicator: English Language Proficiency (10 points total)	138
MS Indicator: Opportunity Gap (20 points total)	139
MS Indicator: Student Engagement (15 points total)	139
High School Point Attribution Tables	141
HS Indicator: Academic Achievement (25 points total)	141
HS Indicator: Graduation Rate (30 points total)	142
HS Indicator: English Language Proficiency (10 points total)	143
HS Indicator: College and Career Readiness (25 points total)	144
HS Indicator: Student Engagement (10 points total)	145

Cover Page: ESSA Amendment

Contact Information and Signatures

SEA Contact (Name and Position): Dr. Jonathan Moore, Acting Superintendent of Public Instruction

Telephone: 775.687.9200 **Email Address:** jpmoore@doe.nv.gov

Mailing Address: 700 E. 5th Street, Carson City, NV 89701

By signing this document, I assure that:

To the best of my knowledge and belief, all information and data included in this plan are true and correct. The SEA will submit a comprehensive set of assurances at a date and time established by the Secretary, including the assurances in ESEA section 8304.

Consistent with ESEA section 8302(b)(3), the SEA will meet the requirements of ESEA sections 1117 and 8501 regarding the participation of private school children and teachers.

Authorized SEA Representative (Printed Name): Dr. Jonathan Moore
Telephone: 775.687.9200
Signature of Authorized SEA Representative:
Date:

Cover Page

Contact Information and Signatures	
SEA Contact (Name and Position): Dr. Steve Canavero, State Superintendent	Telephone: 775.687.9200
Mailing Address: 700 E. 5 th Street Carson City, NV 89701 By signing this document, I assure that: To the best of my knowledge and belief, all information and data inc The SEA will submit a comprehensive set of assurances at a date and including the assurances in ESEA section 8304.	d time established by the Secretary,
Consistent with ESEA section 8302(b)(3), the SEA will meet the received 8501 regarding the participation of private school children and teach	•
Authorized SEA Representative (Printed Name) Dr. Steve Canavero	Telephone: 775.687.9200
Signature of Authorized SEA Representative	Date: 4, 12, 13—
Governor (Printed Name)	Date SEA provided plan to the Governor under ESEA section 8540: February 10, 2017
Signature of Governor	Date:

^{*}See Next Page for the Governor's Signature

Contact Information and Signatures	
SEA Contact (Name and Position) Dr. Steve Canavero, State Superintendent	Telephone 775.687.9200
Mailing Address: 700 E. 5 th Street Carson City, NV 89701	Email Address: scanavero@doe.nv.gov
Authorized SEA Representative (Printed Name) Dr. Steve Canavero	Telephone: 775.687.9200
Signature of Authorized SEA Representative	Date: Apr. 13, 2017
Signature of Governor (If Applicable)	Date:

Title I, Part A: Improving Basic Programs Operated by Local Educational Agencies (LEAs) Citation to ESEA, as amended by the ESSA, and Part 200 regulations

State Plan Requirements by Program	Statutory and Regulatory Requirements	Item(s) from Revised Template	Item(s) from Original Template	First Page Number
Eighth Grade Math Exception	1111(b)(2)(C); 34 CFR 200.5(b)	A.2.i-iii	3.A	p. 34
Native Language Assessments	1111(b)(2)(F); 34 CFR 200.6(f)(2)(ii) and (f)(4)	A.3.i-iv	3.B	p. 34

Statewide Accountability System and School Support and Improvement Activities (1111(c) and (d))

State Plan Requirements by Program	Statutory and Regulatory Requirements	Item(s) from Revised Template	Item(s) from Original Template	First Page Number
Subgroups	1111(c)(2)	A.4.i.a-d	4.1.B	p. 50
Minimum N-Size	1111(c)(3)	A.4.ii.a-e	4.1.C	p. 51
Establishment of Long-Term Goals	1111(c)(4)(A)	A.4.iii.a-c	1.A-C	p. 10
Indicators	1111(c)(4)(B)	A.4.iv.a-e	4.1.A	p. 36
Annual Meaningful Differentiation	1111(c)(4)(C)	A.4.v.a-c	4.1.D; 4.1.G	p. 53
Identification of Schools	1111(c)(4)(C)(iii) and (D); 1111(d)(2)(C)- (D)	A.4.vi.a-g	4.2.A-B	p. 62
Annual Measurement of Achievement	1111(c)(4)(E)(iii)	A.4.vii	4.1.E	p. 59
Continued Support for School and LEA Improvement	1111(d)(3)	A.4.viii.a-f	4.2.A.ii; 4.2.B.iii; 4.3.B-D	p. 62; p.64; p. 67
Disproportionate Rates of Access to Educators	1111(g)(1) (B)	A.5	5.3.B-C	p. 75
School Conditions	1111(g)(1)(C)	A.6	6.1.C	p. 84
School Transitions	1111(g)(1)(D)	A.7	6.1.A-B	p. 79

Title I, Part C: Education of Migratory Children

State Plan Requirements by Program	Statutory and Regulatory Requirements	Item(s) from Revised Template	Item(s) from Original Template	First Page Number
Supporting Needs of Migratory Children	1304(b)(1)	B.1.i-iv	6.2.B.ii –iii and vi	p. 86; p. 88
Promote Coordination of Services	1304(b)(3)	B.2	6.2.B.iv	p. 87
Use of Funds	1304(b)(4)	B.3	6.2.B.viii	p. 92

Title I, Part D:

Prevention and Intervention Programs for Children and Youth Who Are Neglected, Delinquent, or At-Risk

State Plan Requirements by Program	Statutory and Regulatory Requirements	Item(s) from Revised Template	Item(s) from Original Template	First Page Number
Transitions Between Correctional Facilities and Local Programs	1414(a)(1)(B)	C.1	6.2.C.i	p. 94
Program Objectives and Outcomes	1414(a)(2)(A)	C.2	6.2.C.ii	p. 95

Title II, Part A: Supporting Effective Instruction

State Plan Requirements by Program	Statutory and Regulatory Requirements	Item(s) from Revised Template	Item(s) from Original Template	First Page Number
Use of Funds	2101(d)(2)(A) and (D)	D.1	5.2.A	p. 74
Use of Funds to Improve Equitable Access to Teachers in Title I, Part A Schools	2101(d)(2)(E)	D.2	5.2.A; 5.3.E	p. 74; p. 76
System of Certification and Licensing	2101(d)(2)(B)	D.3	5.1.A	p. 71
Improving Skills of Educators	2101(d)(2)(J)	D.4	5.2.B	p. 74
Data and Consultation	2101(d)(2)(K)	D.5	2.C-D	p. 31

State Plan Requirements by Program	Statutory and Regulatory Requirements	Item(s) from Revised Template	Item(s) from Original Template	First Page Number
Teacher Preparation	2101(d)(2)(M)	D.6	5.1.B	p. 72

Title III, Part A, Subpart 1: English Language Acquisition and Language Enhancement

State Plan Requirements by Program	Statutory and Regulatory Requirements	Item(s) from Revised Template	Item(s) from Original Template	First Page Number
Entrance and Exit Procedures	3113(b)(2)	E.1	6.2.D.i	p. 96
SEA Support for English Learner Progress	3113(b)(6)	E.2.i-ii		p. 17
Monitoring and Technical Assistance	3113(b)(8)	E.3.i-ii	2.2.B and D	p. 29; p. 31

Title IV, Part A: Student Support and Academic Enrichment Grants

State Plan Requirements by Program	Statutory and Regulatory Requirements	Item(s) from Revised Template	Item(s) from Original Template	First Page Number
Use of Funds	4103(c)(2)(A)	F.1	6.1.A-E	p. 79
Awarding Subgrants	4103(c)(2)(B)	F.2		p. 81

Title V, Part B, Subpart 2: Rural and Low-Income School Program

State Plan Requirements by Program	Statutory and Regulatory Requirements	Item(s) from Revised Template	Item(s) from Original Template	First Page Number
Outcomes and Objectives	5223(b)(1)	H.1	6.2.F.i	p. 101
Technical Assistance	5223(b)(3)	H.2	2.2.D	p. 31

Education for Homeless Children and Youth Program, McKinney-Vento Homeless Assistance Act, Title VII, Subtitle B

State Plan Requirements by Program	Statutory and Regulatory Requirements	Item(s) from Revised Template	Item(s) from Original Template	First Page Number
Student Identification	722(g)(1)(B)	I.1	6.2.G.i	p. 101
Dispute Resolution	722(g)(1)(C)	I.2	6.2.G.iii	p. 102
Support for School Personnel	722(g)(1)(D)	I.3	6.2.G.ii	p. 101
Access to Services	722(g)(1)(F)(i)	I.4	6.2.G.v.1 and 2; 6.2.G.iv	p. 103
Strategies to Address Other Problems	722(g)(1)(H)	I.5.i-v	6.2.G.vi	p. 105
Policies to Remove Barriers	722(g)(1)(I)	I.6	6.2.G.vi	p. 105
Assistance from Counselors	722(g)(1)(K)	I.7		p. 105

Programs Included in the Consolidated State Plan

Instructions: Indicate below by checking the appropriate box(es) which programs the SEA included in its consolidated State plan. If an SEA elected not to include one or more of the programs below in its consolidated State plan, but is eligible and wishes to receive funds under the program(s), it must submit individual program plans for those programs that meet all statutory and regulatory requirements with its consolidated State plan in a single submission

\Box Check this box if the SEA has included <i>all</i> of the following programs in its consolidated State plan.
or
If all programs are not included, check each program listed below that the SEA includes in its consolidated State plan
☐ Title I, Part A: Improving Basic Programs Operated by Local Educational Agencies
☐ Title I, Part C: Education of Migratory Children
☐ Title I, Part D: Prevention and Intervention Programs for Children and Youth Who Are Neglected, Delinquent, or At-Risk
☐ Title II, Part A: Supporting Effective Instruction
☐ Title III, Part A: English Language Acquisition, Language Enhancement, and Academic Achievement

☐ Title IV, Part A: Student Support and Academic Enrichment Grants
☐ Title IV, Part B: 21st Century Community Learning Centers
☐ Title V, Part B, Subpart 2: Rural and Low-Income School Program
☐ Title VII, Subpart B of the McKinney-Vento Homeless Assistance Act: Education for Homeless Children and Youth Program (McKinney-Vento Act)
☐ Check this box if the State has developed an alternative template, consistent with the March 13 letter from ecretary DeVos to chief state school officers.
Check this box if the SEA has included a Cover Sheet with its Consolidated State Plan. Check this box if the SEA has included a table of contents or guide that indicates where the SEA addressed each equirement within the U.S. Department of Education's Revised State Template for the Consolidated Plan, issued March 2017.
Check this box if the SEA has worked through the Council of Chief State School Officers in developing its own emplate.
Check this box if the SEA has included the required information regarding equitable access to, and participation in the programs included in its consolidated State plan as required by section 427 of the General Education Provisions act.

Letter from the State Superintendent

Dear Nevadans.

Last May we began a statewide conversation about developing Nevada's Every Student Succeeds Act (ESSA) plan. ESSA replaces the No Child Left Behind Act and reauthorizes the Elementary and Secondary Education Act of 1965, returning much of the state's authority and flexibility to set policies, create timelines for progress, and develop school improvement plans that meet the needs of its students. From the start, the Nevada Department of Education (NDE) committed to writing a plan that puts ESSA and the new federal law in service to Nevada's priorities. After dozens of meeting with teachers, parents, principals, school district leaders, civil rights organizations, the business community, and other engaged Nevadans we believe we have created a plan that does just that.

Our plan offers an honest evaluation of the state of education in Nevada. According to the January 2017 *Quality Counts* report, Nevada ranks **last** among the 50 states and the District of Columbia. Nevada also has the **lowest** average score among states that require all 11th graders to take the ACT. Yet bright spots exist. Nevada's graduation rate is among the fastest improving in the nation, up from 62% in 2011 to 73.55% in 2016. Nevada was recognized as one of the top states for improvement on eighth grade reading and in science proficiency as measured by the National Assessment of Educational Progress. Nevada has also seen the fastest improvement on score of three or higher on Advanced Placement assessments both last year and the previous three years combined.

Still, the disparate impact on our state's most historically underserved students cannot be ignored, and bold action must be taken to ensure that all students have access to a great education. Our education system's chronic underperformance and persistent achievement gaps requires a fundamental change. In fact, change is already underway with the passage of close to two dozen new education programs and initiatives during the 2015 Legislative Session.

Nevada's plan strives to leverage ESSA as a catalyst for improvement and an opportunity to rally the state behind a singular goal: becoming the **fastest improving state in the nation**. The Department recognizes its limitations and will therefore focus on a few key strategies that it has the expertise to implement effectively and will drive the change we need to see.

- 1. Developing great school leaders
- 2. Using data to inform decisions impacting our schools
- 3. Identifying and improving our lowest-performing schools

To secure our place as the fastest improving state in the nation, we must continue to implement recently passed programs, hold ourselves accountable for improving student achievement, reinvest where we are having success, and redirect funds where outcomes are lagging.

I would like to thank the stakeholders who participated in developing Nevada's ESSA plan. It will require all of us, working together, to achieve the goals outlined within this plan.

Sincerely,

Steve Canavero, Ph.D.

Superintendent of Public Instruction

Section 1: Long-term Goals

Instructions: Each SEA must provide baseline data (i.e., starting point data), measurements of interim progress, and long-term goals for academic achievement, graduation rates, and English language proficiency. For each goal, the SEA must describe how it established its long-term goals, including its State-determined timeline for attaining such goals, consistent with the requirements in section 1111(c)(2) of the ESEA and 34 C.F.R. § 200.13. Each SEA must provide goals and measurements of interim progress for the all students group and separately for each subgroup of students, consistent with the State's minimum number of students.

In the tables below, identify the baseline (data and year) and long-term goal (data and year). If the tables do not accommodate this information, an SEA may create a new table or text box(es) within this template. Each SEA must include measurements of interim progress for academic achievement, graduation rates, and English language proficiency in Appendix A.

A. Academic Achievement.

i. **Description.** Describe how the SEA established its ambitious long-term goals and measurements of interim progress for improved academic achievement, including how the SEA established its State-determined timeline for attaining such goals.

Many indices rank Nevada at or near the bottom of all states in student achievement. Nevada is committed to be the fastest growing state in the nation in student achievement. Nevada is well-positioned to achieve that goal thanks to the passage of dozens of new laws and policies. There is also emerging evidence that Nevada is trending in the right direction. Our graduation rate, English learner performance in early grades, and eighth grade reading and science scores are some of the fastest improving in the country.

Nevada's leadership team and data department looked at other states' progress on nationally comparative measures of student success and set targets to match the highest rates of growth. NDE staff took current performance, projected annual growth to match the fastest growth demonstrated elsewhere, and created targets with that trajectory in mind. Most goals are set with a six-year time horizon to allow the existing investments and proposed changes to take hold, so measures are set with outcomes from 2022 in mind. These goals were recommended by the state superintendent, adopted by the State Board of Education, and communicated to education partners and LEAs throughout the state.

The development of Nevada's Academic Achievement goals was a thoughtful and inclusive process that incorporates Nevada's vision for being the fastest improving state in the nation. The NDE began the goal setting process with a review of historical student performance, baseline data and literature review of goal setting practices around the country. This information was shared with several stakeholder groups including the NDE's ESSA Advisory Group, the Accountability Work Group, and a Technical Advisory Group. Additionally, subject matter experts from NDE consulted with other states and considered the impact of the Academic Achievement goals on their program areas.

The following guidelines drove the goal-setting process for Nevada's academic achievement goals:

- 1. Set academic achievement goals separately for
- Elementary school ELA and Math
- Middle school ELA and Math
- High School ELA and Math
- 2. Long-term for Nevada will be six years. After six years, Nevada will re-establish the baseline and set a common long-term goal for all subgroups by the year 2030.

- 3. Nevada's long-term goals will be based on a 5% annual reduction in non-proficiency for all subgroups. Based on research, this trajectory puts Nevada on track to being the fastest improving state in the nation.
- 4. Nevada believes that all students can achieve and that beyond 2022, the next long-term goal will be that all students achieve at the same high rates.
- 5. Nevada will set annual measures of interim progress.
- 6. Nevada will begin with baseline data disaggregated by subgroup because in order for student achievement to occur, Nevada must first acknowledge where Nevada students are.
- 7. Lower achieving subgroups must improve at greater rates than higher achieving subgroups
- 8. All subgroups will achieve the same, high proficiency rate by 2030.
- 9. By 2022, long-term goals will result in goals that are differentiated by subgroup, but the gaps between subgroups will have closed and next goal setting exercise will establish one common achievement goal for all of Nevada students.
- ii. Provide the baseline and long-term goals in the table below.

Academic Achievement – Grades 3-5

Subgroups	Reading/ Language	Reading/ Language	Mathematics: Baseline Data	Mathematics: Long-term
	Arts: Baseline Data and Year	Arts: Long- term Goal	and Year	Goal
All students	49.9% (2016)	63.1% (2022)	39.9% (2016)	55.8% (2022)
Economically	37.9% (2016)	54.4% (2022)	28.8% (2016)	47.7% (2022)
disadvantaged				
students				
Children with	18.3% (2016)	39.9% (2022)	16.7% (2016)	38.8% (2022)
disabilities				
English learners	31.7% (2016)	49.8% (2022)	25.1% (2016)	44.9% (2022)
Hispanic	39.6% (2016)	55.6% (2022)	29.6% (2016)	48.2% (2022)
Asian	71.4% (2016)	78.9% (2022)	63.6% (2016)	73.3% (2022)
African-	33.0% (2016)	50.8% (2022)	21.1% (2016)	42.0% (2022)
American				
Native	32.9% (2016)	50.7% (2022)	23.4% (2016)	43.7% (2022)
American				
Pacific Islander	50.9% (2016)	63.9% (2022)	39.7% (2016)	55.7% (2022)
Caucasian	62.0% (2016)	72.1% (2022)	52.5% (2016)	65.1% (2022)
Multi-Race	58.5% (2016)	69.5% (2022)	47.8% (2016)	61.6% (2022)

Academic Achievement – Middle School

Subgroups	Reading/	Reading/	Mathematics:	Mathematics:
	Language	Language	Baseline Data	Long-term
	Arts: Baseline	Arts: Long-	and Year	Goal
	Data and Year	term Goal		2.112
All students	46.4% (2016)	60.6% (2022)	26.0% (2016)	45.6% (2022)
Economically	35.1% (2016)	52.3% (2022)	17.4% (2016)	39.3% (2022)
disadvantaged students				
Children with	9.0% (2016)	33.1% (2022)	5.1% (2016)	30.2% (2022)
disabilities	9.0% (2010)	33.170 (2022)	3.170 (2010)	30.270 (2022)
English learners	11.7% (2016)	35.1% (2022)	6.9% (2016)	31.6% (2022)
Hispanic	36.0% (2016)	53.0% (2022)	17.5% (2016)	39.4% (2022)
Asian	71.9% (2016)	79.3% (2022)	51.7% (2016)	64.5% (2022)
African	27.5% (2016)	46.7% (2022)	10.8% (2016)	34.4% (2022)
American				
Native	34.0% (2016)	51.5% (2022)	16.4% (2016)	38.6% (2022)
American				
Pacific Islander	45.4% (2016)	59.9% (2022)	26.4% (2016)	45.9% (2022)
Caucasian	60.7% (2016)	71.1% (2022)	38.3% (2016)	54.7% (2022)
Multi-race	54.8% (2016)	66.8% (2022)	30.8% (2016)	49.1% (2022)
·				

Academic Achievement – High Schools

Subgroups	English Language Arts: Baseline Data and Year	English Language Arts: Long- term Goals	Mathematics: Baseline Data and Year	Mathematics: Long-term Goals
All students	42.98% (2017)	55.88% (2022)	25.57% (2017)	42.41% (2022)
Economically disadvantaged students	30.92%(2017)	46.55% (2022)	15.79% (2017)	34.84% (2022)
Children with disabilities	6.60% (2017)	27.73% (2022)	2.92% (2017)	24.88% (2022)
English learners: Current and Former	8.61% (2017)	29.28% (2022)	5.29% (2017)	26.71% (2022)
English learners: Current	2.00% (2017)	24.17% (2022)	2.07% (2017)	24.22% (2022)
Hispanic	29.64% (2017)	45.55% (20220	14.60% (2017)	33.92% (2022)
Asian	61.34%(2017)	70.08% (2022)	44.90% (2017)	57.36% (2022)
African American	23.98% (2017)	41.18% (2022)	9.60% (2017)	30.05% (2022)
Native American	29.92% (2017)	45.78% (2022)	14.81% (2017)	34.09% (2022)
Pacific Islander	43.21% (2017)	56.06% (2022)	21.62% (2017)	39.35% (2022)
Caucasian	58.17% (2017)	67.63% (2022)	38.23% (2017)	52.20% (2022)
Multi-race	53.54% (2017)	64.05% (2022)	30.15% (2017)	45.95% (2022)

Nevada also set annual measures of interim progress for academic achievement toward our long-term goals.

Long Term Goals and Measures of Interim Progress:

Elementary School ELA

				y believe i			
Subgroup	2016	2017	2018	2019	2020	2021	2022
All	49.9%	52.4%	54.7%	57.0%	59.2%	61.2%	63.1%
Hispanic	39.6%	42.6%	45.5%	48.2%	50.8%	53.2%	55.6%
Asian	71.4%	72.8%	74.1%	75.4%	76.7%	77.8%	78.9%
African- American	33.0%	36.4%	39.6%	42.6%	45.4%	48.2%	50.8%
Native American	32.9%	36.3%	39.5%	42.5%	45.4%	48.1%	50.7%
Pacific Islander	50.9%	53.3%	55.7%	57.9%	60.0%	62.0%	63.9%
Caucasian	62.0%	63.9%	65.7%	67.4%	69.0%	70.6%	72.1%
Multi-race	58.5%	60.6%	62.6%	64.4%	66.2%	67.9%	69.5%
Children with Disabilities	18.3%	22.4%	26.3%	30.0%	33.5%	36.8%	39.9%
Economically Disadvantaged	37.9%	41.0%	44.0%	46.8%	49.4%	51.9%	54.4%
EL (Current + Former)	31.7%	35.1%	38.4%	41.4%	44.4%	47.2%	49.8%

Elementary School Math

			ary benot				
Subgroup	2016	2017	2018	2019	2020	2021	2022
All	39.9%	42.9%	45.8%	48.5%	51.1%	53.5%	55.8%
Hispanic	29.6%	33.1%	36.5%	39.6%	42.7%	45.5%	48.2%
Asian	63.6%	65.4%	67.2%	68.8%	70.4%	71.9%	73.3%
African- American	21.1%	25.0%	28.8%	32.3%	35.7%	38.9%	42.0%
Native American	23.4%	27.2%	30.9%	34.3%	37.6%	40.7%	43.7%
Pacific Islander	39.7%	42.7%	45.6%	48.3%	50.9%	53.4%	55.7%
Caucasian	52.5%	54.9%	57.2%	59.3%	61.3%	63.3%	65.1%
Multi-race	47.8%	50.4%	52.9%	55.3%	57.5%	59.6%	61.6%
Children with Disabilities	16.7%	20.9%	24.8%	28.6%	32.1%	35.5%	38.8%
Economically Disadvantaged	28.8%	32.4%	35.7%	39.0%	42.0%	44.9%	47.7%
EL (Current + Former)	25.1%	28.8%	32.4%	35.8%	39.0%	42.0%	44.9%

Middle School ELA (Smarter Balance Assessments)

Cubanana		2017	2018	2019			2022
Subgroup	2016	2017	2018	2019	2020	2021	2022
A 77	1 = 101	10.101		~ 4 4 0 4	- - 401	7 0 5 0 1	50 504
All	46.4%	49.1%	51.7%	54.1%	56.4%	58.6%	60.6%
Hispanic	36.0%	39.2%	42.2%	45.1%	47.9%	50.5%	53.0%
Asian	71.9%	73.3%	74.6%	75.9%	77.1%	78.2%	79.3%
African-	27.5%	31.1%	34.5%	37.8%	40.9%	43.9%	46.7%
American	27.670	011170	<i>CC</i> / 0	27.070	.0.,,0	.0.5 70	, , ,
American							
NI_4!	24.00/	27.20/	40.50/	42.40/	46.20/	40.00/	£1 £0/
Native	34.0%	37.3%	40.5%	43.4%	46.3%	49.0%	51.5%
American							
Pacific Islander	45.4%	48.1%	50.7%	53.2%	55.5%	57.8%	59.9%
Caucasian	60.7%	62.7%	64.6%	66.3%	68.0%	69.6%	71.1%
Multi-race	54.8%	57.1%	59.2%	61.3%	63.2%	65.0%	66.8%
TVICTOR TUCC	2 11070	571170	57.270	01.570	03.270	00.070	00.070
Children with	9.0%	13.5%	17.8%	21.9%	25.8%	29.6%	33.1%
	7.070	13.570	17.070	21.7/0	23.070	27.070	33.170
Disabilities							
						10.0	
Economically	35.1%	38.3%	41.4%	44.4%	47.1%	49.8%	52.3%
Disadvantaged							
EL (Current +	11.7%	16.1%	20.3%	24.3%	28.1%	31.7%	35.1%
Former)							
rormer)							

Middle School Math (Smarter Balance Assessments)

Subgroup 2016 2017 2018 2019 2020	2021	2022
		2022
All 26.0% 29.7% 33.2% 36.5% 39.7%	42.7%	45.6%
Hispanic 17.5% 21.6% 25.5% 29.3% 32.8%	36.2%	39.4%
Asian 51.7% 54.1% 56.4% 58.6% 60.6%	62.6%	64.5%
African- 10.8% 15.2% 19.5% 23.5% 27.3%	31.0%	34.4%
American		
American		
Native 16.4% 20.6% 24.6% 28.4% 31.9%	35.3%	38.6%
	33.3%	38.0%
American		
Pacific Islander 26.4% 30.1% 33.6% 36.9% 40.1%	43.1%	45.9%
Caucasian 38.3% 41.4% 44.4% 47.1% 49.8%	52.3%	54.7%
Multi-race 30.8% 34.2% 37.5% 40.6% 43.6%	46.4%	49.1%
Children with 5.1% 9.8% 14.3% 18.6% 22.7%	26.5%	30.2%
Disabilities 22.	20.070	20.270
Disabilities		
Economically 17.4% 21.5% 25.5% 29.2% 32.7%	36.1%	39.3%
· · · · · · · · · · · · · · · · · · ·	30.1%	39.3%
Disadvantaged		
EL (Current + 6.9% 11.6% 16.0% 20.2% 24.2%	28.0%	31.6%
Former)		

Long Term Goals and Measures of Interim Progress: High School ACT ELA and Math Math

Subgroup	2017 Baseline	2018 Goal	2019 Goal	2020 Goal	2021 Goal	2022 Goal
Asian	44.90%	47.65%	50.27%	52.76%	55.12%	57.36%
African	9.60%	14.12%	18.42%	22.50%	26.37%	30.05%
American						
Caucasian	38.23%	41.31%	44.25%	47.04%	49.68%	52.20%
Hispanic	14.60%	18.87%	22.93%	26.78%	30.44%	33.92%
Native	14.81%	19.07%	23.12%	26.96%	30.62%	34.09%
American						
Multi-race	30.15%	33.64%	36.96%	40.11%	43.10%	45.95%
Pacific	21.62%	25.54%	29.26%	32.80%	36.16%	39.35%
Islander						
IEP	2.92%	7.77%	12.38%	16.76%	20.93%	24.88%
Current +	5.29%	10.02%	14.52%	18.80%	22.86%	26.71%
Frm EL						
Current EL	2.07%	6.96%	11.62%	16.04%	20.23%	24.22%
FRL	15.79%	20.01%	24.00%	27.80%	31.41%	34.84%
All Students	25.57%	29.29%	32.83%	36.19%	39.38%	42.41%

ELA

Subgroup	2017 Baseline	2018 Goal	2019 Goal	2020 Goal	2021 Goal	2022 Goal
Asian	61.34%	63.27%	65.11%	66.85%	68.51%	70.08%
African	23.98%	27.78%	31.39%	34.82%	38.08%	41.18%
American						
Caucasian	58.17%	60.26%	62.25%	64.14%	65.93%	67.63%
Hispanic	29.64%	33.15%	36.50%	39.67%	42.69%	45.55%
Native	29.92%	33.43%	36.76%	39.92%	42.92%	45.78%
American						
Multi-race	53.54%	55.86%	58.07%	60.16%	62.16%	64.05%
Pacific	43.21%	46.05%	48.75%	51.31%	53.74%	56.06%
Islander						
IEP	6.60%	11.27%	15.71%	19.92%	23.93%	27.73%
Current +	8.61%	13.18%	17.52%	21.64%	25.56%	29.28%
Frm EL						
Current EL	2.00%	6.90%	11.55%	15.98%	20.18%	24.17%
FRL	30.92%	34.37%	37.66%	40.77%	43.73%	46.55%
All Students	42.98%	45.83%	48.54%	51.11%	53.55%	55.88%

B. Graduation Rate.

i. Description. Describe how the SEA established its ambitious long-term goals and measurements of interim progress for improved four-year adjusted cohort graduation rates, including how the SEA established its State-determined timeline for attaining such goals.

Nevada's leadership team looked at other states' progress on graduation rate improvement and set targets to match the best rates of growth. The graduation rate has grown significantly over the last five years, from 62% in 2010-11 to 73.55% in 2016,80.85% in 2017, and 83.17% in 2018..

The proposed six-year time horizon, with 2022 as the target year, allows time for investments and changes to demonstrate results. These goals were recommended by the state superintendent, adopted by the State Board of Education, and communicated to education partners and LEAs throughout the state.

The development of Nevada's graduation rate goals followed the same process described in the Academic Achievement section above. Through this considered process, the NDE's graduation goals are driven by the following guidelines:

- 1. Long-term for Nevada will be 5 years
 - a. After 5 years, Nevada will re-establish the baseline and set a common long-term goal for all subgroups by the year 2030
- 2. Nevada will set annual measures of interim progress.
- 3. Nevada will begin with baseline data disaggregated by subgroup because in order for Nevada to improve its graduation rate, Nevada must first acknowledge where its students are.
- 4. Lower achieving subgroups must improve at greater rates than higher achieving subgroups.
- 5. All subgroups will achieve the same, high graduation rate by 2030.
- 6. By 2022, long-term goals will result in goals that are differentiated by subgroup, but the gaps between subgroups will have closed and next goal setting exercise will establish one common graduation rate goal for all of Nevada students.
- ii. Provide the baseline and long-term goals for the *four-year adjusted cohort graduation rate* in the table below.

Nevada uses the 4-year graduation rate as well as the 5-year graduation rate in the accountability system.

Subgroup	Baseline (Data and Year)	Long-term Goal (Data and
- Subgroup	- Duseime (Duta and I cai)	Year)
All students		
	80.9% (2017)	89.4% (2022)
Economically disadvantaged		
students	76.8% (2017)	86.3% (2022)
Children with disabilities	64.7% (2017)	75.7% (2022)
English learners	04.770 (2017)	13.170 (2022)
Zinginia reutitets	81.7 (2017)	90.2 (2022)
Hispanic		
	79.7 (2017)	88.7 (2022)
Asian		
	93.1 (2017)	94.1 (2022)
African American		
	67.7 (2017)	78.2 (2022)
Native American		
	73.9 (2017)	83.9 (2022)
Pacific Islander		
	82.3 (2017)	90.3 (2022)
Caucasian		
	84.2 (2017)	90.7 (2022)
Multi-Race		
	81.3 (2017)	89.8 (2022)

4-Year ACGR

Subgroup	Class of					
	2017	2018	2019	2020	2021	2022
Asian	93.1	93.3	93.5	93.7	93.9	94.1
Caucasian	84.2	85.5	86.8	88.1	89.4	90.7
Pacific	82.3	83.9	85.5	87.1	88.7	90.3
Islander						
EL (Current +	81.7	83.4	85.1	86.8	88.5	90.2
Former)						
Multi-race	81.3	83.0	84.7	86.4	88.1	89.8
Winter Tucc	01.5	03.0	01.7	00.1	00.1	07.0
All	80.9	82.6	84.3	86.0	87.7	89.4
Hispanic	79.7	81.5	83.3	85.1	86.9	88.7
Hispanic	19.1	61.3	63.3	63.1	60.9	00.7
Economically	76.8	78.7	80.6	82.5	84.4	86.3
Disadvantaged						
Native	73.9	75.9	77.9	79.9	81.9	83.9
American						
African-	67.7	69.8	71.9	74.0	76.1	78.2
American						
Children with	64.7	66.9	69.1	71.3	73.5	75.7
Disabilities						

iii. If applicable, provide the baseline and long-term goals for each extended-year cohort graduation rate(s) and describe how the SEA established its ambitious long-term goals and measurements for such an extended-year rate or rates that are more rigorous as compared to the long-term goals and measurements of interim progress than the four-year adjusted cohort rate, including how the SEA established its State-determined timeline for attaining such goals.

The five-year graduation rate is reported on the 2014 cohort, for whom the 4-year graduation rate was 70%. In the 4-year graduation rate reported above, the 2016 cohort is referenced.

5-year Adjusted Cohort Graduation Rate (note, dates reflect original year class of)

Subgroup	Baseline (Data and Year)	Long-term Goal (Data and Year)
All students	82.9% (2017)	91.4% (2022)
Economically disadvantaged students	78.8% (2017)	88.3% (2022)
Children with disabilities	66.7% (2017)	77.7% (2022)
English learners	83.7% (2017)	92.2% (2022)
Hispanic	81.7% (2017)	90.7% (2022)
Asian	95.1% (2017)	96.1% (2022)
African American	69.7% (2017)	80.2% (2022)
Native American	75.9% (2017)	85.9% (2022)
Pacific Islander	84.3% (2017)	92.3% (2022)
Caucasian	86.2% (2017)	92.7% (2022)
Multi-race	83.3% (2017)	91.8% (2022)

5-Year ACGR

	~~					
Subgroup	Class of					
	2017	2018	2019	2020	2021	2022
Asian	95.1	95.3	95.5	95.7	95.9	96.1
Caucasian	86.2	87.5	88.8	90.1	91.4	92.7
Pacific	84.3	85.9	87.5	89.1	90.7	92.3
Islander						
EL (Current +	83.7	85.4	87.1	88.8	90.5	92.2
Former)						
rormer)						
Multi-race	83.3	85.0	86.7	88.4	90.1	91.8
Within Tace	03.3	05.0	00.7	00.4	70.1	71.0
All	82.9	84.6	86.3	88.0	89.7	91.4
7111	02.7	04.0	00.5	00.0	07.7	71.4
Hispanic	81.7	83.5	85.3	87.1	88.9	90.7
anspune .	01.7	00.0	00.0	07.11	00.7	70.7
Economically	78.8	80.7	82.6	84.5	86.4	88.3
Disadvantaged	, , , ,					
Disauvantageu						
Native	75.9	77.9	79.9	81.9	83.9	85.9
	13.7	11.2	17.7	01.7	05.7	05.7
American						
African-	69.7	71.8	73.9	76.0	78.1	80.2
	U2.1	/1.0	13.3	70.0	/0.1	00.2
American						
Children with	66.7	68.9	71.1	73.3	75.5	77.7
	00.7	08.9	/1.1	13.3	13.3	11.1
Disabilities						

C. English Language Proficiency.

- i. **Description.** Describe the State's uniform procedure, applied consistently to all English learners in the State, to establish research-based student-level targets on which the goals and measurements of interim progress are based. The description must include:
 - 1. How the State considers a student's English language proficiency level at the time of identification and, if applicable, any other student characteristics that the State takes into account (*i.e.*, time in language instruction programs, grade level, age, Native language proficiency level, or limited or interrupted formal education, if any). The state of Nevada considers the student's initial English proficiency level and the amount of time the student has spent in language instruction programs in establishing the expected timeline for English language acquisition.
 - 2. The applicable timelines over which English learners sharing particular characteristics would be expected to attain ELP within a State-determined maximum number of years and a rationale for that State-determined maximum.

Nevada Expected Time to English Language Proficiency

Initial ELP Level in Year 1	Years to Achieve EL Proficiency
1 - Entering	4-6 years
2 - Emerging	3-5 years
3- Developing	2-4 years
4 - Expanding	1-3 years
5 - Bridging	Considered EL Proficient
6 - Reaching	Considered EL Proficient

Nevada Expected Time to English Language Proficiency

Initial ELP Level	Expected Target	Year 1	Year 2	Year 3	Year 4	Year 5	Year 6
1 - Entering	Expected Proficiency Level	Level 1	Level 2	Level 3	Level 4	Level 4	Level 5
1 - Entering	Expected Progress	1.5-1.9	2.0-2.9	3.0-3.9	4.0-4.5	4.6-4.9	5.0+
2 -Emerging	Expected Proficiency Level	Level 2	Level 3	Level 4	Level 4	Level 5	
2 - Emerging	Expected Progress	2.0-2.9	3.0-3.9	4.0-4.5	4.6-4.9	5.0+	
3- Developing	Expected Proficiency Level	Level 3	Level 4	Level 4	Level 5		
3- Developing	Expected Progress	3.0-3.9	4.0-4.5	4.6-4.9	5.0+		
4 - Expanding	Expected Proficiency Level	Level 4	Level 4	Level 5			
4 - Expanding	Expected Progress	4.0-4.5	4.6-4.9	5.0+			
5 - Bridging		Considered	English	Language	Proficient	In Nevada	
6 - Reaching		Considered	English	Language	Proficient	In Nevada	

Rationale: The NDE and the ESSA English Learner Work Group reviewed research regarding English language acquisition in the development of the expected timeline for English language development. The research indicated that the average time for English learners to achieve academic English language proficiency was 4-7 years. The studies included:

Hakuta, K., Butler, Y.G., and Witt, D., 2000, *How Long Does It Take English Learners to Attain Proficiency?* Berkeley: University of California, Linguistic Minority Research Institute.

Haas, Huang, Tran, Yu, 2016, *The achievement progress of English learner students in Nevada*, Washington: U.S. Department of Education, Regional Educational Lab at WestEd.

Kieffer, M., Parker, C., 2016, *Patterns of English Learner Student Reclassification in New York City Public Schools*, Washington: U.S. Department of Education, Regional Educational Laboratory Northeast & Islands

3. How the student-level targets expect all English learners to make annual progress toward attaining English language proficiency within the applicable timelines.

The NDE assesses every English learner upon enrollment to understand the level of English proficiency. Based on initial English proficiency level, Nevada gives English learners up to six years to become proficient in English.

To set targets for that goal, Nevada's leadership team and data department looked at other states' progress and outlined a path to match the best rates of growth in those states. For English learners, Nevada compared its WIDA Access assessment performance to other states that use the same assessment.

The proposed six-year time horizon, with 2022 as the target year, allows time for state investments and systems changes in EL serves to demonstrate results. These goals were recommended by the state superintendent, adopted by the State Board of Education, and communicated to education partners and LEAs throughout the state.

ii. Describe how the SEA established ambitious State-designed long-term goals and measurements of interim progress for increases in the percentage of all English learners in the State making annual progress toward attaining English language proficiency based on 1.C.i. and provide the State-designed long-term goals and measurements of interim progress for English language proficiency.

Nevada annually assesses English learners with the WIDA assessment, a summative assessment that meets U. S. federal requirements. Nevada is one of thirty-nine states in the WIDA Consortium, which develops standards and assessments that promote educational equity for ELs. As a member of the WIDA Consortium, Nevada can compare its results with other states and set growth goals.

The long-term goal for English language proficiency, currently measured by the WIDA ACCESS assessment, is 90%. This would be a significant change from the current state of 24.9%. The NDE goal is that 90% of English learners will exit EL status within six years of initial EL identification and 90% of Long-term English learners will exit EL status by 2022*.

*This will be measured by aggregating the number of English learners who achieve Nevada's EL exit criteria over a six year period.

Subgroup	Baseline (Data and Year)	Long-term Goal (Data and Year)
EL Proficiency: English learners meeting Nevada's EL exit criteria over a 6-year period	24.9% (2016)	90% (2022)
EL Progress: English learners achieving adequate growth toward English proficiency	46.8% (2016)	80% (2022)

EL	Proficiency Progress	2016	2017	2018	2019	2020	2021	2022
All English Learners Proficiency	% English learners achieving Proficiency	Baseline 24.9%	25.0%	38.0%	51.0%	64.0%	77.0%	90.0%
All English Learners Progress	% English learners achieving AGP toward ELP	Baseline 46.8%	46%	53%	60%	67%	74%	80%

In order to assist eligible entities in meeting State-designed long-term goal for progress in achieving English language proficiency and meeting challenging academic standards, NDE identifies eligible entities to provide technical support through data analysis of the State's English Language Proficiency Assessment (ELPA). Districts that have schools in the lowest quartile and/or fail to meet the Adequate Growth Percentile (AGP) on the ELPA - an outcome measure of 50% of English learners at or above the 50th percentile - are targeted for support. Technical Assistance will be provided in one or more of the following areas:

- NDE will develop a system to track annually the LEAs progress in meeting interim and long-term English language proficiency and academic achievement goals.
- NDE will inform eligible entities in August of each school year of their status in meeting the interim and long-term English language proficiency and academic achievement goals. NDE will schedule on-site or virtual consultation.
- On-site district and school visitations that include classroom observations will be conducted to provide feedback to the district and school on the implementation of evidence-based NDE approved Language Instruction Educational Program (LIEP) models.
- Title III eligible entities will be provided technical support from a NDE cross-functional, collaborative team (subrecipient monitoring) in areas identified through the needs assessment of Title I schools identified for Comprehensive Support and Improvement (CSI) and Targeted Support and Improvement (TSI).
- LEAs will have opportunities to participate in professional development (supporting ELD instruction)
 conducted by NDE staff or contracted with WIDA for workshops and supports based on the identified
 need.
- A new model for Nevada EL Professional Development Plan will be implemented in 2017-18. The
 comprehensive professional State learning plan will build and sustain a system of learning for
 practitioners leading or teaching English learners. The 2-year plan supported by the WIDA
 professional development staff will provide facilitation training to a selected cohort from across the

state to provide professional development and support within districts. The intended outcome is to build teacher and administrator capacity to address the academic language and content demands for English learners.

- The Nevada EL Professional Development Plan will be coordinated with the State's four (4) Regional Professional Development Programs and Nevada System of Higher Education programs providing TESL (Teaching English as a Second Language) and ELAD (English Language Acquisition Development) endorsements.
 - The trained facilitators will be a high leverage strategy to build a State's vision for English learners and the English language development and content instructional capacity of educators.
- The State will conduct a correlation study to ensure that English learners who pass the ELPA also meet the state content assessments.
- NDE will assist eligible entities in helping to ensure that English learners meet challenging State Academic standards by implementing the monitoring process of English learners who are reclassified up to 4 years.
- NDE is in the process of developing a protocol to provide additional supports and or program services to English learners not meeting state academic standards.

Section 2: Consultation and Performance Management

2.1 Consultation.

Instructions: Each SEA must engage in timely and meaningful consultation with stakeholders in developing its consolidated State plan, consistent with 34 C.F.R. §§ 299.13 (b) and 299.15 (a). The stakeholders must include the following individuals and entities and reflect the geographic diversity of the State:

- The Governor or appropriate officials from the Governor's office;
- *Members of the State legislature;*
- *Members of the State board of education, if applicable;*
- LEAs, including LEAs in rural areas;
- Representatives of Indian tribes located in the State;
- Teachers, principals, other school leaders, paraprofessionals, specialized instructional support personnel, and organizations representing such individuals;
- Charter school leaders, if applicable;
- Parents and families;
- Community-based organizations;
- Civil rights organizations, including those representing students with disabilities, English learners, and other historically underserved students;
- *Institutions of higher education (IHEs);*
- Employers;
- Representatives of private school students;
- Early childhood educators and leaders; and
- *The public.*

Each SEA must meet the requirements in 34 C.F.R. § 200.21(b)(1)-(3) to provide information that is:

- 1. Be in an understandable and uniform format;
- 2. Be, to the extent practicable, written in a language that parents can understand or, if it is not practicable to provide written translations to a parent with limited English proficiency, be orally translated for such parent; and
- 3. Be, upon request by a parent who is an individual with a disability as defined by the Americans with Disabilities Act, 42 U.S.C. 12102, provided in an alternative format accessible to that parent.

A. Public Notice. Provide evidence that the SEA met the public notice requirements, under 34 C.F.R. § 299.13(b), relating to the SEA's processes and procedures for developing and adopting its consolidated State plan.

To align ESSA to Nevada's State Plan, the Nevada Department of Education (NDE) created an Advisory Group and six Focus Area Work Groups to develop and recommend strategies to ensure that all students are college, career, and community ready.

Work began in May 2016, and the six work groups that were convened included:

- Accountability
- Assessments
- English Language Learners
- Funding Streams
- School Improvement
- Teaching and Leading

Based on responses to the survey that was posted on the NDE website, various stakeholders, including teachers/other licensed personnel, school leaders, district-level administrators, business members, representatives from higher education, parents/family members, and other community representatives, who were specifically assigned as members of each group. All meeting dates/times were open for members of the public to attend.

Over two hundred Nevada citizens and advocates signed up to participate in the Work Groups and Advisory Group. Each Work Group met a minimum of three times and others met as many as five times. Each meeting were a minimum of two hours long. The Advisory Group met thirteen times between May 2016 and March 2017. Each of their meetings was at least two hours long. These work groups, as well as work groups initiated before ESSA and those continuing after this planning process, are composed of trusted advisors to the state department as the voices of schools and communities.

These work groups are critical and routine in how NDE serves its district and charter partners. With a commitment to grassroots engagement and just 18 LEAs across the state, the state department ensures federal compliance, provides guidance and technical assistance, and cultivates self-advocacy at the LEA level. Nevada's unique geography and population distribution is reflected in the fact that one of the county-wide districts enrolls approximately 70% of Nevada students, and schools are classified as urban, suburban, rural, and frontier. LEAs collaborate on common interests. Professional development is provided within the district or via one of three Regional Professional Development Programs, which are opt-in cooperative organizations. LEA leaders serve on the boards of RPDPs and align service offerings with identified development needs.

- **B.** Outreach and Input. For the components of the consolidated State plan including Challenging Academic Assessments; Accountability, Support, and Improvement for Schools; Supporting Excellent Educators; and Supporting All Students, describe how the SEA:
 - i. Conducted outreach to and solicited input from the individuals and entities listed above, consistent with 34 C.F.R. § 299.13(b), during the design and development of the SEA's plans to implement the programs that the SEA has indicated it will include in its consolidated State plan; and following the completion of its initial consolidated State plan by making the plan available for public comment for a period of not less than 30 days prior to submitting the consolidated State plan to the Department for review and approval.

More than thirty participants were a part of the Accountability work group. This group's four meetings were facilitated by the Assistant Director of the Assessment, Data, and Accountability Management Office at NDE. The participants reacted to NDE questions around school and

district accountability models and ways to incorporate equity into the systems, provided feedback, and finalized a set of recommendations, which was presented to the ESSA Advisory Group and submitted to the State Board of Education in January 2017.

The NDE designed and conducted an Assessments work group. Twelve participants from districts, advocacy organizations, professional associations, and an education non-profit were facilitated by the Administrator for the Assessment, Data, and Accountability Management Office. Through four meetings from August to October 2016, participants reacted to NDE concepts, provided feedback, and finalized a set of recommendations, which was presented to the ESSA Advisory Group, which approved it and submitted it to the State Board of Education in January 2017.

The English Learners work group was led by the Education Programs Supervisor for English Learners in the Office of Student & School Supports. Over four meetings from June to October 2016, participants reacted to NDE questions about accountability, funding, identification and reclassification of ELs. The group members, representing superintendents, district EL directors, and non-profit partners, provided feedback, and finalized a set of recommendations to the ESSA Advisory Group, which was submitted to the State Board of Education in January 2017.

One of the groups convened focused on understanding and advising on Federal Funding Streams in the ESEA recertification. Led by the State Superintendent, this group met four times between September and December 2016 and made recommendations to the ESSA Advisory Council. Key areas of interest were the creation of consolidated application for LEAs, NDE guidance memos to LEAs on federal funding flexibility, and district federal funding audits. The Funding Streams Work Group presented its recommendations to the ESSA Advisory Group, which approved it and submitted it to the State Board of Education in January 2017.

Forty-eight participants from districts, higher education, policy centers, advocacy organizations, professional associations, and an education non-profit participated in the School Improvement work group and were facilitated by NDE's Office of Student and School Support leaders. Through four meetings from June to October 2016, participants reacted to NDE concepts, provided feedback, and finalized a set of recommendations, which was presented to the ESSA Advisory Group and submitted to the State Board of Education in January 2017.

The Supporting Excellent Educators work group included forty participants from districts, higher education, business, advocacy organizations, professional associations, and an education non-profit. The Deputy Superintendent, Educator Effectiveness and Family Engagement facilitated the group and was assisted by NDE staff members. Through four meetings from June to November 2016, participants reacted to NDE concepts, provided feedback, and finalized a set of recommendations, which was presented to the ESSA Advisory Group, which presented the recommendations to the State Board of Education in January 2017.

Specific recommendations from the ESSA work groups are available in Appendix D.

The New Nevada Plan was made public in January 2017, and the draft Consolidated Plan was made available in February. Public comment was solicited from the State Board of Education and citizens for the 30-day public comment period. NDE staff adjusted the plans for the submission of this document.

ii. Took into account the input obtained through consultation and public comment. The response must include both how the SEA addressed the concerns and issues raised through consultation and public comment and any changes the SEA made as a result of consultation and public comment for all components of the consolidated State plan.

The six work groups analyzed data, researched options, and made recommendations to the Advisory Group, which was convened by the state superintendent and facilitated by NDE staff. Through presentations to the ESSA Advisory Group, NDE leadership monitored the progress of the work groups and created opportunities to collaborate. As the work groups were composed of representative groups, so too is the work of this plan coordinated across groups inside and outside the Department.

Through regular meetings with NDE Cabinet and staff, discussions of this plan with the Nevada Department of Higher Education, Nevada Workforce Development, Nevada Early Childhood Advisory Council, other state agencies, non-profit and corporate partners throughout the state, the State Superintendent and his team are planning for the administration of successful P-12 programs and alignment with other initiatives throughout the state.

The NDE team made this plan available to the public for 30 days to provide perspective and feedback for a period ending March 10, 2017. Through this process, the NDE team incorporated feedback to make the plan complete, clear and inclusive. Following the end of the public comment period for the New Nevada Plan and the Consolidated Plan, NDE convened the Advisory Group to review the public comment and made adjustments were necessary.

C. Governor's consultation. Describe how the SEA consulted in a timely and meaningful manner with the Governor consistent with section 8540 of the ESEA, including whether officials from the SEA and the Governor's office met during the development of this plan and prior to the submission of this plan. The State Superintendent kept the Governor apprised of work on the ESSA plans through conversations. When the New Nevada Plan became available for public comment on January 19th, the State Superintendent submitted the plan to the Governor. The Consolidated Plan was also shared with the Governor on February 10, the day it was made available for public comment.

Date SEA provided the plan to the Governor: 2/10/20172/10/20172/10/20172/10/2017

Check one:

⊠The Governor signed this consolidated State plan.

☐ The Governor did not sign this consolidated State plan.

2.2 System of Performance Management.

Instructions: In the text boxes below, each SEA must describe consistent with 34 C.F.R. § 299.15 (b) its system of performance management of SEA and LEA plans across all programs included in this consolidated State plan. The description of an SEA's system of performance management must include information on the SEA's review and approval of LEA plans, monitoring, continuous improvement, and technical assistance across the components of the consolidated State plan.

A. Review and Approval of LEA Plans. Describe the SEA's process for supporting the development, review, and approval of LEA plans in accordance with statutory and regulatory requirements. The description should include a discussion of how the SEA will determine if LEA activities align with: 1) the specific needs of the LEA, and 2) the SEA's consolidated State plan.

NDE is creating a consolidated planning system that will encompass a needs assessment, school and district performance plan (SPP and DPP), monitoring, and funding streams aligned to state goals and prioritized strategies. The needs assessment will specifically guide LEAs in the determination of needs, examine gaps and root causes to set priorities for focused planning. The NDE will conduct strategic consultations between cross-functional teams and district leadership to discuss and examine whether the goals were met or not met in the previous year. This reflection and feedback will guide LEAs in the development of actionable,

evidence-based plans. Plans will be due no later than 60 days after State Accountability Framework results are released and will be reviewed to ensure LEA goals are aligned and attainable and resources are available to ensure a high probability of success to meet the needs of all learners.

B. Monitoring. Describe the SEA's plan to monitor SEA and LEA implementation of the included programs to ensure compliance with statutory and regulatory requirements. This description must include how the SEA will collect and use data and information which may include input from stakeholders and data collected and reported on State and LEA report cards (under section 1111(h) of the ESEA and applicable regulations), to assess the quality of SEA and LEA implementation of strategies and progress toward meeting the desired program outcomes.

The NDE is developing a comprehensive and evidence-based monitoring system that provides a primary focus on indicators that leverage increased student achievement and ensure compliance with federal requirements and the appropriate use of federal funds. Instead of multiple NDE teams independently monitoring their own respective program several times a year within a district and its schools, NDE crossdepartmental and -functional teams will operate in a coherent and highly coordinated fashion in a redesigned and evolving monitoring system. These cross-departmental and -functional NDE teams will conduct risk analyses of LEA plans, school plans, and data in order to guide the Department's monitoring priorities. They will use desktop, fiscal, and on-site monitoring to ensure compliance, support effective implementation of interventions, and identify evidence of impact on student achievement. In addition to setting clear and high expectations, the Department will provide high-quality training and guidance to the cross-departmental and – functional NDE teams so that monitoring processes and tools are evidence-based, aligned across the Department, and deeply integrated across multiple programs to facilitate synergies and coherency for district and school improvement. The Department is currently redesigning monitoring rubrics, tools, and processes to be evidence-based and aligned with redesigned needs assessment tools, school performance plans, and district performance plans. In addition, NDE is building out a list of evidence-based service providers who can conduct high-quality needs assessments and support school improvement initiatives. Through the outcomes of the comprehensive monitoring process, schools and districts will be able to identify gaps in implementation of interventions and evidence of impact on student achievement. These gaps will inform what schools and districts needs to keep doing or do differently in order to reach their goals.

Collectively, these redesigns aim to create a more holistic and less intrusive monitoring system that leverages and coordinates high-impact work across NDE, LEAs, and schools, so as to amplify strong outcomes and prioritize needs across the state, while addressing financial and human resource constraints.

The NDE will monitor effective use of funds and the quality of the implementation of the evidence-based strategies by utilizing one or more of the following differentiated steps:

- Regularly scheduled problem-solving meetings with district personnel and/or external partner
- Calls between NDE and district personnel and/or external partner following the problem-solving meeting
- 90-day status update meetings between district personnel and/or external partner focusing on goals and action steps written in the School Performance Plan or District Performance Plan
- NDE may conduct district visits if deemed necessary

To support LEAs in spending federal funds strategically and effectively, the NDE will:

- Annually collect data on local grant spending
- Design local-to-state application for federal grant funds to drive alignment between local needs, activities, and spending
- Have cross-functional NDE teams review and approve LEA applications
- Assist LEAs in developing an innovative plan to strategically use funds.
- Assist LEAs and schools in identifying and selecting ESSA evidence-based interventions, strategies and activities

- Create pre-approved evidence based lists to streamline district identification, review, and approval processes.

NDE will expand the performance management tools used to assist the LEAs and schools in the evaluation of programs. The state, LEA and school will reflect on whether a site is effectively implementing the Language Instruction Educational Program models resulting in the desired outcomes. Through NDE's identification process - identifying LEAs that have schools in the lowest quartile and/or fail to meet the Adequate Growth Percentile (AGP) on the ELPA, including other available data and indicators - will receive additional Technical Assistance.

The Nevada's English Learners Program Part I and II Monitoring Instrument along with on-site district and school visitations will serve as the means to address program deficiencies, i.e., leadership support, EL program staffing, root cause data analysis, and LIEP model(s) implementation.

Through ePage, an electronic grant management system, the State will ensure that the use of the Title III, Part A subgrant is allocated to ESSA evidence-based instructional practices, professional development, supplemental curriculum, and materials that support high quality English Language Development instruction for all English learners.

C. Continuous Improvement. Describe the SEA's plan to continuously improve SEA and LEA plans and implementation. This description must include how the SEA will collect and use data and information which may include input from stakeholders and data collected and reported on State and LEA report cards (under section 1111(h) of the ESEA and applicable regulations), to assess the quality of SEA and LEA implementation of strategies and progress toward meeting the desired program outcomes.

Effective continuous improvement processes require transparency, strategic collaboration, skill in employing data-based decision-making, reflection, and expertise in providing successful interventions for struggling schools and students.

- NDE will annually gather comprehensive data related to student, school, educator, and LEA achievement/performance through the student information system and other contracted sources, including external evaluations.
- NDE will annually review data that is collected at the school and district levels to determine whether LEAs and schools are achieving state goals and interim benchmarks.

The NDE will periodically gather stakeholder input regarding program effectiveness and recommendations for continuous improvement. This will be collected through external councils that include but are not limited to:

- English Mastery Council (EL)
- Teachers and Leaders Council
- Special Education Advisory Council
- School Improvement Advisory Committee

Based on data gathered and stakeholder input received, the NDE will evaluate the effectiveness of SEA plan and implementation to determine next steps in the continuous improvement process. The NDE will consider the development/continuation of state advisory groups to review state progress in implementing state goals and strategies and to make recommendations for continuous improvement.

D. Differentiated Technical Assistance. Describe the SEA's plan to provide differentiated technical assistance to LEAs and schools to support effective implementation of SEA, LEA, and other subgrantee strategies. NDE has discretion to decide which LEAs have a sufficient plan and sufficient capacity and commitment to improve, and which LEAs will need additional support in order to improve. The SEA will create a prioritized

list of LEAs that have the highest percentage of Comprehensive Support & Improvement (CSI) and Targeted Support & Improvement (TSI) schools and demonstrate the greatest commitment to school improvement (e.g., voluntarily joining a Performance Compact). These LEAs and their schools will be given prioritized technical assistance from the SEA to specifically address the overall performance and the achievement gaps of sub-group populations (e.g. students with disabilities, English learners, economically disadvantaged, and race/ethnicity).

For example, NDE will take further steps to assist eligible entities if the strategies funded under Title III, Part A are not effective:

- Step 1: In year 1, provide on-site Technical Assistance with an NDE cross-functioning collaborative team using information generated from the required needs assessment (CSI and TSI schools) and the English Learners Program, Part I and II a Monitoring Instrument. Monitor LEAs progress quarterly, to monitor the progress of the school. Document progress reports in the State's monitoring system.
- Step 2: In year 2, require a review of EL evidence-based strategies and evaluation of implementation and effectiveness. Document in the State's monitoring system the data-driven decision making of the LEAs findings and next steps to support the schools.
- Step 3: At the end of year 3, the LEA must develop an EL Corrective Action Plan with the school. NDE will determine if the key strategies and LIEP model used in the school should continue or restrict the LEAs use of the key strategies/LIEP model in the school.

At least annually, a determination will be made whether to continue forward with the LEAs plan, make adjustments to the approach, or discontinue supports.

In addition, NDE will provide technical assistance for eligible Rural and Low-income School (RLIS) districts through targeted onsite and in-person support; phone and email communications; and the issuance of documents such as guidance memos to connect RLIS school districts to appropriate resources. As such, NDE will identify and address LEA needs through multi-channeled technical assistance and engage in open, inclusive, two-way discussion. These communications will be results-driven and focused on achieving measurable objectives ensuring alignment of NDE, LEA and Title V, Part B program objectives.

NDE's technical assistance will assist RLIS-eligible LEAs' implementation of RLIS activities by ensuring compliance with statutes, regulations, State Plan and SEA application; grant application management; implementation of program activities; fiscal control and fund accounting procedures; and state and subgrantee reporting requirements, including REAP grant performance metrics. In addition, NDE will provide technical assistance to ensure RLIS eligible LEAs are aware of expanded opportunities allowed under ESSA in Title 1, Part A; Title II, Part A; Title III; and Title IV, Part A ensuring academic achievement for all students. NDE will also ensure that RLIS districts and school know that REAP funds can be used for:

- Teacher recruitment and retention, including the use of signing bonuses and other financial incentives
- Teacher professional development, including programs that train teachers to utilize technology to improve teaching and to train special needs teachers
- Educational technology, including software and hardware
- Parental involvement activities
- Activities authorized under the Safe and Drug-Free Schools Activities authorized under Title I, Part A
- Activities authorized under Title III

The NDE wants district leaders, school principals, and instructional teams to take responsibility for improving their schools. The NDE will give consideration to other evidence based indicators of commitment provided by the district to improve lowest-performing schools. NDE may also decide to partner with LEAs where they are already providing support to ensure their schools are making sufficient improvement.

Once a district has been notified that it is designated as a priority and is therefore eligible for increased support, there is a range of steps that NDE may take with that district.

No further action by the NDE needs to be taken in the district at this point.

The NDE may conclude that the district has a sufficient plan for improvement in place, which is rigorous and credible, and that the leadership has the capacity to implement this plan; or, the district plan includes bringing in external support to meet a challenge the district has identified – and so the district will be allowed time to complete the plan.

The district needs additional support

The NDE may determine that additional support is necessary to enable the district to make sufficient improvement. The NDE will work with the LEA to identify where this support may come from and may recommend that the district enter into an arrangement to access this support. For example, working with an external vendor, working with internal training opportunities, or developing a partnership with high performing LEAs.

Differentiated School Support

The Department's multi-tiered approach to differentiated school improvement identifies the roles and responsibilities for NDE, districts, and charter schools for each tier, in addition to community actions, to facilitate system level alignment and coherence on accountability and supports. Nevada will use this approach to prioritize its work and more effectively target resources, supports, and interventions. This will ensure that NDE, districts, and charter schools are aligned and responsive to specific school needs.

Additional information about differentiated school support is in Section 4 of this plan.

Section 3: Academic Assessments

Instructions: As applicable, provide the information regarding a State's academic assessments in the text boxes below.

A.	Advanced Mathematics Coursework. Does the State: 1) administer end-of-course mathematics assessments
	to high school students in order to meet the requirements under section 1111(b)(2)(B)(v)(I)(bb) of the ESEA;
	and 2) use the exception for students in eighth grade to take such assessments under section 1111(b)(2)(C) of
	the ESEA?
	☐ Yes. If yes, describe the SEA's strategies to provide all students in the State the opportunity to be prepared
	for and to take advanced mathematics coursework in middle school consistent with section 1111(b)(2)(C) and
	34 C.F.R. § 200.5(b)(4).
	\square No.

- **B.** Languages other than English. Describe how the SEA is complying with the requirements in section 1111(b)(2)(F) of the ESEA and 34 C.F.R. § 200.6(f) in languages other than English.
 - i. Provide the SEA's definition for "languages other than English that are present to a significant extent in the participating student population," consistent with 34 C.F.R. §200.6(f)(4), and identify the specific languages that meet that definition.

Of the 15% of Nevada's K12 students who are English language learners, the predominant native language is Spanish (91.5%). Tagalog speakers are 1.9%, Chinese speakers are 1.0%, Vietnamese speakers are 0.6%, and Korean speakers are 0.5%. For purposes of identifying the "languages present to a significant extent in the participating student population," Spanish meets that definition.

ii. Identify any existing assessments in languages other than English, and specify for which grades and content areas those assessments are available.

Nevada administers required assessments in English. Smarter Balanced Assessments in English Language Arts and Mathematics, grades 3-8, have been implemented throughout the state. Smarter Balanced Assessments support the following accessibility features: Braille, stacked Spanish translations, videos in American Sign Language, glossaries provided in 10 languages and several dialects, as well as translated test directions in 19 languages, side-by-side bilingual test version, directions translated into native language, and bilingual glossary.

iii. Indicate the languages other than English identified in B.i. above for which yearly student academic assessments are not available and are needed.

Not applicable. No languages other than English and Spanish are present to a significant extent in the student population.

- iv. Describe how the SEA will make every effort to develop assessments, at a minimum, in languages other than English that are present to a significant extent in the participating student population by providing:
 - 1. The State's plan and timeline for developing such assessments, including a description of how it met the requirements of 34 C.F.R. § 200.6(f)(4);

After Nevada has administered consecutive years of successful testing under our new assessment system, Nevada will examine this system and its effects on English Language Learners. Nevada will quantify its populations of students who may require assessments in languages other than English in partnership with LEAs. Nevada will then meet with stakeholders and LEA representatives to define languages other than English that are present to a significant extent in the participating student population and make decisions at that point.

 A description of the process the State used to gather meaningful input on the need for assessments in languages other than English, collect and respond to public comment, and consult with educators; parents and families of English learners; students, as appropriate; and other stakeholders; and

To be determined, based on outcomes of analysis and stakeholder engagement.

3. As applicable, an explanation of the reasons the State has not been able to complete the development of such assessments despite making every effort.

Not applicable.

Section 4: Accountability, Support, and Improvement for Schools

Instructions: Each SEA must describe its accountability, support, and improvement system consistent with 34 C.F.R. §§ 200.12-200.24 and section 1111(c) and (d) of the ESEA. Each SEA may include documentation (e.g., technical reports or supporting evidence) that demonstrates compliance with applicable statutory and regulatory requirements.

4.1 Accountability System.

- Indicators. Describe the measure(s) included in each of the Academic Achievement, Academic Progress, Graduation Rate, Progress in Achieving English Language Proficiency, and School Quality or Student Success indicators and how those measures meet the requirements described in 34 C.F.R. § 200.14(a)-(b) and section 1111(c)(4)(B) of the ESEA.
 - i. The description for each indicator should include how it is valid, reliable, and comparable across all LEAs in the State, as described in 34 C.F.R. § 200.14(c).
 - ii. To meet the requirements described in 34 C.F.R.§ 200.14(d), for the measures included within the indicators of Academic Progress and School Quality or Student Success measures, the description must also address how each measure within the indicators is supported by research that high performance or improvement on such measure is likely to increase student learning (e.g., grade point average, credit accumulation, performance in advanced coursework).
 - iii. For measures within indicators of School Quality or Student Success that are unique to high school, the description must address how research shows that high performance or improvement on the indicator is likely to increase student learning, graduation rates, postsecondary enrollment, persistence, completion, or career readiness.
 - iv. To meet the requirement in 34 C.F.R. § 200.14(e), the descriptions for the Academic Progress and School Quality or Student Success indicators must include a demonstration of how each measure aids in the meaningful differentiation of schools under 34 C.F.R. § 200.18 by demonstrating varied results across schools in the State.

The Nevada School Performance Framework was designed to ensure that the statewide system of accountability for public schools complies with all requirements for the receipt of federal money under ESEA. The statewide system of accountability applies to all public schools, and includes annual ratings for each school, based on the performance of the school and whether each school meets the annual measurable objectives and performance targets in the system. The system includes consequences, rewards, and support, based on the ratings, and it is designed to direct available state money to public schools receiving one of the two lowest ratings of performance. Each measure in the school rating system is disaggregated by race/ethnicity and special population membership and reported on the school rating report. Reports are issued annually. Each of these measures aligns directly to federal accountability standards.

Indicator	Measure(s)	Description
i. Academic Achievement	Math and ELA SBAC (ES); Math and ELA SBAC (MS)	The academic achievement indicator will contribute between 20% and 25% to the total index score.
	Math and ELA ACT (HS)	Elementary Schools Student Proficiency for elementary schools will be determined for the state administered Smarter Balanced Criterion Referenced Tests (CRT) in mathematics, English Language Arts (ELA). The state CRT in math and ELA are administered to grades three through eight; so, depending on the grade configuration of the

Indicator	Measure(s)	Description
		elementary school, this results in three or four consecutive years of CRT test data.
		In support of Nevada's Read-By-Grade-Three legislation, elementary school status will include an additional measure of 3rd grade ELA proficiency.
		Additionally, Nevada administers the Nevada Alternate Assessment (NAA) to no more than one percent of Nevada's special education students who meet the strict criteria required in order to be assessed. The determinations about which students are eligible for this assessment are made through the IEP process. The NAA assesses students in mathematics and ELAand are administered to students in grades three through eight and eleven. The NAA results are incorporated in the respective CRT results for mathematics and ELA.
		Elementary school proficiency rates are determined by content area (mathematics, and ELA) and include students who take the CRT or the NAA. The number of test participants or 95% of enrolled students in the school, whichever is higher, serves as the denominator of the status rate, while the number of students who meet or exceed the minimum passing score for proficiency serves as the numerator of the rate.
		This rate is referred to as the percent above the cut (PAC).
		Proficiency rates for elementary schools will be determined through pooled averaging. Pooled averaging enables the number of students participating in each assessment to contribute proportionately to the school's overall proficiency rate. Additionally, schools not meeting N-size for individual content area assessments, may meet the N-size threshold with pooled averaging, and thus receive a rate.
		Proficiency rate for Read-by-Grade-Three (the additional emphasis on 3 rd grade literacy in elementary schools only) will be determined separately and will not be included in the pooled rates for the other CRT assessments. Since the legislation targets grade three, the measure will be based on the number of grade three students reaching proficiency on the CRT ELA assessment.
		Middle Schools
		Student proficiency for middle schools will be determined for the state administered Criterion Referenced Tests (CRT) in mathematics and English language arts (ELA), The state CRTs in

Indicator	Measure(s)	Description
-Huicatoi	- ivicasurc(s)	math and ELA are administered to grades three through eight; so, depending on the grade configuration of the middle school, this results in two or three consecutive years of test data.
		For most Nevada middle schools, proficiency rates will consist of two or three grade levels of the CRT in mathematics and ELA performance.
		Additionally, Nevada administers the Nevada Alternate Assessment (NAA) to no more than one percent of Nevada's special education students who meet the strict criteria required in order to be assessed. The determinations about which students are eligible for this assessment are made through the IEP process. The NAA assesses students in mathematics and ELA. The NAA in ELA and math are administered to students in grades three through eight. NAA results will be incorporated in the respective CRT results for mathematics and ELA.
		Middle school proficiency rates are determined by content area (mathematics and ELA) and include students who take the CRT, or the NAA. The number of test participants or 95% of enrolled students in the school, whichever is higher, serves as the denominator of the status rate, while the number of students who meet or exceed the minimum passing score for proficiency serves as the numerator of the rate. This rate is referred to as the percent above the cut (PAC).
		Proficiency rates for middle schools will be determined through pooled averaging. Pooled averaging enables the number of students participating in each assessment to contribute proportionately to the school's overall proficiency rate. Additionally, schools not meeting N-size for individual content area assessments, may meet the N-size threshold with pooled averaging, and thus receive a rate.
		High Schools
		Student Proficiency for high schools will be determined from the state administered ACT exams in mathematics and ELA. Only the ACT exam taken while a student is in 11 th Grade will count for the high school proficiency rates. The number of test participants or 95% of enrolled 11 th grade students in the school, whichever is higher, serves as the denominator of the status rate, while the

number of students who meet or exceed the minimum passing score for proficiency serves as the numerator of the rate.

Indicator	Measure(s)	Description
		Additionally, Nevada administers the Nevada Alternate
		Assessment (NAA) to no more than one percent of Nevada's
		special education students who meet the strict criteria required in
		order to be assessed. The determinations about which students are
		eligible for this assessment are made through the IEP process.
		NAA is administered in mathematics and ELA. The NAA in ELA
		and math are administered to students in grades three through
		eight and grade eleven.
		. The NAA results are incorporated in the respective math and ELA results.
		Proficiency rates for high schools will be determined separately
		for Mathematics and ELA and will be assigned points separately.
		Additional reported information
		Additional reported information will be included in the school
		accountability report for Academic Achievement. Proficiency
		rates will be disaggregated by all ten subgroups. Subgroup rates
		will be compared to District rates and subgroup's Measures of Interim Progress targets. There will be no points attached to this
		subgroup reporting, but the reporting will be used to identify
		schools in need of support and improvement. School failing to
		meet their goals may be eligible for TSI identification.
		Additionally, Nevada will include district averages as a point of
		comparison. Proficiency points are earned on the pooled rate for
		the all students group. Given that few Nevada schools have a full
		set of reportable subgroups, it is not possible to assign points at
		the subgroup level. Note the maximum school rating is capped at
		three out of five stars if the school is identified as a TSI school.
		Schools not meeting the 95% test participation requirements for
		two or more consecutive years will see a reduction in their NSPF
		index score.

Indica	ator	Measure(s)	Description
ii.	Other Academic Indicator	Math and ELA SBAC Median Growth Percentile and Adequate Growth Percentile and Closing Opportunity Gaps in ELA and Math (ES, MS)	Based on stakeholder input, in the elementary and middle school models, the other academic indicator will contribute 55% to the total index score in Elementary School and 50% to the total index score in Middle School, and consists of growth, growth to target and opportunity gap measures. Therefore, by weight, this measure carries the most influence in the overall index score for a school. Based on the historical inclusion of growth in our previous school rating system, Nevada has evidence that growth is one of the most influential factors in a school's rating.
			For the Elementary School framework, Student growth in ELA contributes 10%. Student growth in math contributes 10%. ELA growth to target contributes 7.5%. Math growth to target contributes 7.5%. ELA opportunity gap measure contributes 10%. Math opportunity gap measure contributes 10%.
			For the Middle School framework, student growth in ELA contributes 10%. Student growth in math contributes 10%. ELA growth to target contributes 5%. Math growth to target contributes 5%. ELA opportunity gap measure contributes 10%. Math opportunity gap measure contributes 10%.
			Student Growth and Growth to Target The Nevada Growth Model was designed in response to the Nevada Legislature's 2009 call for improving the measurement of student achievement through Assembly Bill 14.
			The Growth Model is a result of collaboration between Nevada district and state education leaders who worked with other states such as Colorado and with Dr. Damian Betebenner of the Center for Assessment. Nevada has a long history of using student growth as an effective measure in determining student progress. It has proven to be a highly reliable measure for Nevada and has proven to be a good measure of increased student learning.
			Student growth is a measure of student achievement over time. Nevada has adopted the Nevada Growth Model of Achievement (NGMA) to measure student progress. The NGMA yields two measures of student progress, a Student Growth Percentile (SGP) and an Adequate Growth Percentile (AGP). These measures require at least one score on a prior assessment and so are
			determined for grades four through eight using the SBAC ELA and Mathematics content assessments. Student Growth Percentiles are a norm-referenced measure which compares individual student achievement against the achievement of students with a similar score history. Adequate Growth Percentile is a criterion-referenced measure, which compares the student's SGP against the percentile needed to become proficient or stay

Indicator	Measure(s)	Description
		proficient on the state assessment in the next three years or by the end of the eighth grade.
		SGPs will not vary by grade span and is calculated for all schools in the same manner. SGPs contribute 20% to a school's total index score. (Student growth in ELA contributes 10%. Student growth in math contributes 10%). AGPs contribute 10% - 15% of a school's total index score (ELA growth to target contributes 5%-7.5%%. Math growth to target contributes 5%-7.5%. AGPs will leverage SGPs in the same manner as described above.
		Student growth on the ELA and Math assessments will be
		disaggregated for each subgroup of students.
		Closing Opportunity Gaps
		Opportunity gaps for elementary and middle schools are determined for students in need of improvement. Students in need of improvement are students who scored in the lowest two achievement levels (i.e. not proficient) on the state assessments from the previous year. The opportunity gap measure is the percentage of the students in need of improvement from the previous year who meet their Adequate Growth Percentile target for the current year.

point attribution tables.

The closing opportunity gap measure contributes 20% to the elementary and middle school models. (ELA opportunity gap measure contributes 10%. Math opportunity gap measure contributes 10%). Students evaluated in the opportunity gap measure are those who did not earn a passing score on the prior year's ELA or mathematics assessments. These assessments are standardized across the state and used by all districts; however, the ability of this group of prior non-proficient students to make adequate growth varies across the state. This fact allows this measure to meaningfully differentiate schools. The percentage of

these students meeting their adequate growth percentile (AGP) targets will be measured and assigned points according to the

Due to a high number of schools that do not meet the SEA's minimum n-size for each subgroup, the SEA, in consultation with stakeholders, reviewed historical data and determined that our historically underserved subgroups were overrepresented in the set of students who were not successful on the state assessments. By creating a group of non-proficient students, the SEA is able to mitigate the n-size problem, focus efforts on underserved subgroups and place emphasis on instruction. Disaggregated student performance will be reported with this measure so that the performance of each sufficiently large subgroup can be seen consistent with feedback from

		student growth percentile (SGP) model. Nevada has a long history of using this valid and reliable student progress measure. Additionally, the SEAs extensive stakeholder input further supports and prioritizes the use of growth measures in Nevada's elementary and middle school accountability systems. A technical overview of the SGP model can be found at http://www.nj.gov/education/njsmart/performance/SGP_Technical_Overview.pdf.
ator	Measure(s)	Description stakeholders during Nevada ESSA plan development. The subgroup reporting will not be a point earing measures. The AGP of this group of students will come from the SEAs

cohort graduation rate is determined through the cohort validation process and follows federal guidelines for reporting an adjusted cohort graduation rate. This process results in preliminary graduation rates in October, with disaggregated rates determined in December. Because these dates are past the required state school accountability reporting date of September 15th, the cohort rates used for this indicator lags one year behind the other accountability indicators in the school rating system. Additionally the 4-year and 5-year cohort graduation rate will be disaggregated by subgroups. This Graduation analysis will be computed using the 4-year cohort graduation rate from the previous school year. Since the 4-year cohort graduation rate reported in the NSPF lags by one year, the graduation analysis must also lag by one year. The graduation analysis will not be a point earning measure but will be used for school designations like Targeted Support and to meet federal reporting requirements Students with the most significant cognitive disabilities are able to earn the new Alternative Diploma passed into law by Assembly Bill 64, during the 79th Session of the Nevada Legislature (2017). Nevada's Alternative Diploma aligns with ESSA's requirements for an alternate diploma. The academic content for the courses required for students to attain the Alternative Diploma must be aligned to grade-level alternate achievement standards that are aligned to the Nevada Alternate Assessment. Students with the most significant cognitive disabilities are eligible to be assessed on the Nevada Alternate Assessment and receive the Alternative Diploma. The	Indicator	Measure(s)	Description
model. The measures for this indicator consist of the 4-year cohort graduation rate and the 5-year cohort graduation rate. The cohort graduation rate is determined through the cohort validation process and follows federal guidelines for reporting an adjusted cohort graduation rates. This process results in preliminary graduation rates in October, with disaggregated rates determined in December. Because these dates are past the required state school accountability reporting date of September 15th, the cohort rates used for this indicator lags one year behind the other accountability indicators in the school rating system. Additionally the 4-year and 5-year cohort graduation rate will be disaggregated by subgroups. This Graduation analysis will be computed using the 4-year cohort graduation rate from the previous school year. Since the 4-year cohort graduation rate reported in the NSPF lags by one year, the graduation analysis must also lag by one year. The graduation analysis will not be a point earning measure but will be used for school designations like Targeted Support and to meet federal reporting requirements. Students with the most significant cognitive disabilities are able to earn the new Alternative Diploma passed into law by Assembly Bill 64, during the 79th Session of the Nevada Legislature (2017). Nevada's Alternative Diploma aligns with ESSA's requirements for an alternate diploma. The academic content for the courses required for students to attain the Alternative Diploma must be aligned to grade-level alternate achievement standards that are aligned to the Nevada Alternate Assessment. Students with the most significant cognitive disabilities are eligible to be assessed on the Nevada Alternate Assessment. Students with the most significant cognitive disabilities are eligible to be assessed on the Nevada Alternate Assessment and receive the Alternative Diploma. The		Graduation Rate	evaluated separately and will contribute 25% and 5%
disaggregated by subgroups. This Graduation analysis will be computed using the 4-year cohort graduation rate from the previous school year. Since the 4-year cohort graduation rate reported in the NSPF lags by one year, the graduation analysis must also lag by one year. The graduation analysis will not be a point earning measure but will be used for school designations like Targeted Support and to meet federal reporting requirements Students with the most significant cognitive disabilities are able to earn the new Alternative Diploma passed into law by Assembly Bill 64, during the 79 th Session of the Nevada Legislature (2017). Nevada's Alternative Diploma aligns with ESSA's requirements for an alternate diploma. The academic content for the courses required for students to attain the Alternative Diploma must be aligned to grade-level alternate achievement standards that are aligned to the Nevada Alternate Assessment. Students with the most significant cognitive disabilities are eligible to be assessed on the Nevada Alternate Assessment and receive the Alternative Diploma. The			model. The measures for this indicator consist of the 4-year cohort graduation rate and the 5-year cohort graduation rate. The cohort graduation rate is determined through the cohort validation process and follows federal guidelines for reporting an adjusted cohort graduation rate. This process results in preliminary graduation rates in October, with disaggregated rates determined in December. Because these dates are past the required state school accountability reporting date of September 15th, the cohort rates used for this indicator lags one year behind the other
to earn the new Alternative Diploma passed into law by Assembly Bill 64, during the 79 th Session of the Nevada Legislature (2017). Nevada's Alternative Diploma aligns with ESSA's requirements for an alternate diploma. The academic content for the courses required for students to attain the Alternative Diploma must be aligned to grade-level alternate achievement standards that are aligned to the Nevada Alternate Assessment. Students with the most significant cognitive disabilities are eligible to be assessed on the Nevada Alternate Assessment and receive the Alternative Diploma. The			computed using the 4-year cohort graduation rate from the previous school year. Since the 4-year cohort graduation rate reported in the NSPF lags by one year, the graduation analysis must also lag by one year. The graduation analysis will not be a
Alternative Diploma option is available to students who are 22 and younger. Both the standard and alternative diplomas count in			to earn the new Alternative Diploma passed into law by Assembly Bill 64, during the 79 th Session of the Nevada Legislature (2017). Nevada's Alternative Diploma aligns with ESSA's requirements for an alternate diploma. The academic content for the courses required for students to attain the Alternative Diploma must be aligned to grade-level alternate achievement standards that are aligned to the Nevada Alternate Assessment. Students with the most significant cognitive disabilities are eligible to be assessed on the Nevada Alternate Assessment and receive the Alternative Diploma. The Alternative Diploma is distinct from a Standard Diploma.by The Alternative Diploma option is available to students who are 22 and younger. Both the standard and alternative diplomas count in the state's graduation statistics. These diplomas are state defined

Indicator		Measure(s)	Description
iv.	Progress in Achieving English Language	WIDA ACCESS Adequate Growth Percentile (ES, MS, HS)	The English language proficiency indicator in the elementary, middle, and high school models will contribute 10% to the total index score.
v.	Proficiency		Nevada has computed student growth percentiles (SGP) and adequate growth percentiles (AGP) for the past two years under the consultation of Dr. Damian Betebenner from the Center on Assessment. The methodology is analogous to the methodology used for the student growth percentiles described above in the Academic Progress indicator. By design, this measure is longitudinal and based on at least two years of student performance on this assessment. This measure is valid, reliable and comparable statewide. This measure does not include English learners in pre-school.
			Student performance on the WIDA ACCESS assessment is included for students at all three school levels and will contribute 10% to the total index score. The percentage of students meeting their Adequate Growth Percentile (AGP) is the measure used for this indicator for elementary, middle, and high schools. Growth to target calculations for the WIDA ACCESS data are set to five years or by the twelfth grade. A student who meets their AGP target has a score history that predicts they will earn a scaled composite score that is associated with a five achievement level within five years or by the twelfth grade, whichever comes first.
			The same methodology for calculating AGP using the WIDA ACCESS will be used for all schools across the state.
vi.	School Quality or Student Success	Chronic Absenteeism (ES, MS, HS); Science Proficiency (NV Science for ES MS, and HS,); Percentage of	The measures in this indicator will contribute between 10% and 35% of the total index score depending on the school level and indicate the contribution of the science assessment to the pooled proficiency rate at the ES and MS level, and science proficiency rate at HS level.
		students meeting high school readiness (MS);	The student success indicator at elementary school consists of a measure of student chronic absenteeism and contributes 10% to the total index score. In addition, the science assessment will
		Percentage of students with academic learning plans (MS);	contribute up to 5% of a school's rating. The student success indicator at middle school contributes 15% to the total index score and consists of a measure of student chronic absenteeism (10%), high school matriculation requirements (3%)
		Percentage of students who are credit sufficient by the end of 9 th grade (HS).	and academic learning plans (2%). In addition, the science assessment will contribute up to 5% of a school's rating.

T 1' 4	N. ()	D 11
Indicator	Measure(s)	Description The student success indicator at the high school contributes 35%
	Post-Secondary Program Preparation Participation and Completion (HS) Advanced Diploma	to the total index score and consists of a measure of chronic absenteeism (5%), 9 th grade credit sufficiency (5%), Advanced Diploma (5%), and Post-Secondary Preparation (20%). Additionally, the science assessment will contribute up to 5% of a school's rating.
	(HS)	Chronic Absenteeism
		Chronic absenteeism is understood to be a leading indicator of student success and will be included in ES, MS and HS performance frameworks. Chronic Absenteeism will measure the percentage of students missing ten percent or more of school days for any reason, including excused, unexcused, and disciplinary absences. Students who are absent due to school sponsored activities are not considered absent for the purposes of this calculation. Only students that have been enrolled at the school for 91 days or more (or the equivalent minutes for schools with an alternative schedule) are included in the Chronic Absenteeism school rate, in accordance with ESSA's partial attendance requirements.
		The methodology for determining school ratings for chronic absenteeism has been aligned with nationally recognized definitions of levels of chronic absenteeism for 2017-2018. Schools demonstrating improvement of at least ten percent or more over the prior year's performance will earn at maximum an additional 0.5 (high schools) to 1 point (elementary schools), up to the total possible points. Maximum possible points are 5 points for high schools and 10 points for elementary/middle schools.
		Chronic absenteeism will measure all students and be reported separately for each subgroup of students. Each year, this rate will be collected directly from LEAs using a common set of data collection rules. This approach to data collection and analysis ensures the measure will be valid and reliable.
		High School Readiness
		High School Readiness is determined through district submitted data consisting of the number of students at the end of grade 8 of the current school year meeting the requirements in NAC 389.445 (1) a-d. NAC 389.445 Required units of credit; pupils with disabilities; pupils who transfer between schools; recognition of certain programs of homeschool study. (NRS 385.080,

Indicator	Measure(s)	Description
1110120101	1/1045410(5)	392.033)
		 Except as otherwise provided in subsection 4, a pupil must earn at least the following units of credit during the seventh and eighth grades for promotion to high school: (a) One and one-half units of credit in English with a passing grade; (b) One and one-half units of credit in mathematics with a
		passing grade; (c) One unit of credit in science with a passing grade; and
		(d) One unit of credit in social studies with a passing grade.
		Academic Learning Plans
		Academic Learning plans are required for middle school students per NRS 388.165. At the middle/junior high school level, academic learning plans are to be developed for each student on initial enrollment. An academic learning plan rate is determined through district submitted data consisting of the number of all students at the school by the end of the school year and the number of all students with an academic learning plan. This measure is in support of state initiatives in which K-12, higher education and workforce development efforts are being aligned in order to improve outcomes for all Nevadans. The inclusion of this measure will bolster the importance of these plans and lay the groundwork for future improvements to them. The SEA has evidence to suggest that the rates at which these plans are in place are not 100% for all of Nevada schools, and so the collection of this information will provide some degree of differentiation in school ratings. If in the future, academic learning plans are discovered to be in place for all Nevada middle school and high school students, this measure will be considered for removal from the system. Since these data will be collected from all LEAs for all middle and high schools, this measure will be both valid and reliable.
		Ninth Grade Credit Sufficiency
		This rate will be determined by the number of ninth grade students who earned at least five credits by the end of their first year of high school. This will be a pooled average in which the

numerator will consist of the number of ninth grade students with at least five credits and the denominator will be the total number of ninth grade students. This measure will consider ninth grade credits earned during the regular school year (i.e. not during summer school after the end of the ninth grader's school year).

Indicator	Measure(s)	Description
-----------	------------	-------------

Science Proficiency

Pursuant to section 1111(b)(2)(B)(v)(II) of ESSA, the science CRT is administered to students in grades 5, 8, and 10. This will be a measure of student proficiency. In making annual determinations of school performance, science will be incorporated with all measures. As part of our calculation process, NDE will pool the ELA, math and science proficiency scores in Elementary and Middle School. High School science proficiency rates will be reported separately in addition to math and ELA proficiency rates.

The pooled averaging methodology will result in an overall test proficiency rate by which the numerator is the total number of ELA, Math and Science assessments passed and the denominator is the total number of ELA, Math and Science assessments administered. This approach enables the SEA to rate more schools because the n-size requirement will be met by sufficiency in the denominator. Small schools that are still unable to achieve the minimum n-size after pooling will be rated by combining multiple years of data.

Post-Secondary Preparation (HS)

20% of a high school rating will come from both access or "participation" (10%) and outcomes or "completion" (10%) related to post-secondary readiness opportunities. There will be four, equally valued ways in which Nevada high schools can earn points for this measure. Participation and completion in Advanced Placement, International Baccalaureate, Career and Technical Education, or Dual Credit. Both participation and performance measures will contribute equally to the total index score; however, the point attribution will differ between the measures. In particular, participation is a less rigorous standard than performance and so the threshold required in order to earn maximum points for participation will be higher than for performance. Participation and performance are uniquely defined for each of the opportunities, but will carry the same weight in the system. Students may only count once for participation and once for performance in this category regardless of the number of opportunities in which they engage. For example, a student may count in the school's PPM participation measure if they are enrolled in an IB program, a Dual Credit program, or a CTE program. Students who may be enrolled in all three opportunities will also only count once.

Advanced Diploma

The percentage of students earning an advanced diploma will also be measured and contribute 5% of the CCR Indicator points.

B. Subgroups.

i. List the subgroups of students from each major and racial ethnic group in the State, consistent with 34 C.F.R. § 200.16(a)(2), and, as applicable, describe any additional subgroups of students used in the accountability system.

American Indian / Native American Black / African-American Hispanic / Latino Asian Pacific Islander Two or More Races White / Caucasian Students with Disabilities English Learners

Economically Disadvantaged as measured by eligibility for Free and Reduced Lunch status.

ii. If applicable, describe the statewide uniform procedure for including former children with disabilities in the children with disabilities subgroup for purposes of calculating any indicator that uses data based on State assessment results under section 1111(b)(2)(B)(v)(I) of the ESEA and as described in 34 C.F.R. § 200.16(b), including the number of years the State includes the results of former children with disabilities.

Nevada does not identify former children with disabilities in our student information system. As such, Nevada does not track the performance of this group of students.

iii. If applicable, describe the statewide uniform procedure for including former English learners in the English learner subgroup for purposes of calculating any indicator that uses data based on State assessment results under section 1111(b)(2)(B)(v)(I) of the ESEA and as described in 34 C.F.R. § 200.16(c)(1), including the number of years the State includes the results of former English learners.

Nevada will include ELs in this subgroup for four years after exiting.

iv. If applicable, choose one of the following options for recently arrived English learners in the Stat	e:
\square Exception under 34 C.F.R. § 200.16(c)(3)(i) or	
⊠ Exception under 34 C.F.R. § 200.16(c)(3)(ii) or	
\square Exception under section 1111(b)(3) of the ESEA and 34 C.F.R. § 200.16(c)(4)(i)(B). If selected,	
provide a description of the uniform procedure in the box below.	

District and school staff will assess and report math and ELA for recently arrived English learners, but will exclude the results in accountability measures for the first year, until growth data are available. At that time, recently arrived EL results will be included in both growth and status measures. The NDE tracks students who are new in country (NIC). In order to facilitate the reporting of EL students as described, the NDE will also track students who were NIC the previous year.

Specifically, Nevada will assess and report performance of English learners on the ELA and math assessment in each year of the student's enrollment in school, and for the purposes of the state-determined accountability system, for the first year of the student's enrollment in the school will exclude the results. NDE will include a measure of student growth on the assessment in the second year of the student's enrollment in school, and include proficiency on the assessments in the third year of the student's enrollment in school, and each succeeding year of enrollment.

C. Minimum Number of Students.

- i. Provide the minimum number of students for purposes of accountability that the State determines are necessary to be included in each of the subgroups of students consistent with 34 C.F.R. § 200.17(a). In order for the SEA to determine any of the measures in the school accountability system, there must be at least ten student records. For reported elements, if the number is less than ten, results will be suppressed. For point-earning measures with fewer than ten student records, measures will not be determined.
- ii. If the State's minimum number of students for purposes of reporting is lower than the minimum number of students for purposes of accountability, provide that number consistent with 34 C.F.R. § 200.17(a)(2)(iv).

 Not applicable.
- iii. Describe how the State's minimum number of students meets the requirements in 34 C.F.R. § 200.17(a)(1)-(2);

The minimum number of student records required for calculation in each measure is ten. This number was chosen during the development of Nevada's ESEA waiver. The decision for this size was made because it enabled the state to include more schools in the accountability analysis than were included under No Child Left Behind (NCLB), provided sufficient protection from identifying individual students and could be used to determine statistically reliable measures in the accountability model.

The N size of ten will apply to all school classification where a school classification refers to the school's star rating; however, with respect to school designation for TSI, ATSI, and CSI, the N size will be increased to 25. In the SEA's experience and through stakeholder input, the N size should be increased for these type of high stakes designations.

iv. Describe how other components of the statewide accountability system, such as the State's uniform procedure for averaging data under 34 C.F.R. § 200.20(a), interact with the minimum number of students to affect the statistical reliability and soundness of accountability data and to ensure the maximum inclusion of all students and each subgroup of students under 34 C.F.R. § 200.16(a)(2);

Nevada will not average data as a part of the accountability system. When the state accumulates enough historical data, NDE may revisit this decision.

v. Describe the strategies the State uses to protect the privacy of individual students for each purpose for which disaggregated data is required, including reporting under section 1111(h) of the ESEA and the statewide accountability system under section 1111(c) of the ESEA;

Nevada will use a minimum N size of 10 for reporting data for all students and all subgroups of students. When reporting data, cell sizes of fewer than ten are suppressed to protect students from being identified.

i. Provide information regarding the number and percentage of all students and students in each subgroup described in 4.B.i above for whose results schools would not be held accountable under the State's system for annual meaningful differentiation of schools required by 34 C.F.R. § 200.18;

Historically, Nevada has defined the full academic year or year in school (YIS) status as being students who satisfy the partial attendance provisions of ESSA will be included in the aggregated school level measures for the Academic Achievement Indicator. These determinations are made based on the number of enrolled days and are unique to each assessment window for those assessments included in the school rating system. Furthermore, a statistical analysis of school ratings will need to be conducted to determine at which level and under which conditions a yielded rating would be statistically unreliable. Under the SEA's previous accountability system, Nevada was able to

determine the maximum number of measures that could be excluded from a school's rating in order to be statistically durable. Given this experience, the SEA believes that Academic Achievement (Pooled Proficiency) and Growth (Math and ELA MGP, Math and ELA AGP) must be measurable in order to rate an elementary and middle school. By extension, a high school must have at least Student Achievement (Math and ELA), and Graduation (4-year ACGR) in order to be rated.

- ii. If an SEA proposes a minimum number of students that exceeds 30, provide a justification that explains how a minimum number of students provided in 4.C above promotes sound, reliable accountability determinations, including data on the number and percentage of schools in the State that would not be held accountable in the system of annual meaningful differentiation under 34 C.F.R. § 200.18 for the results of students in each subgroup in 4.B.i above using the minimum number proposed by the State compared to the data on the number and percentage of schools in the State that would not be held accountable for the results of students in each subgroup if the minimum number of students is 30. Not applicable.
- **D.** Annual Meaningful Differentiation. Describe the State's system for annual meaningful differentiation of all public schools in the State, including public charter schools, consistent with the requirements of section 1111(c)(4)(C) of the ESEA and 34 C.F.R. §§ 200.12 and 200.18.

Meaningful Differentiation is established by incorporating a multi-faceted indicator system for all three school levels that will result in the continuous improvement of all schools. This system is called the Nevada School Performance Framework (NSPF) and results in a summative school rating of 1- to 5-stars. This rating system will be applied to all public and charter schools that meet the minimum N size requirements.

The ratings of schools will be determined by adding the points earned for each indicator in the school rating system. The indicators are described in section 4.1 (a).

Student performance on the statewide ELA and mathematic assessments, ELPA, and graduation rates will be measured against the state's defined long-term goals and measures of interim progress. Schools identified for targeted supports and improvements will be identified using the reporting elements that will be associated with the respective indicators. Each of these reporting elements will be disaggregated to take into consideration the performance of each subgroup. Additionally, the school quality indicators described in section 4.1 (a) is designed to further call attention to the performance of low achieving students and subgroups. The system is designed to identify schools for both comprehensive and targeted supports.

Describe the following information with respect to the State's system of annual meaningful differentiation:

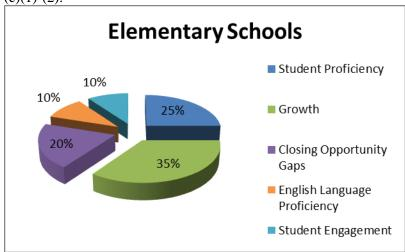
i. The distinct and discrete levels of school performance, and how they are calculated, under 34 C.F.R. § 200.18(a)(2) on each indicator in the statewide accountability system;

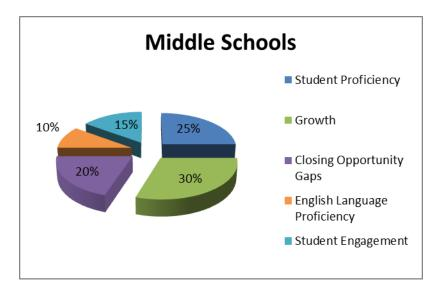
Inidicator	Elementary Schools	Middle Schools	High Schools		
Academic Achievement Indicator	ELA Proficiency (7.5%-10%) *	ELA Proficiency (10%-12.5%)*	ELA Proficiency (10%)*		
	Math Proficiency (7.5%-10%)*	Math Proficiency (10%-12.5%)*	Math Proficiency (10%)*		
	Read by Grade 3 (5%)	NA	NA		
Other Academic Indicator	ELA Growth (10%)	ELA Growth (10%)	NA		
	Math Growth (10%)	Math Growth (10%)	NA		
	ELA Growth to Target (7.5%)	ELA Growth to Target (5%)	NA		
	Math Growth to Target (7.5%)	Math Growth to Target (5%)	NA		
	ELA Opportunity Gap (10%)	ELA Opportunity Gap (10%)	NA		
	Math Opportunity Gap (10%)	Math Opportunity Gap (10%)	NA		
Graduation Indicator	NA	NA	4-year ACGR (25%%)		
	NA	NA	5-year ACGR (5%%)		
English Language Progress Indicator	WIDA Growth to Target (10%)	WIDA Growth to Target (10%)	WIDA Growth to Target (10%)		
Student Success Indicator	Chronic Absenteeism (10%)	Chronic Absenteeism (10%)	Chronic Absenteeism (5%%)		
	Science Proficiency (up to 5%)*	Science Proficiency (up to 5%)*	Science Proficiency (up to 5%)*		
		High School Readiness (3%)	CCR Post-Secondary Preparation Participation (10%)		
		Percent with Academic Learning Plans (2%)	CCR Post-Secondary Preparation Completion (10%) 9 th Grade Credit Sufficiency (5%) CCR Advanced Diploma (5%)		

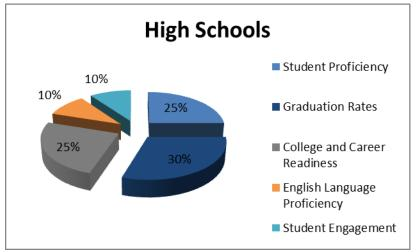
^{*}For reporting purposes, science results will be pooled with ELA and Math results for elementary and middle schools. Given that grade configurations vary in Nevada, this total contribution of science assessments can range between 0% and 5%. Some schools do not have a science assessed grade level (k-3 schools) and so 0% of their status points will consist of science results. Most schools will assess science with approximately one-third the number of students who take ELA and Math. This means that science is approximately 1/7th the total number of assessments in the pooled rate. For most schools, this means science will contribute 25 times 1/7 or about 3.5 points to the total score. Still other schools have a

higher contribution of science assessments to the pooled average, but none more than 20% of the pooled assessments. This results in a maximum of 5%.

i. The weighting of each indicator, including how certain indicators receive substantial weight individually and much greater weight in the aggregate, consistent with 34 C.F.R. § 200.18(b) and (c)(1)-(2).







These weights reflect the values expressed during multiple stakeholder engagements and place substantial weight to each of the academic achievement, progress, graduation rate, and ELPA indicators. Schools with an insufficient number of English learners needed to determine the ELPA measure will receive an adjusted rating. An adjusted rating will be determined by dividing the total number of points earned by the total number of points possible. In the instance of a missing ELPA indicator, the school will be rated as a percentage of points earned out of 90 total possible points.

In Nevada's experience, this methodology results in proportionate redistribution of points among the remaining indicators and allows for statistically comparable ratings between schools.

The weights expressed above were established directly from stakeholder input and were chosen to reflect Nevada values. They are determined to be clear and understandable. These weights are applied evenly by grade span in order to provide a fair and consistent evaluation of each school within grade spans.

ii. The summative determinations, including how they are calculated, that are provided to schools under 34 C.F.R. § 200.18(a)(4).

The NSPF index score is a single summative rating for each school that is divided into five score ranges corresponding to a star rating. Ratings or classification of schools will be established through a standard setting process that credibly reflects the state's vision for the accountability system.

An index score is the sum of the number of points earned divided by the number of points possible and multiplying by 100. Each indicator is a sum of multiple measures that is further broken down into score ranges. Each score range corresponds to a star rating which is a descriptor of how a school is performing based on the indicators in the framework.

These are the Five Score Ranges by school level:

SY1617-SY1819 Elementary School Star Ranges

Rating	Ranges
*	>0 and < 27
**	\geq 27 and $<$ 50
***	\geq 50 and < 67
***	≥ 67 and < 84
****	\geq 84 and \leq 100

Middle School Star Ranges

Rating	Ranges					
*	>0 and < 29					
**	\geq 29 and $<$ 50					
***	\geq 50 and < 70					
***	\geq 70 and < 80					
****	\geq 80 and \leq 102					

Performance Level Descriptions for each Star Level

Star Rating	Elementary and Middle Schools Policy Descriptor						
****	Recognizes a superior school that exceeds expectations for all students and subgroups on every indicator category with little or no exception. A five star school demonstrates superior academic performance and growth with no opportunity gaps. The school does not fail to meet expectations for any group on any indicator. These schools are recognized for distinguished performance.						
***	Recognizes a commendable school that has performed well for all students and subgroups. A four star school demonstrates satisfactory to strong academic performance for all students. Further, the school is successfully promoting academic progress for all student groups as reflected in closing opportunity gaps. The school does not fail to meet expectations for any group on any indicator. Schools identified for targeted support and improvement are not eligible to be classified as four star school or higher.						
**	Identifies an adequate school that has met the state's standard for performance. The all-students group has met expectations for academic achievement or growth. Subgroups meet expectations for academic achievement or growth with little exception; however, no group is far below standard. The school must submit an improvement plan that identifies supports tailored to subgroups and indicators that are below standard. Schools identified for comprehensive support and improvement are not eligible to be classified as a three star school or higher. Schools identified for targeted support and improvement are eligible to be classified as three star schools.						
**	Identifies a school that has partially met the state's standard for performance. Students and subgroups often meet expectations for academic performance or growth but may have multiple areas that require improvement. Areas requiring significant improvement are uncommon. The school must submit an improvement plan that identifies supports tailored to subgroups and indicators that are below standard. A 2 star school in consecutive years is subject to state intervention. Schools identified for targeted support and improvement or comprehensive support and improvement are eligible to be classified as two star schools.						
*	Identifies a school that has not met the state's standard for performance. Students and subgroups are inconsistent in achieving performance standards. A one-star school has multiple areas that require improvement including an urgent need to address areas that are significantly below standard. The school must submit an improvement plan that identifies supports tailored to subgroups and indicators that are below standard. The school is subject to state interventions.						

Star Rating	High School Policy Descriptor
****	Recognizes a superior school that exceeds expectations for all students and subgroups on every indicator category with little or no exception. A five star school demonstrates superior academic performance and a superior graduation rate. The school does not fail to meet expectations for any group on any indicator. These schools are recognized for distinguished performance.
***	Recognizes a commendable school that has performed well for all students and subgroups. A four star school demonstrates satisfactory to strong academic performance for all students. Further, the school's graduation rate meets expectations. The school does not fail to meet expectations for any group on any indicator. Schools identified for targeted support and improvement are not eligible to be classified as four star school or higher.
**	Identifies an adequate school that has met the state's standard for performance. The all-students group has met expectations for academic achievement. Subgroups meet expectations for academic achievement or show progress with little exception; however, no group is far below standard. The school must submit an improvement plan that identifies supports tailored to subgroups and indicators that are below standard. Schools identified for comprehensive support and improvement are not eligible to be classified as a three star school or higher. Schools identified for targeted support and improvement are eligible to be classified as three star schools.
**	Identifies a school that has partially met the state's standard for performance. Students and subgroups often meet expectations for academic performance but may have multiple areas that require improvement. Areas requiring significant improvement are uncommon. The school must submit an improvement plan that identifies supports tailored to subgroups and indicators that are below standard. A 2 star school in consecutive years is subject to state intervention. Schools identified for targeted support and improvement or comprehensive support and improvement are eligible to be classified as two star schools.
*	Identifies a school that has not met the state's standard for performance. Students and subgroups are inconsistent in achieving performance standards. A one-star school has multiple areas that require improvement including an urgent need to address areas that are significantly below standard. The school must submit an improvement plan that identifies supports tailored to subgroups and indicators that are below standard. The school is subject to state interventions.

111. How the system for meaningful differentiation and the methodology for identifying schools under 34 C.F.R. § 200.19 will ensure that schools with low performance on substantially weighted indicators are more likely to be identified for comprehensive support and improvement or targeted support and improvement, consistent with 34 C.F.R. § 200.18(c)(3) and (d)(1)(ii).

Nevada's public schools receive an index score from 1-100 and an associated 1-5 star rating under the Nevada School Performance Framework. This index score is calculated by adding the points earned in each indicator at the school, dividing by the total points possible and multiplying by 100. Nevada's engagements with various stakeholder groups (NDE's Accountability Technical Advisory Group and NDE ESSA Accountability Workgroup) resulted in the components and weights of the indicators in the rating system, general descriptions of schools at each star level, and informed the development of

the point attribution tables. Point attribution tables are used to assign points along the continuum of school performance within each indicator and measure of the rating system.

Point Attribution Tables (PATs) are used to link a school's rate in a given Measure with points earned in that Measure. As an example, a Math Proficiency rate of 38% at a high school is associated with 9 out of 10 possible points in the Math Proficiency Measure. The PATs were developed in collaboration with Nevada stakeholders.

Generally, the PATs are created as follows: maximum points in a Measure's PAT are set at the SEA 2022 Long-Term Goals or 85th percentile of statewide student performance, half points are set at the 2017 Measures of Interim Progress (MIPs) or 50th percentile of statewide student performance, and minimum points are set at the 15th percentile of statewide student performance. As such, the use of PATs in every NSPF Measure allow for meaningful differentiation of schools based on their performance in those Measures.

The number of points earned is the sum of the points earned for each school based on where their performance lands on the point attribution tables for each measure. The points assigned in the Point Attribution Tables were established using historical data, stakeholder input and guided by stakeholder developed performance level descriptors; so that each of the five star classifications would be distinct and meaningful.

In order for an elementary or middle school to be rated, it must meet the minimum n-size requirements in at least the following indicators: Academic Achievement and Growth.. In order for a high school to be rated, it must meet the minimum n-size requirements and earn points in at least the following indicators and/or measures: Student Achievement and 4-year Graduation Rate,. A school that does not meet the minimum requirements will receive a Not Rated classification until such time as a sufficient amount of student data over a number of years can be pooled to rate the school and meet the minimum n-size.

In accordance with NRS385.007, "charter school" means a public school that is formed pursuant to the provisions of chapter 388A of Nevada Revised Statutes. As such, all charter schools receive accountability ratings aligned with the system for public schools.

Seventy percent of Nevada's elementary and middle school accountability system is based on student performance or progress on both the state administered content assessments and English language proficiency. Aggregated student performance in proficiency, English language proficiency and graduation rate will be measured against the state's defined long term goals and measures of interim progress. Given this distribution, these indicators are more substantially weighted than the school quality indicator described in section 4.1a; however, the SEA has designed the school quality measure to further call attention to the performance of low achieving students and subgroups. As such, schools identified for comprehensive supports based on total index score will be influenced heavily by the performance and progress based measures. Similarly, sixty-five percent of Nevada's high school accountability system is based on student performance, graduation rate and English language proficiency.

Targeted Support schools at all levels will be identified based on subgroup performance relative to the SEA's measures of interim progress for proficiency and graduation rate. For those measures not linked to the measures of interim progress, subgroup performance will be measured against the lowest point earning category in the point attribution table for that measure. The lowest point earning categories are typically set at the 15th percentile of statewide student performance. As designed, this will be a reporting attribute of our school accountability system that will also enable the SEA to

identify schools for targeted supports and improvements.

E. Participation Rate. Describe how the State is factoring the requirement for 95 percent student participation in assessments into its system of annual meaningful differentiation of schools consistent with the requirements of 34 C.F.R. § 200.15.

The SEA is required to "annually measure the achievement of not less than 95 percent of all students, and 95 percent of all students in each subgroup of students who are enrolled in public school..." (ESSA 1177-35(E)). Specifically, the ESSA requires 95 percent participation on the state mathematics and English language arts assessments. Participation in the Science assessment is not included in this rate. Given the requirement to measure participation for all students and each of the ten subgroups over two content areas, there will be 22 distinct participation measures determined for each school.

Participation on the State assessments is important because it helps ensures equal access to educational opportunity as well as enables meaningful measurement of academic performance. To ensure that this high standard continues, Nevada has established three levels of participation rate penalties for schools that test fewer than 95% of its eligible student population: Participation Warning, Participation Penalty and Continuing Participation Penalty. Additionally, the participation rates for each of the ten subgroups for mathematics and English language proficiency will be publicly reported on the school rating report.

Schools failing to meet the subgroup participation rate of 95 percent and failing to meet the weighted average calculated participation rate of 95 percent over the most recent two or three years for the first year will be publically identified as failing this important metric. The NSPF school report will prominently display the "Participation Warning" with the school index score and Star Rating. No points are deducted for a Participation Warning.

If a school fails to meet the ESEA subgroup participation rate of 95 percent and fails to meet the weighted average calculated participation rate of 95 percent over the most recent two or three years for a second consecutive year, the Academic Achievement Indicator points will be deducted from this indicator and the NSPF school report will prominently display the "Participation Penalty" designation with the school index score and Star Rating.

If a school fails to meet the subgroup participation rate of 95 percent and fails to meet the weighted average calculated participation rate of 95 percent over the most recent two or three years for a third consecutive year, the school will be identified as and subjected to a "Continuing Participation Penalty." Schools designated as such will earn zero points for the Academic Achievement indicator.

For a school to receive a Participation Penalty there does not need to be consistency with the same subgroup missing the same content area. For example, in year one, a school may have the English Learner subgroup miss their Math participation rate, and thus will receive a Participation Warning. In year two, this same school may have a different subgroup miss the 95% participation rate for Math, but the English Leaner subgroup met the 95% participation rate. This school would still receive a Participation Penalty for missing any of the participation rates for a second consecutive year. Additionally, once a school remediates participation problems, and is not re-identified for a second year, the school is then cleared of all penalties. If identified again in a subsequent year, the school will first receive a Participation Warning, followed by a Participation Penalty, and then a Continuing Participation Penalty.

Furthermore, schools failing to meet the 95% participation rate will be required to review, approve, and monitor an improvement plan developed in partnership with stakeholders. For LEAs with a significant number of schools missing the 95% goal, NDE will work with those organizations to determine the process for improvement.

F. Data Procedures. Describe the State's uniform procedure for averaging data, including combining data across school years, combining data across grades, or both, in a school as defined in 34 C.F.R. § 200.20(a), if applicable.

Some schools in Nevada do not have a large enough student population to be reliably rated, but are otherwise traditional public schools. Where possible and when sufficient years of data are accumulated, three years of student achievement data are combined in order to use the Nevada School Performance Framework to rate this group of small schools. The method of combining data is pooled averaging, which results in a weighted average where the weight is proportional to the number of students in each of the three years of data. This method accounts for the year-to-year fluctuations in N-size for these small schools. If a school rating is derived from this averaging procedure, the process and definition of the procedure is clearly indicated on the rating report.

95% Participation: Schools who do not meet the 95% participation expectation are allowed to meet the participation expectation through a 2-and 3-year average. The same uniformed procedure is used to combine data across school years and grade spans. The current school year data is combined with the school year data immediately proceeding for a 2-year average. For a 3-year average the current school year data is combined with the immediately preceding data from the previous two years. When combining data across school years, the total number of students in each subgroup is summed in order to determine if the subgroup meets N-size requirements.

- **G.** Including All Public Schools in a State's Accountability System. If the States uses a different methodology for annual meaningful differentiation than the one described in D above for any of the following specific types of schools, describe how they are included, consistent with 34 C.F.R. § 200.18(d)(1)(iii):
 - Schools in which no grade level is assessed under the State's academic assessment system (e.g., P-2 schools), although the State is not required to administer a standardized assessment to meet this requirement;

Nevada intends to rate all public and charter schools. In the past, Nevada has identified small or other schools with an insufficient number of student records for pooled averaging. Nevada will again use this approach to increase the number of rated schools until all schools are rated. Since the fall of 2017 will be first reporting year for the accountability system and since the pooled averaging will take at least three years in order to accumulate a sufficient number of student records, the goal for the SEA is to rate all schools by the 2019 report year. In the meanwhile, the student achievement data will be made available to the local education agencies and where sufficiency of records exists for select indicators in the system, data will be reported publicly. That is, the SEA will report as much as it can as data are available until such time as pooled averaging will enable the school to be rated in a manner that is comparable to other schools in state. In this way and over time, these schools will be subject to CSI and TSI identification.

ii. Schools with variant grade configurations (e.g., P-12 schools);

Nevada has schools with variant grade configurations. The school accountability system is adjusted by scoring only the sections relevant for each school. For example, if there is a K-8 school, the NSPF categories for both elementary and middle school would be included.

i. Small schools in which the total number of students who can be included in any indicator under 34 C.F.R. § 200.14 is less than the minimum number of students established by the State under 34 C.F.R. § 200.17(a)(1), consistent with a State's uniform procedures for averaging data under 34 C.F.R. §

200.20(a), if applicable;

Some schools in Nevada do not have a large enough student population to be reliably rated, but are otherwise traditional public schools. Where possible and when sufficient years of data are accumulated, three years of student achievement data are combined in order to use the Nevada School Performance Framework to rate this group of small schools. The method of combining data is pooled averaging, which results in a weighted average where the weight is proportional to the number of students in each of the three years of data. This method accounts for the year-to-year fluctuations in n-size for these small schools. If a school rating is derived from the pooled averaging, the process and definition of the procedure is clearly indicated on the rating report. Schools with an insufficient number of students needed to determine a measure within the system may receive an adjusted rating. An adjusted rating will be determined by dividing the total number of points earned by the total number of points possible. In Nevada's experience, this methodology results in proportionate redistribution of points among the remaining indicators and allows for statistically comparable ratings between schools.

ii. Schools that are designed to serve special populations (e.g., students receiving alternative programming in alternative educational settings; students living in local institutions for neglected or delinquent children, including juvenile justice facilities; students enrolled in State public schools for the deaf or blind; and recently arrived English learners enrolled in public schools for newcomer students); and

Nevada intends to rate all public and charter schools. In the past, Nevada has identified small or other schools with an insufficient number of student records for pooled averaging. Nevada will again use this approach to increase the number of rated schools until all schools are rated. Since the fall of 2017 will be first reporting year for the accountability system and since the pooled averaging will take at least three years in order to accumulate a sufficient number of student records, the goal for the SEA is to rate all schools by the 2019 report year. In the meanwhile, the student achievement data will be made available to the local education agencies and where sufficiency of records exists for select indicators in the system, data will be reported publicly. That is, the SEA will report as much as it can as data are available until such time as pooled averaging will enable the school to be rated in a manner that is comparable to other schools in state. In this way and over time, these schools will be subject to CSI and TSI identification.

iii. Newly opened schools that do not have multiple years of data, consistent with a State's uniform procedure for averaging data under 34 C.F.R. § 200.20(a), if applicable, for at least one indicator (e.g., a newly opened high school that has not yet graduated its first cohort for students).

Schools with a sufficient number of student records within a significant number of system measures and who are not otherwise excluded from the rating (see section iv above) will be rated. Schools must be rated in order for them to be identified for comprehensive support and improvement by index score, or must have a valid graduation rate. Conversely, a school must at least have a sufficient number of student records over the requisite number of years needed to determine subgroup performance on the state ELA and mathematics assessments in order to be considered for targeted support and improvement.

Schools without a sufficient number of student records will not be rated, until such time as a sufficient amount of student data over a number of years can be pooled to rate the school and meet the minimum n-size.

All charter schools not otherwise excluded will receive accountability ratings.

4.2 Identification of Schools.

A. Comprehensive Support and Improvement Schools. Describe:

- i. The methodologies, including the timeline, by which the State identifies schools for comprehensive support and improvement under section 1111(c)(4)(D)(i) of the ESEA and 34 C.F.R. § 200.19(a) and (d), including: 1) lowest-performing schools; 2) schools with low high school graduation rates; and 3) schools with chronically low-performing subgroups.
- ii. In accordance with Nevada's consolidated state plan, low performing schools, high schools with low graduation rates, and non-improving ATSI schools are identified annually for Comprehensive Support and Improvement (CSI), and remain in the CSI designation for at least three years. CSI schools were first designated for SY17-18, based on SY16-17 performance. Schools can receive one designation at most and designations are determined in the following order: CSI, TSI, and then ATSI. Schools are eligible for CSI if they have not been previously designated for TSI or ATSI. CSI schools can receive a 2-star rating maximum in their designation year, regardless of index points earned.

Designation criteria are distinct by school level and consider overall school performance as well as graduation rates at the high school level. CSI schools will be designated annually and will remain as part of a cohort for a three year improvement process. Any school that earns a star rating is eligible for CSI designation.

Elementary and Middle School Designation Criteria

Elementary and middle schools will be designated for CSI using the following criteria:

- 1. All Title I elementary and middle schools performing at or below the respective 5th percentile elementary or middle school index score are identified for CSI.
 - a. The 5th percentile index scores are determined for each level (elementary and middle) by rank ordering Title I elementary/middle schools from lowest to highest index score and finding the index score at the 5th percentile.
- 2. Furthermore, any elementary or middle school that was designated for TSI or ATSI for three years and has not met the respective TSI or ATSI designation exit criteria is designated for CSI.

High School Designation Criteria

Designated CSI high schools will be designated using the following criteria:

- 1. All Title I high schools performing at or below the 5th percentile high school index score are identified for CSI.
 - a. The 5th percentile index score is determined by rank ordering Title I high schools from lowest to highest index score and finding the index score at the 5th percentile.
- 2. From the remaining high schools (i.e. those above the 5th percentile), high schools with a 4-year adjusted cohort graduation rate (ACGR) less than 67% are identified for CSI.
- 3. Furthermore, any high school that was designated for TSI or ATSI for three years and has not met the respective TSI or ATSI designation exit criteria is designated for CSI.
- iii. The uniform statewide exit criteria for schools identified for comprehensive support and improvement established by the State, including the number of years over which schools are expected to meet such criteria, under section 1111(d)(3)(A)(i) of the ESEA and consistent with the requirements in 34 C.F.R. § 200.21(f)(1).

Each year, CSI schools will be reviewed for performance against annual benchmarks toward the exit criteria. After implementing a three year improvement plan, CSI schools will be evaluated for exit from this designation. Exit criteria are distinct by school level. Schools failing to meet exit criteria after their first three years of designation will be evaluated annually for exit and subject to state-determined, more rigorous interventions (see below). Additionally, CSI schools must meet both the CSI and TSI exit criteria in order to exit from the CSI designation. For schools identified in CSI due to chronically low-performing subgroups (schools that were previously in ATSI status), should maintain or reach at least 3-star status and reduce the number of students in low-performing subgroups by 10% or greater.

Elementary and Middle School Exit Criteria

CSI designated elementary and middle schools will exit this designation when they achieve a rating of 3-stars and have sustained improvements in total index score. Sustained improvements in total index score will be demonstrated by an increase in total index score during the most recent three years of designation. As such, these schools must move from 1-star or 2-star status in order to exit, which corresponds with an increase in student achievement in critical academic indicators.

For schools identified in CSI due to chronically or very low-performing subgroups (schools that were previously in TSI or ATSI status), schools must meet additional criteria to exit. Prior TSI schools must meet the TSI exit criteria, while prior ATSI schools must meet the ATSI exit criteria.

High School Exit Criteria

CSI designated high schools will exit this designation when they achieve a rating of 3-stars, have a 4-year ACGR of at least 67% for two consecutive years, and show sustained improvements. Sustained improvements in total index score will be demonstrated by an increase in total index score during the most recent three years of designation. These exit criteria ensure that schools not only no longer meet the criteria for identification as a CSI school, but also have improved student outcomes.

For schools identified in CSI due to chronically or very low-performing subgroups (schools that were previously in TSI or ATSI status), schools must meet additional criteria to exit. Prior TSI schools must meet the TSI exit criteria, while prior ATSI schools must meet the ATSI exit criteria.

• Targeted Support and Improvement Schools. Describe:

i. The State's methodology for identifying any school with a "consistently underperforming" subgroup of students, including the definition and time period used by the State to determine consistent underperformance, under 34 C.F.R. § 200.19(b)(1) and (c).

Schools with chronically low-performing subgroups are identified annually for Targeted Support and Improvement (TSI), and remain in the TSI designation for at least three years. TSI schools were first designated for SY18-19, based on SY16-17 and SY17-18 performance. Schools can receive one designation at most and designations are determined in the following order: CSI, TSI, and then ATSI. Schools are eligible for TSI if they have not been previously designated for CSI. TSI schools can receive a 3-star rating maximum in their designation year, regardless of index points earned.

All measures in the NSPF for each school level will be disaggregated by race/ethnicity and special population membership. This is a total of ten subgroups of students. The n-size required for TSI consideration is 25. Designated CSI schools will be removed from TSI consideration. Subgroup student performance will be measured against the state's measures of interim progress (for measures with related long-term goals and measures of interim process) or the established point attribution tables for the NSPF (for measures without long-term goals and measures of interim progress). The point attribution tables define the points that each school earns for each measure in the NSPF. The continuum of student performance for each measure is partitioned into ranges against which a school earns points based on where along the continuum the school achieves. The sum of the

points earned across all indicators is the school's index score, and the index score is then associated with a star rating. For measures not associated with long-term goals and measures of interim progress, subgroups performing in the lowest point ranges on the point attribution tables will be identified. The point attribution tables can be found in APPENDIX I. Some Nevada schools will be unable to meet the n-size requirement in the first year of the rating system. For these schools, the SEA will pool the measures over a number of years until the minimum n-size has been met.

Measures are combined into indicators (Academic Achievement, Other Academic Achievement, English Language Proficiency, Graduation Rates, and Student Success) and subgroup performance among all the measures within all indicators over two consecutive years will be considered when making TSI determinations and identifying schools with consistently underperforming subgroups. Consistently underperforming subgroup is a subgroup that fails to meet target performance two years in a row on the same measure. If the same Subgroup fails to meet target on the same measure for two years in a row, then the Indicator gets flagged. If a school has consistently underperforming subgroups within the Academic Achievement Indicator (indicator flagged two years in a row) and in at least two other indicators, then the school will be designated a TSI school. Subgroup Identification Methodology by Indicator

Academic Achievement Indicator

Subgroup performance in ELA and mathematics in the Academic Achievement indicator will be measured against the subgroup's unique associated year's measure of interim progress. Any subgroup failing to meet their measure of interim progress or failing to reduce the number of non-proficient students within the subgroup by at least 10% will be flagged for not having met these goals.

Other Academic Achievement (Growth)

The progress measures of ELA median student growth percentile, math median student growth percentile, the percentage of ELA students meeting adequate growth targets, and the percentage of math students meeting adequate growth targets will be measured against the established point attribution table. Any subgroup achieving in the lowest point earning category on the point attribution table will be flagged.

English language Proficiency

The percentage of English Learners meeting their adequate growth percentile targets on the WIDA assessment is the ELPA measure in the NSPF. The federal law does not require this measure to be disaggregated; however, schools achieving in the lowest point earning category on the point attribution table for this indicator will be flagged for the EL subgroup only. Graduation Rates

The disaggregated 4- and 5-year adjusted cohort graduation rates for high schools will be measured against the subgroups unique associated year's measure of interim progress. Any subgroup failing to meet their measures of interim progress will be flagged.

Student Success

Mathematics and ELA AGP, Opportunity Gap, Science Proficiency, Chronic Absenteeism, NAC 389.445 (1) a-d, Credit Sufficiency, Academic Learning Plans, CCR Post-Secondary Preparation Participation and Completion, and Advanced Diploma will be measured against the point attribution tables. These goals will also be used to flag low-performing subgroups. Any subgroup achieving in the lowest point earning category on the point attribution table will be flagged.

Subgroup	Math Y-1	Math Y-	Math Y-2	Math Y-	ELA Y-1	ELA Y-	ELA Y-2	ELA Y-2 Percent	Designation
	MIP	Percent	MIP	Percent	MIP	Percent	MIP		
American Indian/ Alaska Native	20.6%	•	24.6%	•	37.3%	•	40.5%	•	NA
Asian	54.1%	•	56.4%	•	73.3%	74.0%*	74.6%	74.0% **	NA
Black/African American	15.2%	14.0% **	19.5%	15.0% **	31.1%	30.0% **	34.5%	37.0%*	TSI (Math)
Hispanic/Latino	21.6%	15.0% **	25.5%	28.0%*	39.2%	40.0%*	42.2%	43.0%*	NA
Pacific Islander	30.1%	•	33.6%	•	48.1%	•	50.7%	•	NA
Two or More Races	34.2%	36.0%*	37.5%	38.0%*	57.1%	59.0%*	59.2%	60.0%*	NA
White/Caucasian	41.4%	43.0%*	44.4%	46.0%*	62.7%	67.0%*	64.6%	68.0%*	NA
IEP	9.8%	7.0% **	14.3%	13.0% **	13.5%	12.0% **	17.8%	16.0% ***	TSI (Math)
ED/FRL	21.5%	•	25.5%	•	38.3%	•	41.4%	•	NA
EL	11.6%	13.0%*	16.0%	17.0%*	16.1%	18.0%*	20.3%	22.0%*	NA

^{*} Indicates the subgroup met targets

In the above example, Y1 = prior year (2017) student performance, and Y2 = current year (2018) student performance. In this example, this school would be designated TSI due to low academic achievement of the Black subgroup and the IEP subgroup in Mathematics. Note – this subgroup analysis will be performed for each indicator.

ii. The State's methodology, including the timeline, for identifying schools with low-performing subgroups of students under 34 C.F.R. § 200.19(b)(2) and (d) that must receive additional targeted support in accordance with section 1111(d)(2)(C) of the ESEA.

Schools with very low-performing subgroups are identified annually for Additional Targeted Support and Improvement (ATSI), and remain in the ATSI designation for at least three years. Low-performing subgroups are subgroups whose performance, on their own, would lead to identification for CSI under ESSA. ATSI schools are a subset of TSI schools, and were first designated for SY18-19, based on SY17-18 performance. Schools can receive one designation at most and designation is determined in the following order: CSI, TSI, and then ATSI. Schools are eligible for ATSI if they are

^{**} Indicates the subgroup did not meet targets

^{***}Indicates the percent of non-proficient students in the subgroup was reduced by at least 10% from the previous year

[•] Indicates insufficient "N" for reporting

designated as TSI in the current year identifications. ATSI schools can receive a 3-star rating maximum in their designation year, regardless of index points earned.

Establishing Performance Level Expectations for Subgroups for Additional TSI

The performance level expectations for designating schools for Additional TSI will be determined as follows:

- i. Title I schools are rank ordered from lowest to highest index score by each school level (elementary, middle, and high), and the school(s) at the 5th percentile index score for each level is identified.
 - 1. This methodology is the same methodology used by the SEA to designate CSI schools. Schools identified at this 5th percentile index score are representative of CSI schools, and their performance determines the performance targets that must be met to avoid an ATSI designation, as outlined in step 2.
- ii. From the school(s) identified in step 1, the "all students" group performance on each NSPF measure is identified and used as the target that a school's subgroups must meet to avoid an ATSI designation.
 - 1. If there are several schools identified in step 2 that are tied at the identified 5th percentile index score, the SEA chooses the highest performance amongst these schools as the each measure's target. The highest performance was chosen over the lowest performance because it sets a higher bar.
- iii. Using the previously established set of TSI schools, each TSI school's subgroups are evaluated against each measure's performance targets established in step 2.
- iv. If the performance of any one subgroup on any one measure is at or below the performance target, then the school is identified for ATSI.

This methodology ensures that any school in which the performance of any subgroup of students, on its own, would lead to identification for comprehensive support and improvement(CSI) and would be identified for additional targeted support and improvement (TSI).

iii. The uniform exit criteria, established by the SEA, for schools participating under Title I, Part A with low-performing subgroups of students, including the number of years over which schools are expected to meet such criteria, consistent with the requirements in 34 C.F.R. § 200.22(f).

After completing a three year improvement plan, TSI schools may exit this designation if they do not meet the TSI designation criteria—subgroups not meeting targets in the Academic Achievement Indicator and two or more remaining Indicators—during each of the two years prior to the exit evaluation. After completing a three year improvement plan, ATSI schools may exit this designation if they do not meet the aforementioned TSI designation criteria (since they are a subset of TSI schools) or the ATSI designation criteria—one or more subgroups not meeting performance levels representative of CSI schools on one or more Measures—during each of the two years prior to the exit evaluation. TSI/ATSI schools that do not meet the exit criteria after implementing a three year improvement plan will be identified as a CSI school.

The TSI exit criteria ensure improvement in student outcomes because a school's subgroups' performance must improve enough to avoid meeting the TSI designation criteria (i.e. all of a school's subgroups are at or above performance targets two years in a row). The ATSI exit criteria ensure improvement in student outcomes because a school's subgroups' performance must improve enough to avoid meeting ATSI designation criteria (i.e. all of a school's subgroups are at or above all performance targets representative of the lowest-performing schools).

4.3 State Support and Improvement for Low-performing Schools.

A. School Improvement Resources. Describe how the SEA will meet its responsibilities, consistent with 34 C.F.R. § 200.24(d) under section 1003 of the ESEA, including the process to award school improvement funds to LEAs and monitoring and evaluating the use of funds by LEAs.

The SEA will prioritize LEAs with the highest percentage of CSI and TSI schools, as well as those CSI schools that have large equity gaps between subgroups (i.e., CSI schools that would have been designated TSI schools if they had already not been designated as CSI).

The SEA will distribute Title I 1003(a) funds competitively across the state and will only fund evidence-based interventions, strategies, and activities that meet ESSA Evidence Levels 1, 2, or 3. The Department redesigned the competitive grant applications to be a competitive multi-grant application, which includes Title I 1003(a) and other federal and state competitive grants. The intention is to ensure that federal and state dollars have maximum impact on positive student outcomes and that funds are used efficiently and effectively. To accomplish this, through the competitive grant application process, the SEA may do the following:

- Prioritize evidence-based interventions that meet the highest ESSA Evidence Levels.
- Fund three priority areas of the SEA: 1) strengthening school leadership development; 2) using data to drive instructional decision-making; and 3) turning around the lowest-performing schools.
- Prioritize and fund rigorous research and evaluation meeting national standards to drive the state's learning agenda and continuous improvement, as well as to build a local evidence base in Nevada.
- Prioritize funding districts and schools that have demonstrated a commitment to rapid school improvement (e.g., signing a performance compact to establish improvement targets, developing networks of schools focused on evidence-based interventions and collaborative learning, or creating conditions for operational flexibility to implement the evidence-based interventions).

The LEA is required to choose the CSI and TSI schools with the greatest needs. The SEA will then accept or deny funding for these schools in the competitive multi-grant application process. Additionally, schools that choose a multi-year, evidence-based school improvement strategy may be prioritized for continued funding until the strategy is complete, subject to availability of federal funds.

The 1003(a) plans will be reviewed and evaluated annually by cross-functional NDE teams to ensure funds are being effectively implemented to meet the needs of all learners. The SEA will also provide technical assistance, support, and guidance to LEAs regarding evidence-based interventions, evaluation, and the continuous improvement cycle. Additionally, the SEA will expand an evidence-based interventions list to support LEAs in identifying and selecting evidence-based interventions that meet their unique needs. Monitoring will be on-going as needed.

The SEA will conduct monitoring of each LEA (including charter school sponsors) receiving 1003(a) funds annually, at a minimum. This monitoring will be a combination of desktop and onsite to ensure LEAs are 1) effectively implementing 1003(a) interventions and strategies as outlined in their plans and 2) are seeing progress in student outcomes. As appropriate, the SEA will work collaboratively with LEAs to ensure it modifies practices and/or polices to removes barriers and provide operational flexibility that enables full and effective implementation of 1003(a) plans. Additionally, the SEA will require that each LEA receiving funds provides a 1003(a) progress monitoring report that identifies goals and progress toward those goals. Lastly, the SEA will prioritize funding for LEAs to conduct rigorous, high-quality evaluations of their 1003(a) programs and will conduct state-wide evaluations of 1003(a) programs in future years to determine the most effective interventions to school transformation.

Charter schools that have been identified as CSI and TSI will also be eligible to access 1003(a) resources in

accordance with the prioritized categories above. The SEA is one layer removed from the oversight of the plan's implementation, due to its oversight role with the charter school sponsor. Therefore, the SEA provides direct accountability to charter school sponsors, and charter school sponsors provide direct oversight and accountability to the schools in their portfolio, in accordance with both Nevada law and individual charter contracts, including student performance targets. In the instance that a charter school does not improve, the sponsor may take action to close or restart the school. The SEA reserves the right to intervene if the charter school sponsor does not meet its obligation. Charter schools receiving 1003(a) funds will be monitored using the same processes and protocols as traditional public schools.

The SEA will also redesign state tools to align with the focus on evidence-based interventions, continuous improvement, and rigorous evaluation to ensure that federal and state funds are spent effectively and efficiently in service of improving student outcomes. These tools include a comprehensive needs assessment, school performance plans, district performance plans, grants management, and consolidated monitoring.

In addition, many of our CSI and TSI schools are eligible for state interventions:

- The Nevada Achievement School District may select up to six schools per year for transformation and pair these schools up with high-quality school operators.
- School principals have the opportunity to volunteer their schools to be designated as an Autonomy School and receive additional flexibilities
- Schools may be offered performance compacts with the SEA. The compacts will define improvement targets and establish expectations for implementing school improvement strategies.
- **B.** Technical Assistance Regarding Evidence-Based Interventions. Describe the technical assistance the SEA will provide to each LEA in the State serving a significant number or percentage of schools identified for comprehensive or targeted support and improvement, including how it will provide technical assistance to LEAs to ensure the effective implementation of evidence-based interventions, consistent with 34 C.F.R. § 200.23(b), and, if applicable, the list of State-approved, evidence-based interventions for use in schools implementing comprehensive or targeted support and improvement plans consistent with § 200.23(c)(2)-(3).
 - 1) NDE will define evidence-based practice (including early learning opportunities) and create a list of state-vetted, evidence-based interventions which may include service providers, programs, materials, curriculum, and other resources. This list will include evidence-based interventions focused on the state priorities of school leadership development, data-informed decision making and supporting our underperforming schools, as well as other topics such social emotional learning, STEAM, literacy, parent/family engagement, etc. This list will be available as a resource for LEAs and schools to refer to when selecting evidence-based interventions that meet their unique context. NDE will assist LEAs, as appropriate, in identifying the appropriate evidence-based intervention(s) to meet their school site needs.
 - 2) NDE will coordinate professional development activities, such as state-wide convenings, to disseminate information and build local capacity around evidence-based practices, progress monitoring, and evaluation. In addition, the SEA will provide regular technical assistance to LEAs in the form of online webinars and on-site visits, as necessary.
 - 3) NDE will work with national partners and our key stakeholders such as district leaders, who will help us further define what rigorous evaluation looks like for our state. We will develop a statewide research agenda focused on the continuous improvement cycle that will guide the LEAs', schools' and SEA's evidence-based work moving forward.
 - 4) NDE will provide differentiated support to LEAs, depending on the level of performance and the diagnosis of services needed. The state approach to differentiated school improvement consists of four tiers:
 - Self Support and Replication (highest achieving schools);
 - Coordinated Support;
 - Priority Support; and
 - Accelerated Support (highest need schools)

The Self Support tier comprises of schools that are sustainably 4- and 5-star schools. These schools are recognized and considered for replication for their demonstration of promising practices. They will be models and mentors to the low-performing schools.

The Coordinated Support tier is comprised of schools that have sustained 3- and 4-star ratings, yet are not defined as Self Support schools.

The Priority Support tier comprises schools that are non-sustained 3-star schools and will also include Targeted Support and Intervention Schools. These schools have the option to voluntarily agree to a Performance Compact.

The Accelerated tier comprises schools that may have been designated as State Autonomy Schools (aligned with SB 92), those schools that have entered Performance Compacts, those schools that are receiving a whole school local intervention such as Reinvent Schools, Empowerment or engagement with non-profit partners, and schools in the Nevada Achievement School District.

This multi-tiered approach to differentiated school improvement identifies the roles and responsibilities for NDE and districts for each tier, in addition to school community actions, in order to facilitate system level alignment and coherence on accountability and supports.

C. More Rigorous Interventions. Describe the more rigorous interventions required for schools identified for comprehensive support and improvement that fail to meet the State's exit criteria within a State-determined number of years consistent with section 1111(d)(3)(A)(i) of the ESEA and 34 C.F.R. § 200.21(f)(3)(iii).

When a school is designated for "more rigorous intervention," the SEA will provide intensive support to the LEA and school site to conduct their school level Needs Assessment and develop their School Performance Plan. The Department may work with the LEA to select an evidence-based support provider to review the school, conduct the needs assessment, and develop the school site plan. The Department can approve or amend the plan and the school and the LEA may be directed on the use of funds and other necessary policy decisions to implement the plan. School improvement options may include but are not limited to:

- 1. Partnership with evidence based non-profit provider
- 2. Required evidence-based professional development and curriculum
- 3. Transition to only evidence based interventions with implementation support from evidence based providers that meet ESSA Evidence Levels 1, 2, and 3
- 4. Use Empowerment or Autonomy state designation to create operational flexibility at the school level to implement evidence-based interventions.
- 5. The conversion to an A+ school where an individual school is still part of the LEA, but it receives and controls 100% of the funding and has the ability to waive district policies that inhibit their ability to execute their transformation plan;
- 6. Redesign (led by an evidence based support provider)
- 7. Restart/Reconstitution (led by a high quality principal)
- 8. Charter conversion through the Achievement School District (as described below)
- 9. Closure
- 10. Other more rigorous improvement strategies

NDE and the LEA will work with the school community and evidence-based partners to implement an improvement strategy that is best suited to create the improvement aligned to student needs. Through the development of the plan, the team may request a waiver of local policy or state regulation necessary to

implement the school improvement plan. All schools that go through "more rigorous" process will sign a new performance compact aligned to improving the school to a three star level in three years.

A subset of CSI schools is eligible for entry to the Achievement School District (ASD) immediately upon meeting the statutory eligibility criteria. The ASD remains an option for schools entering the "more rigorous intervention" designation. The NV ASD may accept up to six schools per year for transformation and pair those schools with high quality school operators or transformation teams. The NV ASD will seek to match operators or transformation teams with school profiles that match their experience and host community meetings to learn about families' and communities' vision for the school. The NV ASD has its own Executive Director to lead the intensive, collaborative effort of transforming schools to achieve successful outcomes for students. Schools not selected for the ASD, will have the opportunity to be designated as Autonomy Schools per Nevada's NRS 388G.400. This intervention grants the SEA the authority to review a Principal and provides that Principal with greater autonomy to execute a school improvement plan and remains an option for schools entering the "more rigorous intervention" designation.

Schools that were eligible for entry into the Achievement School District but were not selected will be offered a Performance Compact with the Department that establishes year-over-year achievement targets for three years.

For LEAs with significant numbers of schools designated as Chronically Underperforming, the SEA will help support the LEA in selecting an evidence-based support provider to conduct an in-depth needs assessment of the LEA to include, but not limited to, monitoring and support for CSI schools and implementation of the school and district performance plans. In addition, the SEA may require districts to conduct an equity landscape to inform the needs assessment and LEA evidence-based strategies. The Department will share these findings with the LEAs, CSI schools, families, and communities to help determine additional needs and gaps in implementation of interventions and strategies. This will also help to identify whether these schools and local education agencies are implementing evidence-based interventions and strategies with fidelity, the effectiveness and urgency of interventions, and any inequities in resource allocation. The Department may then collaborate with LEAs to outline specific actions and practices for the LEA to execute to reduce the percentage of CSI schools identified. It will also provide increased support, technical assistance, and monitoring to those CSI schools and local education agencies. These interventions may include directed use of resources and funds for evidence-based interventions and high-quality curriculum, required or assigned targeted evidence-based professional learning, increased evidence-based coaching and on-site monitoring, and required participation in collaborative networks and problem solving sessions, among other interventions. The Department may also establish an alternate governing board comprised of state and local leaders to oversee transformation plans at three or more CSI schools within the same district.

Through the competitive grant application process, NDE may also incentivize these LEAs and schools to ensure they have operational flexibility necessary to successfully implement the improvement plan. This may include incentives for the following school improvement and transformation actions:

- Restarting the school in partnership with a proven school management organization or evidencebased partner
- Converting the school to a charter school
- Redesigning the school, including replacing members of the school leadership team, implementing a new instructional model, or other activities aligned to serving the students' needs
- Replicating an existing successful school model at the CSI or TSI school, including a charter school

- Closing the school and consolidating the students into a higher performing or new school, whether charter or district-managed
- Creating a new school, whether charter or district-managed, that provides guaranteed access to those students zoned to the CSI or TSI school with new and better educational options

These more rigorous interventions will directly align with and be integrated into the Department's redesigned school and district performance plans, comprehensive needs assessments, and consolidated monitoring tools and processes.

D. Periodic Resource Review. Describe how the SEA will periodically review, identify, and, to the extent practicable, address any identified inequities in resources to ensure sufficient support for school improvement in each LEA in the State serving a significant number or percentage of schools identified for comprehensive or targeted support and improvement consistent with the requirements in section 1111(d)(3)(A)(ii) of the ESEA and 34 C.F.R. § 200.23(a).

Equity is an overarching theme throughout all of the SEA and LEA work with underperforming schools. Beginning with the LEA needs assessment, equity of resources will be determined to ensure all students have the resources needed to reach their full potential. The SEA annually collects data around effective and ineffective, new and veteran teachers who are teaching at each of the Comprehensive and Targeted Support and Intervention Schools. The comprehensive consolidated planning tool that is being developed will track schools funding allocations of both federal and state monies. During the annual SEA consultation during the LEA planning sessions, any inequities will be discussed and strategies to remove these inequities will be implemented.

Section 5: Supporting Excellent Educators

5.1 Educator Development, Retention, and Advancement.

Instructions: Consistent with sections 2101 and 2102 of the ESEA, if an SEA intends to use funds under one or more of the included programs for any of the following purposes, provide a description with the necessary information.

included programs for certifying and licensing teachers and principals or other school leaders? ⊠ Yes. If yes, provide a description of the systems for certification and licensure below.
\square No.
The NDE certifies and licenses educators who are U. S. citizens or lawful permanent residents and meet all requirements for academic preparation, student teaching, and competency testing for the specific area of
licensure for which they are applying. Prior to issuance of licensure, passing a criminal background check is

A. Certification and Licensure Systems. Does the SEA intend to use Title II, Part A funds or funds from other

Nevada issues the following **educator licenses**:

outlined in statue. (NRS 391.011)

- Standard licenses for educators who are qualified and who do not have a Master's degree. It is valid for five years.

required of all applicants. The public body responsible for adopting regulatory requirements for licensure is the Commission on Professional Standards, which is comprised of nine appointed members whose roles are

- Professional licenses are issued to educators who have master's or more advanced degrees, have three years' teaching experience, and have met all other requirements. Professional licenses are valid for 6-10 years, depending on education.
- Non-renewable/provisional licenses are issued to educators who have certain deficiencies in coursework,

testing, or student teaching but are otherwise qualified. The deficiencies must be satisfied before the expiration of the license (within 1-3 years) prior to applying for a Professional or Standard license.

- Conditional licenses are issued to those who have met the initial licensure requirements of a state-approved alternative route to licensure (ARL) program, as well as preliminary qualifications. Those who are issued this license must meet all remaining ARL program requirements within 2-3 years prior to applying for a standard or professional license.
- Retiree licenses are available for ten years to educators who have retired with at least 15 years of service in Nevada public or private schools.

Nevada issues licenses in early childhood, elementary, middle, and high school, and several areas of special education. Additionally, those who meet prior employment and/or certification requirements in an area outside of education may apply for one of several Business and Industry licenses. To receive a school (or program) administrator endorsement, an applicant must hold a master's degree, with at least 24 credit hours in school administration, have a valid renewable teaching license, and have taught for at least 3 years.

As a result of the past few Legislative sessions, Nevada licensure requirements have been modified to ensure that educators have the necessary knowledge and skills to work with 21st century students and families. This includes, but is not limited to the following:

- Based on recommendations from the English Mastery Council created by the 2013 Legislature, the Commission recently transitioned from offering an additional endorsement in TESL to ELAD (English Language Acquisition and Development) to better prepare educators working with second language learners. Those who hold a standard license and have not yet added this additional endorsement are required to take one 3-credit ELAD course prior to each licensure renewaluntil they have completed all 12 credits required for the endorsement
- Following the 2013 session legislative requirements, Nevada now requires that all licensees meet a family engagement coursework requirement. All state-approved traditional and alternative route programs are required to have this as part of their programs. Licensees who move to Nevada from another state have three years to meet this requirement.
- Assembly Bill 234 passed during the 2015 Legislative session requires that all new license holders have three years to complete a course in multicultural education prior to application for renewal
- Assembly Bill 196, passed during the 2017 Session, requires that the Commission establish by regulation requirements for a teacher, administrator or other educational personnel to obtain a licensure endorsement in Cultural Competency.
- Assembly Bill 77, passed during the 2017 Session, directs NDE and the Commission to adopt regulations that make the following changes to licensure requirements and opportunities for NV educators:
- additional secondary content-area endorsements may be added to any existing base license upon passage of the corresponding Praxis II Content Area Exam in lieu of completing the number of credits required for a major (36 credits) or minor (24 credits)
- Existing K-8 license will phase out and transition to separate K-5 and 6-8 licenses in accordance with recommendations made by Nevada's Teaching and Leading ESSA Work Group. This will ensure that Nevada has an ESSA required full-state-certification definition which reflects that those teaching in middle grades are able to demonstrate content knowledge for the areas in which they teach.
- Parallel to an ongoing statewide focus on social and emotional well-being and bullying prevention as a result of several bills passed during the 2015 and 2017 legislative sessions, the Office of Educator Licensure is collaborating with the NDE Office of Safe and Respectful Learning to develop recommendations to present to the Commission for a newly-created educator endorsement in Social, Emotional, and Academic Development (SEAD).

To ensure that the existing requirements for licensure are in alignment with 21st century college and career coursework that is offered in schools and districts, NDE intends to use Title II, Part A funds to update the existing Correlation Directory that outlines areas of licensure for statewide teaching assignments. Modernization of this 2011 resource, which was previously used to identify Highly-Qualified Teacher status designations, will ensure that "full state certification" in each area is reflective of the content and pedagogical

requirements necessary to demonstrate competency. Additionally, Title IIA funds may be used to assist teachers in becoming fully state certified in content areas.

Another area of focus related to licensure is the renewal requirements and processes that need to be updated and modernized to truly reflect meaningful professional growth and/or effectiveness. NDE will be utilizing Title II-A funds to engage in a rigorous stakeholder review of existing requirements and to develop recommendations for possible regulation adoption by the Commission.

В.	Educator Preparation Program Strategies . Does the SEA intend to use Title II, Part A funds or funds
	from other included programs to support the State's strategies to improve educator preparation programs
	consistent with section 2101(d)(2)(M) of the ESEA, particularly for educators of low-income and minority
	students?
	⊠ Yes. If yes, provide a description of the strategies to improve educator preparation programs below.

NDE will use the 4% of Title II, Part A funds allowable for statewide activities to improve the preparation, recruitment, evaluation, development, and retention of effective educators. Funds will be prioritized to focus on strategies in the following areas:

- Educator Preparation Program Approval/Accountability Systems;
- Licensure Requirements Modernization/Reform;
- Recruitment for Hard to Staff/Shortage Areas;
- Teacher Induction/Mentoring/Coaching;
- Teacher Leadership; and

 \square No.

- Implementation of the Statewide NEPF System.

Title IIA funds are used to support a system for Educator Preparation Programs (EPPs) to be reviewed, approved, and evaluated based in part on the performance of program completers, alignment with the expectations expressed in the Nevada Educator Performance Framework (NEPF), and Nevada's Academic content Standards, ensuring all pre-service candidates are prepared to meet the needs of Nevada's 21st century classrooms. Nevada has both traditional and alternative routes to licensure (ARL) educator preparation programs. The passage of Assembly Bill 77 by the Legislature in 2017 transferred the responsibility for review and approval of all in-state educator preparation programs from the State Board to the Commission. Prior to passage of this bill, with the Commission approving ARL programs and the State Board approving traditional programs, there was often misalignment and conflicting requirements/standards.) Pursuant to Nevada Revised Statutes, the Board will maintain an annual review of the effectiveness of all EPPs. As a result of this statutory change, NDE will continue to useTitle II-A funds to support stakeholder workgroups that will make recommendations to the Commission for aligning existing regulations which outline existing EPP process.

Upon adoption of these regulations, Title IIA funds will be used to develop and implement a coherent and rigorous review, approval, evaluation, and accountability system for in-state Educator Preparation Programs. This will ensure alignment with the statewide educator evaluation system and Nevada Academic Content Standards (NVACS), and will also reflect inclusion of the new licensure requirements indicated above to improve the skills of teachers and school leaders in identifying and providing high-quality instruction and supports to students and families with specific learning needs, particularly those with disabilities, English learners, students who are gifted and talented, and students with low literacy levels.

C. Educator Growth and Development Systems. Does the SEA intend to use Title II, Part A funds or funds from other included programs to support the State's systems of professional growth and improvement for educators that addresses: 1) induction; 2) development, consistent with the definition of professional development in section 8002(42) of the ESEA; 3) compensation; and 4) advancement for teachers, principals, and other school leaders. This may also include how the SEA will work with LEAs in the State to develop or

implement systems of professional growth and improvement, consistent with section 2102(b)(2)(B) of the ESEA; or State or local educator evaluation and support systems consistent with section 2101(c)(4)(B)(ii) of the ESEA?

✓ Yes. If yes, provide a description of the educator growth and development systems below.

Title II, Part A funds are used for advancement for teachers, principals, and other school leaders. Title II, Part A funds are used for State or local educator evaluation and support systems consistent with section 2101(c)(4)(B)(ii) of the ESEA. The goals of the Statewide educator performance systems, known as the Nevada Educator Performance Framework (NEPF) are to foster student learning and growth, improve educators' instructional practice, inform human capital decisions based on a professional growth system, and engage stakeholders in the continuous improvement and monitoring of a professional growth system. There are currently ten NEPF frameworks that includes frameworks for school administrators, teachers, other licensed educational personnel, and principal supervisors. For school administrators, and teachers the NEPF is comprised of three domains: Instructional Practice for Teachers/Instructional Leadership Practice for School Administrators, Professional Responsibilities, and Student Performance. The Instructional Practice for Teachers domain includes standards for measuring teacher and student behavior during instruction in the classroom that is aligned with rigorous content area standards, and the Instructional Leadership Practice for Administrators domain measures an administrator's behavior as an instructional leader, while also monitoring teacher performance. The Professional Responsibilities domain includes Standards for what occurs outside of instruction to influence and prepare for student learning at each student's highest ability level in the classroom (Teachers) and Standards that support improvements in teachers' practice as well as providing the structural supports to ensure teacher success (Administrators).

The NEPF is comprised of three weighted domains:: (Appendix G)

- Instructional/Instructional Leadership Practice
- Professional Responsibilities
- Student Performance as measured by "Student Learning Goals" performance measures described in Appendix A of the NEPF Tools and Protocols.

Based on scores received on various indicators within each standard, educators receive one of four ratings: highly effective, effective, developing, or ineffective. In November 2016, the NDE was granted regulatory approval to request educator evaluation data from districts in aggregate by school, and is currently working with districts to collect and report data annually. Title II, Part A funds may be used to continue to make improvements in the statewide NEPF evaluation system to ensure reliability, validity, fairness, consistency, and objectivity. In addition, Title II, Part A funds may be used in ongoing school leadership improvement efforts to address effective NEPF implementation, including inter-rater reliability and accurate scoring.

Data collected from 2016-2017 NEPF implementation included student performance measures (20% total, comprised of 10% Student Learning Goals and 10% Statewide Assessments Schoolwide Aggregate Score) in addition to Instructional Practice and Professional Responsibilities as rated by the evaluator. There were no significant changes in the overall distribution of effectiveness ratings, which mirrored that of the prior year. (Appendix G)

The State Board and many other education stakeholders have expressed concern regarding the concentration of NEPF ratings in the Effective and Highly Effective categories. Therefore, in accordance with passage of AB320 during the 2017 session, they have adopted regulatory guidelines for district boards of trustees to review and monitor NEPF implementation on an annual basis.

NDE also intends to use a portion of the additional 3% set-aside allowable for professional development for principals/other school leaders for work related to Social Emotional and Academic Development (SEAD), NEPF implementation and continuous improvement. Planning is underway to build capacity of school leaders through a statewide NEPF professional development implementation network that will improve inter-rater reliability and accurately reflect a meaningful distribution of effectiveness ratings.

5.2 Support for Educators.

Instructions: Consistent with sections 2101 and 2102 of the ESEA, provide a description with the necessary information.

- **A.** Resources to Support State-level Strategies. Describe how the SEA will use Title II, Part A funds and funds from other included programs, consistent with allowable uses of funds provided under those programs, to support State-level strategies designed to:
 - i. Increase student achievement consistent with the challenging State academic standards;
 - ii. Improve the quality and effectiveness of teachers, principals, and other school leaders;
 - iii. Increase the number of teachers, principals, and other school leaders who are effective in improving student academic achievement in schools; and
- **B.** Provide low-income and minority students greater access to effective teachers, principals, and other school leaders consistent with the educator equity provisions in 34 C.F.R. § 299.18(c).
- C. Skills to Address Specific Learning Needs. Describe how the SEA will improve the skills of teachers, principals, or other school leaders in identifying students with specific learning needs and providing instruction based on the needs of such students, consistent with section 2101(d)(2)(J) of the ESEA.

A.-C.

NDE may use Title II, Part A funds to increase the quality and quantity of teachers, principals, and other school leaders who (1) increase student achievement consistent with challenging State academic standards; (2) identify and provide high-quality instruction to students with specific learning needs (with disabilities, English learners, gifted and talented, and students with low literacy levels); and (3) ensure that these students are not taught at higher rates by inexperienced, not-fully-certified, or ineffective teachers at greater rates than their peers.

- Revise the Nevada Educator Equity Plan to identify and address equity gaps and monitor districtlevel equity plans,
- Develop and implement a coherent and rigorous review, approval, evaluation, and accountability system for in-state Educator Preparation Programs (traditional and alternative) that is aligned with NEPF and NVACS,
- Modernize the educator licensure application, management, and reporting system; and ensure that licensure requirements support reciprocity, reflect meaningful readiness measures, meet 21st century educator workforce needs, and promote professional growth in NEPF identified areas,
- Build capacity of school leaders through a statewide NEPF implementation monitoring system that improves inter-rater reliability and accurately reflects a meaningful distribution of effectiveness ratings, and
- Recognize and support effective educators and enhance statewide teacher leadership opportunities.

0

NDE State-level strategies are intentionally designed and implemented to ultimately increase student achievement consistent with Nevada State Standards. Strategies are in varying stages of development, and represent a sampling of NDE's commitment to increase the number of educators; to support and improve the effectiveness of teachers, principals and other school leaders; and to address disproportionality. Consistent with Nevada's three levers, prioritization of funds will focus on supporting school leaders,

transformation/turnaround of lowest performing schools, and data-informed instructional decision making. NDE may strategically "braid" allowable federal grant funds with State funds.

• Increasing the number of educators: Educator Preparation

Title II, Part A funds and supports, in part, the work of the Licensure office to collaborate with institutions of higher education in leveraging NDE/LEA/IHE partnerships to improve teacher preparation, ongoing development, and to increase the number of educators.

• Improving systems for high-quality professional learning:

Title II-A funds may be used in collaborative cross-office efforts to provide opportunities through differentiated technical assistance for educators, from foundational orientations to comprehensive understanding of the alignment of academic standards, data driven decisions, effective instruction, and assessment and evaluation. State level strategies are designed to improve policies and practices that address the quality and effectiveness of whole child instructional approaches by school leaders.

NEPF Standards and corresponding Indicators reflect and measure the extent to which educators are proficient (Levels 1-4) in each area. Title II, Part A funds may be used to support ongoing NEPF professional development, training, and calibration for all educators to ensure effective instruction and instructional leadership.

The Nevada Standards of Professional Development rollout with the development of a uniform, state prescribed Professional Development reporting template. In effort to ensure that educators have access to high-quality, job-embedded, ongoing professional development opportunities, Standards for Professional Learning based on recommendations made in the final report prepared by the SB474 2015 Advisory Task Force on Professional Development, have been adopted by the 2017 Legislature, Pending sufficient Title II, Part A funds, a consistent rollout of the Nevada Standards for Professional Development and the development of a State prescribed PD reporting template will be supported. This work will allow NDE to be in a position to more efficiently track the use of State and Federal dollars used in Professional Development, and to better align funds to areas of need.

Providing clear support across the continuous improvement process by embedding deep knowledge and broad familiarity with research and evidence based resources. NDE ensures the focus of all professional development meets prioritized needs, is part of sustained, job-embedded plan for professional learning, and is part of a plan for delivering content so learning is extended. The goal is to initialize and expand the reach of programs across the state broadly benefitting educators and students.

• Improve effectiveness of educators:

Social Emotional and Academic Development Online Module development—Pending sufficient Title II, Part A funds, NDE cross-office collaboration supports an expanded reach of professional learning resources across Nevada through the development and implementation of a free, open-access, online professional development program that increases the effectiveness of educational leaders through professional learning, focused on the understanding and implementation of explicit integration of social, emotional, and academic (SEAD) competencies in instructional practice.

Nevada English Language Development Framework and Instructional Guidance Documents— The purpose of the Nevada English Language Development Framework along with the supporting ELD instructional guidance documents is to provide better clarity in the implementation and integration of the adopted WIDA English Language Development Standards with content standards and instruction. The Nevada English Language Development Framework also will deepen the understanding of educators in the application of the Nevada Educator Performance Framework (NEPF) Standards of best practices for English learners and other diverse student populations.

Promoting Teacher Leadership

Pending sufficient Title II, Part A funds will be used to help institutionalize new approaches to the way Nevada embraces and elevates Teacher Leadership.

NDE supports the work of the Nevada Equitable Services Ombudsman. NDE cross-office collaboration supports non-profit Private School—Public School partnerships to ensure that all students receive the most relevant instructional strategies and pedagogy from effective educators across all schools.

The State level strategies described above are aligned to NDE State Board and Fastest Improving State in the Nation goals, which are strategically aimed at positively impacting and improving student achievement [refer to Section 1: Academic Achievement].

5.3 Educator Equity.

A. Definitions. Provide the SEA's different definitions, using distinct criteria, for the following key terms:

Key Term	Statewide Definition (or Statewide Guidelines)
Ineffective teacher*	An ineffective teacher is defined as one who receives either a "developing" or "ineffective" rating on the Nevada Educator Performance Framework during the prior academic year. (Note the change in language due to passage of AB320 by 2017 Legislature.)
Out-of-field teacher*+	An out of field teacher is defined as one who holds licensure in an area other than the grade level or subject area of the current teaching assignment. This may include, but is not limited to, one who is issued a conditional or provisional license or one who is teaching Special Education via the Nevada Alternative Route to Certification (ARC)/Option Program.
Inexperienced teacher*+	An inexperienced teacher is defined as one who has less than three full years of licensed, contracted teaching experience.
Low-income student	Low-income is defined as student who is eligible for the free or reduced-price lunch program.
Minority student	A minority student is defined as one who is identified as a member of a minority race or ethnicity, e.g., African American, Hispanic, Asian, American Indian, Pacific Islander.
Vacancy	Nevada does not currently have a policy, regulatory, or statutory definition of teacher "vacancy" definition. However, for reporting purposes, in accordance with ESSA Teaching and Leading Work Group recommendations, districts and schools have been given guidance from the Department to define a position as "vacant" when it is staffed with someone who is not a fully licensed and contracted teacher. Because these individuals meet the definition of Out-of-Field, these positions will be included in the reporting for this category. NDE's Offices of Assessment, Data, and Accountability Management and Educator Development and Support are working with the Commission on Professional Standards to adopt this statewide definition.

Key Term	Statewide Definition (or Statewide Guidelines)
Provisional Licensee	One who is issued a license, but is missing one or more requirements identified in NAC regulations and has one year to meet the requirement. (i.e. basic skills, subject area content knowledge, or pedagogy competency exams; up to 6 remaining credit hours)
Conditional License	One who has passed the required content test and is issued either an Alternative Route to Licensure (ARL) and has up to three years to meet additional requirements to apply for non- conditional licensure.
ARC/Option Program Teacher	One who currently holds a license in Early Childhood, Elementary, Secondary, or Special Education, but whose current assignment is in a special education setting for which they do not hold the appropriate license/endorsement.

^{*}Definitions of these terms must provide useful information about educator equity.

- **B.** Rates and Differences in Rates. In Appendix B, calculate and provide the statewide rates at which low-income and minority students enrolled in schools receiving funds under Title I, Part A are taught by ineffective, out-of-field, and inexperienced teachers compared to non-low-income and non-minority students enrolled in schools not receiving funds under Title I, Part A using the definitions provided in section 5.3.A.
- **C. Public Reporting.** Provide the Web address or URL of, or a direct link to, where the SEA will publish and annually update, consistent with 34 C.F.R. § 299.18(c)(4):
 - i. The rates and differences in rates calculated in 5.3.B;
 - ii. The percentage of teachers categorized in each LEA at each effectiveness level established as part of the definition of "ineffective teacher," consistent with applicable State privacy policies;
 - iii. The percentage of teachers categorized as out-of-field teachers consistent with 34 C.F.R. § 200.37; and
 - iv. The percentage of teachers categorized as inexperienced teachers consistent with 34 C.F.R. § 200.37.

The web addresses for the SEA equity plans are on the NDE site and the Nevada Report Card site. Please note the data set for this particular reporting item runs a full academic year behind the reporting year and the 2017-18 data for inexperienced teachers is the most recent data set available. With regard to the reporting of progress with respect to low-income and minority children who are not served disproportionately by ineffective, out-of-field, and inexperienced teachers, the Department conducts reporting for each school and district around the indicators as defined in ESSA and also Nevada Revised Statutes. In addition, the Department's equity plan will also include this data as well as be published on the state report card.

D. Likely Causes of Most Significant Differences. If there is one or more difference in rates in 5.3.B, describe the likely causes (*e.g.*, teacher shortages, working conditions, school leadership, compensation, or other causes), which may vary across districts or schools, of the most significant statewide differences in rates in 5.3.B. The description must include whether those differences in rates reflect gaps between districts, within districts, and within schools.

Based upon the NDE's root cause analysis conducted in 2015 in collaboration with various stakeholder groups, it was determined that the following were the most likely reasons for Nevada's equity gaps:

- Inadequate Teacher Preparation for 21st Century Classrooms,
- District Recruitment/Hiring/Retention Practices,
- Insufficient Quantity of Teachers Prepared via In-State Providers,
- Inadequate Resources for Mentoring/Coaching/Induction, and

⁺Definitions of these terms must be consistent with the definitions that a State uses under 34 C.F.R. § 200.37.

- Skills Gaps Due to Unaligned Initiatives and Infrastructure.

Although gaps between districts and within districts exist (data not analyzed for within-school gaps), the extent to which each of these occurs may vary. Each district in which a data analysis of in-district gaps existed was required to submit a separate plan. These plans required stakeholder engagement to further identify specific root causes and district-specific strategies for equity gap reduction. All LEAs that receive Title I funds are required to develop an annual Equity Plan that identifies and addresses disparities in any of the areas for which data is collected and monitored.

- **E. Identification of Strategies.** If there is one or more difference in rates in 5.3.B, provide the SEA's strategies, including timelines and Federal or non-Federal funding sources, that are:
 - i. Designed to address the likely causes of the most significant differences identified in 5.3.D and
 - ii. Prioritized to address the most significant differences in the rates provided in 5.3.B, including by prioritizing strategies to support any schools identified for comprehensive or targeted support and improvement under 34 C.F.R. § 200.19 that are contributing to those differences in rates.

Likely Causes of Most Significant Differences in Rates	Strategies (Including Timeline and Funding Sources)
Inadequate Teacher Preparation for 21st Century Classrooms	 National Governor's Association Project; Preparation Project and Title II-A statewide activities for development of a rigorous EPP review, approval, evaluation, and accountability system Great Teaching and Leading Fund to address the quantity and quality of new educators prepared by in-state EPPs Requirement for approved in-state EPPs to fully integrate English Language Acquisition and Development (ELAD) endorsement coursework requirements (12 credits) into all initial licensure degree programs Assembly Bill 77 (2017) transferred the responsibility for review and approval of all in-state educator preparation programs (previous to passage of this bill, the Commission only approved ARL programs, and the State Board approved traditional programs, which often created misalignment and conflicting requirements/standards) Senate Bill 548 (2017) Nevada Institute on Training and Educator Preparation
District Recruitment/Hiring/Retention Practices	 Teach NV Scholarships (NV general funds via 2015 SB511) New Teacher Incentives (NV general funds via 2015 SB511) T.E.A.C.H. Early Childhood© Nevada Zoom School Initiatives (as described in sections above)

Likely Causes of Most Significant Differences	Strategies
in Rates	(Including Timeline and Funding Sources)
	 Victory Schools Initiatives (as described in sections above) Implementation of NRS 391A.450 Enhanced Performance Pay and Compensation Plans National Board Certification partnership and supports Teacher Recognition and Leadership via CCSSO's Teacher of the Year Program, Milken Educator Awards, and other statewide leadership initiatives
Insufficient Quantity of Teachers Prepared via In-State Providers	 Teach NV Scholarships New Teacher Incentives (NV general funds via 2015 SB511); Great Teaching & Leading Fund
Inadequate Resources for Mentoring/Coaching/Induction	 Great Teaching & Leading Fund; NEPF Professional Development Nevada Institute on Training and Educator Preparation
Skills Gaps Due to Unaligned Initiatives and Infrastructure	 NEPF Professional Development Assembly Bill 77(2017) Adoption of Statewide Professional Development/Learning Standards

- **F.** Timelines and Interim Targets. If there is one or more difference in rates in 5.3.B, describe the SEA's timelines and interim targets for eliminating all differences in rates.
 - **2018-2019:** In collaboration with the Department's Assessment, Data, and Accountability Management Office, NDE continues to monitoring the required metrics: *Ineffective, out-of-field, inexperienced* with student demographics: *minority, students with disabilities, English learners, FRL-poverty* NDE is also monitoring: data for teacher vacancies.
 - **2019-2020:** NDE will initiate the process of revising the NDE Equity plan. The revised NDE Equity Plan will establish the expectation for annual data reporting and require that an Equitable Distribution of Teachers and Resources Plan [**EDTR Plan**] be revised/updated and submitted annually with SMART goals: specific, measurable, attainable, responsibility, timeline for all strategies, interventions, and programs. NDE will continue to monitor *Ineffective*, *out-of-field*, *inexperienced*, *and vacancy data*.

NDE will develop guidance, templates, and tools in an effort to increase consistency of metrics, data collection, data reporting, and monitoring.

Data will continue to be included in the Nevada Report Card.

G. **Consultation**. How will the SEA use ongoing consultation for all required stakeholders consistent with ESEA section 210l (d)(3) which includes teachers, principals, other school leaders, paraprofessionals (including organizations representing such individuals), specialized instructional support personnel, charter school leaders (in a State that has charter schools), parents, community partners, and other organizations or partners with relevant and demonstrated expertise in programs and activities designed to meet the purpose of Title II.

NDE is working to formalize continuous improvement procedures with an emphasis on Equitable Distribution of Teachers and Resources, and seeking input from existing advisory groups, such as the Commission on Professional Standards, the Title I Committee of Practitioners, the Teachers and Leaders Council, Regional Professional Development Program, the Parent Involvement and Family Engagement Advisory Council, and the Special Education Advisory Council, and ESSA Educator Equity/Teachers and Leaders groups.

Section 6: Supporting All Students

6.1 Well-Rounded and Supportive Education for Students.

Instructions: When addressing the State's strategies below, each SEA must describe how it will use Title IV, Part A funds and funds from other included programs, consistent with allowable uses of fund provided under those programs, to support State-level strategies and LEA use of funds. The strategies and uses of funds must be designed to ensure that all children have a significant opportunity to meet challenging State academic standards and career and technical standards, as applicable, and attain, at a minimum, a regular high school diploma.

The descriptions that an SEA provides must include how, when developing its State strategies, the SEA considered the academic and non-academic needs of the following specific subgroups of students:

- Low-income students:
- Lowest-achieving students;
- English learners;
- Children with disabilities;
- Children and youth in foster care;
- Migratory children, including preschool migratory children and migratory children who have dropped out of school;
- *Homeless children and youths;*
- Neglected, delinquent, and at-risk students identified under Title I, Part D of the ESEA, including students in juvenile justice facilities;
- *Immigrant children and youth;*
- Students in LEAs eligible for grants under the Rural and Low-Income School program under section 5221 of the ESEA; and
- American Indian and Alaska Native students.
- **A.** The State's strategies and how it will support LEAs to support the continuum of a student's education from preschool through grade 12, including transitions from early childhood education to elementary school, elementary school to middle school, middle school to high school, and high school to post-secondary education and careers, in order to support appropriate promotion practices and decrease the risk of students dropping out; and

The Nevada Department of Education, in collaboration with Governor Brian Sandoval and the state legislature, has led a dramatic increase in the focus and investment in public education. An additional \$340M was allocated in the 2015 legislative session. Program expansions and new program launches are planned in the 2017 legislative session. These programs and strategies, led by the state and administered by LEAs, affect students from cradle to career and are focused on driving equitable outcomes for all students in alignment with the goal of preparing students for success in the 21st Century economy. The strategy may be best understood through descriptions of the relevant programs.

EARLY CHILDHOOD TO ELEMENTARY SCHOOL

B-3 Plan

As part of the Preschool Development Grant goal of building state infrastructure, NDE is working to cultivate practices and policies to develop a comprehensive birth to 3rd grade (B-3) system. This project uses data to support the implementation of developmentally appropriate, research-based, rigorous practices for all teachers and administrators across the B-3 continuum, and aims to connect policy with practice. In partnership with many of Nevada's experts and stakeholders, this team will facilitate deep and lasting cultural shifts in B-3 schools, communities, and programs that are essential to meaningful changes in practice.

Scale: FY17: Implementing pilot sites in three communities to build school-community partnerships which are a core value of the B-3 continuum and aims to bridge the two different systems 0-5 and K-3rd grade.

Early Childhood Leadership Series

The Leadership Series provides professional development designed specifically for the leaders of early childhood centers and schools across Nevada. The purpose of the series is to build the capacity of leaders in developing their teachers' instructional practice and to dramatically increase learning outcomes for our youngest learners. The series is offered in six sessions over a period of six months. Part 1 of the series is focused on language and literacy with plans to develop additional content in math, science, and social-emotional development.

Scale: FY17: Two cohorts of 35 total participants have completed part 1 of the leadership academy. A third cohort of 27 participants is currently taking place with an expected completion date of June 2017.

Full-Day Kindergarten (FDK)

Economically disadvantaged, historically underserved students, and English learners who attend full-day kindergarten have significantly higher long-term math and reading scores in 3rd and 5th grades compared to half-day kindergarten students

Scale: Statewide FDK access at all schools without tuition

Preschool Development Grant

The purpose of the Preschool Development Grant (PDG) is to support states to build, develop, and expand voluntary high-quality preschool programs for children from low- and moderate-income families. In January 2015 Nevada was awarded the four year grant. The \$66.5 million budget includes \$43.7 million in Federal funds and \$22.7 million in State matching funds. Funds are being used to: 1) Expand existing State Pre-K seats from half day to full day seats, 2) Develop new full day seats in school districts as well as community child care programs 3) Build state infrastructure to implement high quality classrooms to ensure kindergarten readiness and support the goal of all children are proficient in reading by the end of 3rd grade Scale: NDE is working with seven sub-grantees in five high-need communities to expand the number of children participating in high-quality Pre-K programs. Year 1 (2015/16) of the grant 782 four year olds were enrolled in 27 sites. Year 2 (2016/17) of the grant 1,665 four year olds are currently enrolled in 57 sites

ORIS

Studies have shown that high-quality early education can result in children building a solid foundation for achieving desired academic, health, and social outcomes. Children who attend high-quality education programs are more likely to do well in school, find good jobs, and succeed in their careers than those who don't. To improve the quality of its early childhood education programs, Nevada has instituted the Silver State Stars Quality Rating Improvement System (QRIS). The QRIS is a method to assess, improve and communicate the level of quality in early childhood programs. Programs that participate are assessed by trained and experienced assessors. After a program has been assessed, they work with a coach to draft and implement a plan to help them improve their quality. Programs may work with their coach for up to 18 months prior to receiving their star rating. The Silver State Stars QRIS assigns a rating, from 1 to 5 stars to each program which can help families find high quality early education programs that fit their needs and the needs of their child. Nevada has sought to not only expand the availability of early childhood education but ensure its quality as well.

Scale: There are currently 206 programs participating in the QRIS with an additional 93 centers participating

in coaching, but not rated and 61 centers on the waiting list.

ELEMENTARY SCHOOL TO MIDDLE SCHOOL

Read by Grade 3 (RBG3)

This program is designed to dramatically improve student achievement by ensuring that all students will be able to read proficiently by the end of the 3rd grade. This program requires all school districts and charter schools to develop locally-based literacy plans, aimed at improving the literacy of all K-3 students. Within thirty days of enrollment, all K-3 students are screened using state board-approved assessments. Parents of students identified as struggling readers will receive written notification of the deficiency. Teachers, in collaboration with the learning strategist, are responsible for designing a plan of intervention and progress monitoring tailored to the individual student. The classroom teacher, learning strategist, principal, and parents must approve this plan. It also requires every elementary site to have a Reading Learning Strategist to oversee professional learning.

Scale: 307 school sites currently being served through RBG3 grants and all elementary schools are required to follow the law.

MIDDLE SCHOOL TO HIGH SCHOOL

Climate Survey

NDE is collaborating with AIR to design & administer a statewide School Climate / Social and Emotional Learning Survey that serves as the needs assessment for the social worker in school block grants. Scale: The survey is web-based for all students in grades 5-12 statewide.

Nevada Ready 21

Nevada Ready 21 engages select middle school students in a personalized, learner-centered education. The program's teachers provide students with a 21st Century education that builds a vibrant, diverse economy by infusing technology into students' daily experience. Nevada Ready 21 is a multi-year plan with middle schools as the initial focus and high schools in following years.

Scale: 23 middle schools awarded grants including over 19,000 student devices and 1,000 teacher devices

HIGH SCHOOL TO POST-SECONDARY

Career & Technical Education

Students who concentrate in CTE perform higher than state assessment averages, graduate at higher rates, drop out of school less, and transition to postsecondary education and training with a focus on the future. Nevada is expanding its career & technical education programs identified by workforce councils through both increased formula funding and competitive grants, open to districts and charter schools.

Scale: $9{,}000$ students enrollment increase in CTE programs between 2013-2014 school year and 2015-2016 school year

College & Career Readiness

NDE is supporting college & career readiness through a competitive grant process focused on science, technology, engineering, and math (STEM) for middle and high school students, an increase in AP enrollment and support for AP success, and an increase and expansion of dual enrollment for students enrolled simultaneously in high school and college courses.

Scale: FY 2015 17,243 students enrolled in AP courses FY 2016 18,094 students enrolled in AP courses (4% increase)

Jobs for America's Graduates

The Jobs for Nevada's Graduates is a program that raises graduation rates, prepares participants with work readiness skills, and helps them enroll in post-secondary education or the military.

Scale: Currently serves over 2,500 students across the state in 53 programs in 43 high schools.

SYSTEM-WIDE APPROACH

Great Teaching & Leading Fund

Through a competitive grant process, GTL funds are awarded to districts, charter schools, institutions of higher education, non-profit organizations, and RPDPs to prepare/recruit teachers, focus on leadership, and provide professional development for science standards implementation.

Scale: FY 2016 \$4.2 million to 13 entities to support leaders, teachers, and pre-service teacher candidates

New Teacher Incentives

Funded at \$10 million annually, districts may provide salary incentives up to \$5,000 per teacher to recruit and/or retain first and second year teachers at Title I and 1- and 2-star schools.

Scale: FY16 1,753 teachers received funding, FY17 3,003 expected.

Safe & Respectful Learning Environment Initiative

The Office for a Safe and Respectful Learning Environment was created within NDE in 2015 with a goal to empower schools to grow safe and respectful school climates, provide multiple tiers of support, social emotional learning, and coping skills for students and families—acknowledging that not all students come to school ready to learn.

Scale: 10 counties have published their district-wide bullying prevention policies and programs. 212 positions through the Nevada School Social Work Grant have been awarded to 143 schools. 40 positions through Project Aware, Safe Schools Healthy Students, and School Climate Transformation grants.

Social Workers

NDE is supporting school districts and charter schools with funds to contract with social workers or other mental health workers to support social emotional learning, a caring school climate, and intervention and treatment services to students and families who are struggling with food and shelter insecurity, behavioral health concerns, or overcoming trauma.

Scale: 194.5 social worker and other mental health professional positions filled serving 149 school sites statewide.

Teach Nevada Scholarships

Up to \$2.5 million per year is distributed to state-approved traditional and alternative route teacher preparation providers to award scholarships to preservice candidates wanting to enter the profession. Candidates may receive 75% of up to \$24,000 for tuition assistance, with the remaining 25% given upon completion of 5 successful years of teaching, three of which must be at identified high-need Nevada public schools.

Scale: FY 2016 - 142 candidates awarded funding; 110 completed program and hired for the current school year. FY 2017 - 112 awarded and are pending completion/ hire; 2nd round of applications in Feb. 2017

T.E.A.C.H. Early Childhood® Nevada Scholarships

T.E.A.C.H. Early Childhood® is a nationally licensed scholarship and compensation program operating in 23 states and the District of Columbia. The mission of T.E.A.C.H. Early Childhood® Nevada is to provide professional development opportunities to early care providers and teachers through scholarships designed to increase education, compensation, retention, and professional recognition. T.E.A.C.H. is designed to provide a variety of scholarship and compensation models to meet the needs of program participants. The purpose of the program is to build the workforce of highly qualified early childhood teachers, to provide advanced educational opportunities, encourage attainment of educational goals, increase individual compensation, and reduce turnover.

Scale: FY17: 60 recipients working towards an Associate's degree 25 teachers on the waiting list 25 recipients working towards a Bachelor's degree 16 teachers on the waiting list.

Victory Schools

SB 432 invested \$50M over the biennium to Victory Schools identified as the lowest performing schools (receiving a one or two-star rating) in the highest poverty zip codes in Nevada. The focus is to provide programs and services supporting the improvement of student achievement through the implementation of specific strategies as outlined in the bill. The allowable uses of Victory funds include: pre-Kindergarten programs free of charge, full-day kindergarten classes, summer academy or other instruction for pupils free of charge at times during the year when school is not in session, additional instruction or other learning opportunities free of charge at times of day when school is not in session, professional development for teachers and other educational personnel, employment of paraprofessionals, other educational personnel and other persons who provide any of the programs or services, provision of Reading Skills Centers, provide evidence-based social, psychological or health care services to pupils and their families, including, without limitation, wrap-around services, provide programs and services designed to engage parents and families, provide programs to improve school climate and culture, and provide evidence-based programs and services specifically designed to meet the needs of pupils who attend the school.

Scale: 35 Victory schools across the highest poverty areas of Nevada

Special Education Weighted Funding

Pupils with disabilities are now funded in accordance with a funding multiplier calculated by the Department. The Department calculates the multiplier by dividing the total enrollment of students with disabilities by the money appropriated for such pupils and that enrollment must not exceed 13% of total student enrollment for a school district or charter school.

Scale: 2016-2017 54,114 special education students enrolled in public schools Average per pupil is \$3,034 (ranging from \$2,968 - \$9,090), which can be expressed as multiplier of 0.53 of the basic state guarantee

Well-Rounded Education

Nevada values equitable access to a well-rounded education including rigorous academic and other programs and options, such as CTE programs, health and wellness programs, advanced and accelerated learning options such as AP and gifted education programs, IB, and dual credit, music and arts programs, culturally-relevant experiences, athletics and physical education programs, and educational technology options. A dashboard will be created to determine the extent to which LEAs are providing students with a well-rounded education. The dashboard will serve as a springboard to attending to the needs of all of Nevada's students where deficiencies may be evident.

Zoom Schools

Senate Bill 405 and 515 invested \$100M over the biennium to expand Zoom Schools. The Zoom Schools Program supports schools with the highest percentage of ELs and lowest academic performance. Services such as providing pre-Kindergarten programs free of charge, full-day kindergarten, summer academies, professional development, recruitment and retention incentives, extended school day and reading skills centers are all a part of the Zoom Schools Program.

Scale: 2014-2015 16 Clark County School District Zoom schools 8 Washoe County School District Zoom schools. 2015-2016 38 CCSD Zoom schools & 23 Zoom schools in WCSD. In districts other than CCSD and WCSD that receive Zoom grants, 6,089 English Learner students are being served.

USE OF FUNDS

The Department may use funds from Title IV, Part A and other programs for state-level activities to support, in whole or in part, identified state priorities that align with several programs described above, subject to availability of funding and as permitted by the requirements of ESEA section 4103(c)(2)(A). These priorities include:

• Identifying approved evidence-based strategies, activities, and interventions for programs that directly align to local needs and context;

- Supporting schools and districts to implement these evidence-based strategies, activities, and
 interventions with fidelity and use data informed decision-making to drive rapid and significant
 school improvement;
- Expanding access to advanced coursework and career and technical education (CTE) courses, particularly for local educational agencies with the greatest need and with consideration for underrepresented subgroups. Access will also include building a strong pipeline for college and career readiness starting in elementary and middle school;
- Using technology to improve academic achievement, digital literacy, and access to advanced and CTE courses; and
- Building a comprehensive, integrated, and differentiated plan for improving school conditions, climate, and culture.

The state will use the five percent of Title IV, Part A set-aside funds for administrative costs and developing the resources, tools, professional learning, and outcome evaluations in the following areas (though not limited to):

- Strengthening capacity and coordinating collaboration within districts and across the state with programs funded by Title IV, Part A; and
- Monitoring progress and adjusting strategies and implementation across local education agencies receiving Title IV, Part A funds.
- **B.** The State's strategies and how it will support LEAs to provide equitable access to a well-rounded education and rigorous coursework in subjects in which female students, minority students, English learners, children with disabilities, or low-income students are underrepresented. Such subjects could include English, reading/language arts, writing, science, technology, engineering, mathematics, foreign languages, civics and government, economics, arts, history, geography, computer science, music, career and technical education, health, or physical education.

Nevada will strive to provide equitable access to a well-rounded education to all students including rigorous academic and other programs and options, such as CTE programs, health and wellness programs, advanced and accelerated learning options such as AP and gifted education programs, IB, and dual credit, music and arts programs to include culturally-relevant experiences, athletics and physical education programs, and educational technology options. A dashboard will be created to determine the extent to which LEAs are meeting this recommendation. The dashboard will serve as a springboard to attending to the needs of all of Nevada's students where deficiencies may be evident. Strategically using permissible federal and state funding mechanisms, the NDE will prioritize and incentivize expanding access to advanced coursework (i.e., Advanced Placement, International Baccalaureate, and dual credit) and Career and Technical Education (CTE) courses across the state. In particular, the strategies will target rural districts that typically struggle to provide a wide variety of advanced course offerings and CTE courses to students, as well as urban schools with low participation rates of underrepresented subgroups. Currently, seven districts offer AP courses to less than 20 students district-wide, and four districts have no approved AP courses this year. These strategies will help to widely spread and deeply embed into the state's educational systems the strong instructional practices and high levels of critical thinking associated with advanced courses and innovative CTE courses. Furthermore, it will ensure that all students in Nevada, regardless of where they live, have access to rigorous advanced coursework that prepares them for success in college and career.

Moreover, the Department of Education, in collaboration with the Governor and the state legislature, has dramatically increased the focus on and investment in public education. Recently created programs and strategies, led by the state and administered by LEAs, allow for meaningful and impactful learning opportunities for underrepresented student populations, in addition to providing students with a more well-rounded education. For example, students may have access to rigorous academic courses through the College and Career Readiness grant. English Language Learners may have access to small-group instruction in literacy through the Zoom grant. LEAs and schools may cultivate safe and respectful school climates, provide

multiple tiers of support, and offer social emotional learning opportunities and coping skills to students and families through the Safe and Respectful Schools Initiative.

If an SEA intends to use Title IV, Part A funds or funds from other included programs for the activities that follow, the description must address how the State strategies below support the State-level strategies in 6.1.A and B.

C.	Does the SEA intend to use funds from Title IV, Part A or other included programs to support strategies to
	support LEAs to improve school conditions for student learning, including activities that create safe, healthy,
	and affirming school environments inclusive of all students to reduce:

	T 11	C 1 11 '	11
1.	Incidents	of bullying	and harassment;
		01 00111	***************************************

- ii. The overuse of discipline practices that remove students from the classroom; and

iii.	The use of aversive behavioral interventions that compromise student health and safety
\boxtimes Yes.	If yes, provide a description below.
\square No.	

The State will support LEAs receiving assistance under Title I, Part A to improve school conditions for student learning including through reducing: (i) incidences of bullying and harassment; (ii) the overuse of discipline practices that remove students from the classroom; and (iii) the use of aversive behavioral interventions that compromise student health and safety through several strategies. Currently, 17 out of 18 districts receive Title I, Part A funds. This allows an eligible LEA to develop an aligned plan using Title IV, Part A funds. The funds will assist districts to braid other State and Federal funding into a comprehensive, integrated and differentiated plan for improving school conditions. Nevada has implemented many local programs that can be incorporated with Title IV, Part A funds to deepen the impact of the interventions.

- Climate Survey NDE is collaborating with AIR to design and administer a statewide School Climate / Social and Emotional Learning Survey that serves as the needs assessment for the social worker in school block grants. Scale: The survey is web-based for all students in grades 5-12 statewide.
- Safe & Respectful Learning Environment Initiative The Office for a Safe and Respectful Learning Environment was created within NDE in 2015 with a goal to empower schools to grow safe and respectful school climates, provide multiple tiers of support, expand social emotional learning, and provide coping skills for students and families—acknowledging that not all students come to school ready to learn. Scale: 10 counties have published their district-wide bullying prevention policies and programs. Currently, 212 positions through the Nevada School Social Work Grant have been awarded to 143 schools, Also, 40 positions have been created through Project Aware, Safe Schools Healthy Students, and School Climate Transformation grants.
- Social Workers in Schools Initiative NDE is supporting school districts and charter schools with funds to contract with social workers or other mental health workers to support social emotional learning, a caring school climate, and intervention and treatment services to students and families who are struggling with food and shelter insecurity, behavioral health concerns, or overcoming trauma. Scale: 194.5 social workers and other mental health professional positions filled serving 149 school sites statewide.

D.	Does the SEA intend to use funds from Title IV, Part A or other included programs to support strategies to
	support LEAs to effectively use technology to improve the academic achievement and digital literacy of all
	students?
	\square No.

In addition to other funding mechanisms, the SEA intends to use these funds to support strategies for the purposes of expanding access to rigorous academic courses and curricula for rural and underserved students, with a focus on Advanced Placement courses, International Baccalaureate, dual enrollment, and Career and Technical Education. This strategy requires the SEA to support LEAs so they may effectively use technology to improve access and student achievement, as well as cultivating strong digital literacy skills among students and educators.

Some of the prioritized activities are:

- Technology expansion for access to advanced coursework and CTE courses
- Evidence-based profgessional development to support high-quality, rigorous instruction in STEM,
 CTE and advanced coursework
- School- and district-wide eveidence-based approaches to inform instruction, support collaboration and personalize student learning.

Ε.	Does the SEA intend to use funds from Title IV, Part A or other included programs to support strategies to
	support LEAs to engage parents, families, and communities?
	\square No.

6.2 Program-Specific Requirements.

A. Title I, Part A: Improving Basic Programs Operated by State and Local Educational Agencies
Describe the process and criteria that the SEA will use to waive the 40 percent schoolwide poverty threshold
under section 1114(a)(1)(B) of the ESEA that an LEA submits on behalf of a school, including how the SEA
will ensure that the schoolwide program will best serve the needs of the lowest-achieving students in the
school.

Under section 1114(a)(1)(B) of the ESEA as amended by ESSA, Nevada's Title I poverty threshold flexibility waiver allows for schools with less than 40% of students in poverty to operate Title I schoolwide programs, if all required components are in place.

Charter school LEAs/traditional LEAs considering applying for this waiver must factor into its planning the work that may have already begun with school improvement planning. The following criteria must be met by each school on behalf of which an LEA that applies for a waiver application in order for it to be approved by the NDE:

- Serves less than 40% of enrolled students in poverty or serves an eligible school attendance area in which less than 40% of the students are from low-income families; AND
- Identified as underperforming or downward trending by the Nevada Department of Education or identified by the LEA to be in need of intervention and support; AND
- Agrees to implement evidence-based interventions aligned with school, district, and state achievement targets, goals and priorities (beginning in the 2018-2019 school year)

The process NDE will use to collect and review these waivers is as follows. The LEA:

- Submits its waiver request directly to NDE in a timely manner;
- Provides agreement assurance to adhere to the schoolwide program requirements as outlined in 1114 and submits and implements the schoolwide requirements below:
 - o A comprehensive needs assessment that is based on academic achievement information about all students in the school.
 - 1. The comprehensive needs assessment helps the school faculty and families understand the

subjects and skills for which teaching and learning need to be improved and identifies specific academic needs of students and groups of students who are not yet achieving the State's academic standards;

- The comprehensive needs assessment must be developed with the participation of individuals who will carry out the schoolwide program plan and must document how it conducted the needs assessment, the results it obtained, and the conclusions it drew from those results and assess the needs of the school and students it serves; Assures that it has a comprehensive school performance plan that:
 - O Describes how the school will improve academic achievement throughout the school but particularly for those students furthest away from demonstrating proficiency, so that all students demonstrate at least proficiency on the State's academic standards, and;
 - o Includes current and anticipated student outcomes and annual evaluation on the implementation of and the results achieved by the schoolwide program, using data from the State's annual assessments and other indicators of academic achievement, determine whether the program has been effective and revise the plan as necessary based on student needs; and
- Includes a detailed budget summary that coordinates and integrates all available federal, state, and local funds.

The SEA will review the waiver request to determine whether a schoolwide program will best serve the needs of the students in the school in improving academic achievement (and other factors) and either approve or disapprove the waiver for that current school year. The SEA will require that, as part of its annual desktop monitoring submission, each LEA approved for a waiver submit an annual progress update explaining the student outcomes and/or other relevant outcomes (e.g. measureable outcomes on professional development support for teachers, etc.) that come about as a result of implementing the schoolwide program.

B. Title I, Part C: Education of Migratory Children.

i. Describe how the SEA and its local operating agencies, which may include LEAs, will establish and implement a system for the proper identification and recruitment of eligible migratory children on a statewide basis, including the identification and recruitment of preschool migratory children and migratory children who have dropped out of school, and how the SEA will verify and document the number of eligible migratory children aged 3 through 21 residing in the State on an annual basis.

The SEA trains recruiters of the district migrant programs to use the national Certificate of Eligibility (COE) template when recruiting migratory children. The training topics include identification and recruitment of eligibility migratory children (including preschool migratory children and migratory youth who have dropped out of school). The recruiters will receive the notification of potential migratory children based on the school enrollment form regarding the parents' occupation. Then, the recruiters will conduct a home visit to interview the family to verify the eligibility of the migratory children. The recruiter will complete, verify, and submit the COE to the district migrant coordinator. The district migrant coordinator approves and submits the COE to the state migrant data system. Finally, the state migrant coordinator and/or state migrant data coordinator will verify and approve each COE within the state migrant data system called "MAPS."

To verify and document the number of eligible migratory children aged 3 through 21, Nevada's Migrant database is used to verify that only those children who are ages 3-21. For example, for the performance period for SY2015-16, this includes those who were born after September 1, 1995 and before September 1, 2013. The same system verifies that children who have turned three years of age have resided in Nevada for at least one day to be included in the system.

The eligibility of migratory children also includes:

- Only children who were within 36 months of a qualified arrival date (QAD). This means that the State Migrant Program personnel (including recruiters, district program directors/coordinators, state

data coordinator, and the state director) ensure that the eligibility of each child is valid and has an active status until September 1, 2015 (for SY2015-16).

- Only children who were resident in the State for at least 1 day during the performance period (September 1 through August 31) were eligible. The recruiters conduct a home visit to interview the family to verify that children who have recently turned three years of age have resided in Nevada at least one day during the performance period between September 1 and August 31. This information is then entered into the Nevada Migrant database. The State Migrant Data Coordinator generates a report from this database for the two year olds to recheck when they turn three and whether or not they have resided at least one day in Nevada. She then informs the district Migrant Program to include these children as eligible migrant students in the system.
- ii. Describe how the SEA and its local operating agencies, which may include LEAs, will identify the unique educational needs of migratory children, including preschool migratory children and migratory children who have dropped out of school, and other needs that must be met in order for migratory children to participate effectively in school.

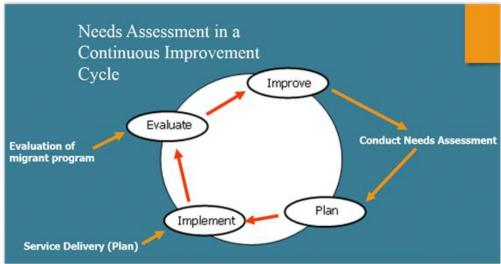
To identify the unique educational needs of migratory children, the Nevada Comprehensive Needs Assessment (CNA) committee consisting of all migrant funded district coordinators has been formed to work together on this import foundation task and other issues related to migrant programs. The CNA committee meets semi-annually to discuss migrant issues. To pinpoint the unique educational needs of migratory children has been one of the crucial topics on the meeting agenda. The meeting migrant program discussion and migrant students' needs assessment process were facilitated by the State Educational Research & Training Corporation (ERTC), an external migrant program contractor. In addition to the input from the CNA committee, five different evaluation surveys are used to assess the needs of migratory children: 1) Language Arts Needs Assessments rated by teachers; 2) Mathematics evaluation rated by teachers; 3) Nevada Migrant Program Needs Assessment responded by administrators and teachers; 4) Nevada Migrant Program Needs Assessments responded Parent Survey (available in both English and Spanish versions) responded by migrant parents, 5) Nevada Migrant Program: Pre-school Needs Assessment responded by administrators. The specific questions to identify the needs of pre-school migratory children are included in the pre-school needs assessment survey. The specific questions to identify the needs of migratory children who have dropped out of school were discussed by the CNA committee. For the future CNA meetings, Nevada will develop a set of survey questions to assess the needs of migratory children who have dropped out of school in a similar fashion to the pre-school migratory children. The input and feedback data collected from four different groups (district/program administrators, teachers who have migrant students, migrant parents, and migrant students) were used to analyze to identify the unique educational needs of migratory children, including preschool migratory children and migratory children who have dropped out of school.

Describe how the SEA and its local operating agencies, which may include LEAs, will ensure that the unique educational needs of migratory children, including preschool migratory children and migratory children who have dropped out of school, and other needs that must be met in order for migratory children to participate effectively in school, are addressed through the full range of services that are available for migratory children from appropriate local, State, and Federal educational programs.

To ensure that the unique educational needs of migratory children, including preschool migratory children and migratory children who have dropped out of school, and other needs that must be met in order for migratory children to participate effectively in school, the state completes a CNA in migrant education and uses the results of needs assessment to guide service delivery plan in the state. According to the results of the CNA, the CNA committee identifies and finalizes major concerns of the unique educational needs of migratory children, including preschoolers and dropped-out students. The current identified concerns include the needs being proficient in reading, writing, Math,

and English. These concerns are identified and addressed in the State Migrant Service Delivery Plan for program implementation (see 6.2 B.vi below). The state plan for service delivery describes the strategies the state will pursue on a statewide basis to help migrant children achieve a set of performance targets/objectives and measurable program outcomes based on student needs data. This service delivery plan is considered the basic for the use of all MEP funds for local programs.

This is continuous improvement model that incorporates an assessment of students, establishing performance targets and measurable program outcomes to meet needs, targeting services based on those needs and to meet the performance targets and measurable program outcomes, and then evaluating the impact of services to measure the impact.



As members of the overall student population, migrant students are affected by a number of local, state, and federal programs (e.g., Title III-EL, Title I, state PreK Zoom program, etc.). Therefore, local program must ensure that migrant students receive full access to all available program services they are eligible for. However, to ensure that these identified needs must be met, the state plan for service delivery will have a joint planning, integrate of services available under Title I, part C with services provided by other programs, and evaluate the full range of services provided by those services to achieve a set of performance targets and measurable program outcomes based on student needs data. Roughly at least 50% of migrant students are EL students; migrant services will work with Title III programs at the state and local levels to ensure the second language instruction is implemented effectively.

On August 15, 2017, the state will hold the first statewide professional development workshop for migrant program personnel addressing how they can support EL students and work with content teachers more effectively. The agenda workshop will also address working with migratory children who have dropped out of school. In Nevada, being a migrant PreK student is a privilege to be admitted to a PreK program. It is considered as one of the criteria of the selection process when there are limited seats of a program.

Every other year, Nevada holds a statewide Family Engagement Summit where the state migrant program coordinator works with the summit committee in order to have Spanish interpreters available for all migrant parents who attend the sessions. At the end of the event, the migrant parents then meet with the state migrant coordinator and the local migrant program coordinators to provide their input regarding the migrant services and student needs. The state migrant coordinator will follow with their requests and prioritize the needs. Currently, migrant parents would like to learn more about higher education admission. The CNA committee will coordinate with a higher education institute and have migrant parent visit a campus in the fall of 2017 or early spring 2018.

Also, one of the important strategies is develop individual academic plans for all migrant students including preschool migratory children and migratory children who have dropped out of school (Recommendation #3, 6.2 B. vi). This plan is an electronic Success plan embedded in the Migrant Literacy NET web site that is available to all district migrant programs. The plan identifies specific educational needs of individual migrant students based on student needs assessment. The local migrant program personnel will share the evaluation of this plan with content teachers and administrators. At the state semi-annual meetings, each local program will share best practices with others.

iii. Describe how the State and its local operating agencies, which may include LEAs, will use funds received under Title I, Part C to promote interstate and intrastate coordination of services for migratory children, including how the State will provide for educational continuity through the timely transfer of pertinent school records, including information on health, when children move from one school to another, whether or not such move occurs during the regular school year (*i.e.*, through use of the Migrant Student Information Exchange (MSIX), among other vehicles).

To promote interstate and intrastate coordination of services for migratory children when they move from one school to another during the regular school year or summer/intersession, the state currently is using both the Migrant Student Information Exchange (MSIX) and Nevada Migrant Assessment Performance System (MAPS) as reliable and consistent resources to obtain migrant students' school and health information records. To support intrastate coordination, moving notification to inform other states is completed through the moving notification feature of the MSIX. If a move occurs between districts in Nevada, the moving process is done through the Nevada MAPS. The Nevada MAPS contains up-to-date information of migrant students, including health information, and they are being uploaded in the MSIX database system weekly. When a move occurs between schools within a district in Nevada, the district can easily transfer those required information records from one school to another because each district migrant coordinator has authority to manage all migrant student information in his/her own district. This coordination process is consistent and remains the same throughout the school year. Moreover, to ensure migratory children receive educational continuity, the receiving school/district can require any missing school and health information from either State Migrant Program Coordinator or State Migrant Data Coordinator. Finally, for each move notification, state Migrant Program Coordinator and/or Migrant Data Coordinator will follow and review the records of each individual migrant student to verify all school/health information transferred correctly.

Furthermore, on August 15, 2017, a statewide Migrant Data Training will be held in Reno, Nevada. In addition to the Identification and Recruitment, the new COE, the use of the Migrant Literacy Net web site and other issues related to migrant data, the training agenda will also include the process of moving notification, as well as interstate and intrastate coordination regrading migratory children mobility.

iv. Describe the unique educational needs of the State's migratory children, including preschool migratory children and migratory children who have dropped out of school, and other needs that must be met in order for migratory children to participate effectively in school, based on the State's most recent comprehensive needs assessment.

The unique needs of migratory in Nevada identified by the CNA Committee are as follows:

- a. Migrant students have a wide variety of needs in terms of English language proficiency;
- b. The academic needs of migrant students are not being effectively identified in reading and writing; and
- c. The academic needs of migrant students are not being effectively identified in mathematics.

However, with the small number of migrant preschoolers, all of them are in the Pre-K programs provided by other state Pre-K programs.

v. Describe the current measurable program objectives and outcomes for Title I, Part C, and the strategies the SEA will pursue on a statewide basis to achieve such objectives and outcomes consistent with section 1304(b)(1)(D) of the ESEA.

Below are the current performance targets/objectives and measurable program outcomes (MPOs) included in the existing Nevada Service Delivery Plan:

The performance targets were revised to match the statewide performance goals set for students in the EL subgroup, which most closely matches migrant student needs based on the CNA.

Performance Target #1 English Language Acquisition: Eighty-four percent of all returning migrant students enrolled in Nevada migrant programs will increase .5 rubric point each year from an initial baseline on the ELPA to English language fluency to a minimum of 2.50.

Performance Target #2 Language Arts Achievement: Eighty-four percent of all returning migrant students enrolled in Nevada migrant programs will increase .5 rubric point each year from an initial baseline on the Nevada State CRT toward a minimum language arts proficiency of 3.00 (4 = Advanced, 3 = Proficient, 2 = Basic, and 1 = Below Basic).

Performance Target #3 Math Achievement: Eighty-four percent of all returning migrant students enrolled in Nevada migrant programs will increase .5 rubric point each year from an initial baseline on the Nevada State CRT toward minimum math proficiency of 3.00 (4 = Advanced, 3 = Proficient, 2 = Basic, and 1 = Below Basic).

Measureable Program Outcomes

Measurable program outcomes allow the MEP to determine whether and to what degree the program has met the special educational needs of migrant children that were identified through the comprehensive needs assessment. The measurable outcomes should also help achieve the State's performance targets." The following measurable program outcomes were developed based on the results and analysis of the comprehensive needs assessment:

Measurable Outcome #1 English Language Acquisition: One hundred percent of all migrant students identified as limited English proficient, preschool migratory children and migratory children who have dropped out of school will have an IAP (Individual Academic Plan) in place (e.g. the Success Plan on the Migrant Literacy NET). All IAPs will be implemented and evaluated at least annually.

Measurable Outcome #2 ELL Writing Achievement: Eighty-four percent of ELL students will demonstrate an a .50 rubric point increase from baseline in proficiency in specific writing skills as identified in Nevada State Content Standards based on teacher ratings and/or other assessments of student performance and/or available state assessment scores.

Measurable Outcome #3 Reading Comprehension: Eighty-four percent of priority for service students targeted for reading instruction will demonstrate a .50 rubric point increase from baseline in proficiency in specific reading comprehension skills based on teacher ratings and/or other assessments of student performance in relation to state content standards in reading in order to

facilitate reading achievement and progress towards high school graduation.

Measurable Outcome #4 Writing: Eighty-four percent of priority for service students targeted for writing instruction will demonstrate a .50 rubric point increase from baseline in proficiency in specific writing skills based on teacher ratings and/or other assessments of student performance in relation to state content standards in writing.

Measurable Outcome #5 Language Arts Achievement: One hundred percent of all migrant students identified as priority for service will have an IAP (Individual Academic Plan) in place (e.g. the Success Plan on the Migrant Literacy NET) which targets reading and writing needs. All IAPs will be implemented and evaluated at least annually.

Measurable Outcome #6 Problem Solving in Math: Eighty-four percent of priority for service students targeted for math instruction will demonstrate a .50 rubric point increase from baseline in proficiency in problem solving based on teacher ratings and/or other assessments of student performance in relation to state content standards in math in order to facilitate math achievement and progress towards high school graduation.

Measurable Outcome #7 Communicate Mathematically: Eighty-four percent priority for service students targeted for math instruction will demonstrate a .50 rubric point increase from baseline proficiency in communicating mathematically based on teacher ratings and/or other assessments of student performance in relation to state content standards in math in order to facilitate math achievement and progress towards high school graduation.

The CNA/Service Delivery committee reviewed the data analysis and results for the needs assessment process and provides the following recommendations to local program for service delivery. These recommendations are considered as parts of the strategies the state will pursue on a statewide basis to achieve these objectives and measurable outcomes:

Recommendation 1: Incorporate tutoring and small group instruction in reading and math for migrant students into regular academic year classrooms, summer programs, after-school or before-school programs, or in services provided to Out of School Youth.

Recommendation 2: Recommend local program to utilize instructional materials and online tutorials specifically designed for migrant students (e.g. materials from the Migrant Literacy NET) as a required supplemental support afterschool and/or in the home.

Recommendation 3: Continue to create and enhance individual academic plans for each of all migrant students including all priority for service migrant students, EL migrant students, preschool migratory children, and migratory children who have dropped out of school based on student needs (e.g. assigned online tutorials from the electronic Success Plans on the Migrant Literacy NET).

Recommendation 4: Utilize bilingual and bicultural staff whenever possible for instruction and communication with migrant parents to enhance effective communication and instruction.

Recommendation 5: Target writing and reading comprehension for migrant students in all local migrant education plans.

Recommendation 6: Target problem-solving and mathematical communication in all local migrant education plans.

Recommendation 7: Create programs and opportunities for parents to become directly involved in supporting the academic achievement of their children (e.g. State Migrant Parent Advisory Committee, Nevada Family Engagement Summit, Parent Literacy Nights, Take Home Book Bags, utilizing the parent resources in English & Spanish form the Migrant Literacy NET etc.).

Recommendation 8: Implement ESL and cultural awareness training for all teachers and staff working with migrant students. This topic will be included in the statewide migrant professional development/data training agenda on August 15, 2017.

Recommendation 9: Continue working and having a strong relationship with other programs such as PreK, Title III programs, and office of Parent Involvement and Family Engagement.

Recommendation 10: Share best practices among local migrant programs and include investigation the strategies that higher proficiency districts are using to facilitate student success as part of the ongoing evaluation process.

vi. Describe how the SEA will ensure there is consultation with parents of migratory children, including parent advisory councils, at both the State and local level, in the planning and operation of Title I, Part C programs that span not less than one school year in duration, consistent with section 1304(c)(3) of the ESEA.

Nevada Migrant Parent Advisory Committee (NV-PAC) was created formally in 2014. The committees originally were migrant parents from five districts: Churchill, Esmeralda, Humboldt, Lyon, and Nye. For the 2016-17 school year, the committee members are from four districts since Esmeralda does not have any migrant students. The statewide PAC meets annually to discuss needs and concerns. In addition, the two districts (Humboldt and Nye) where there are high incidences of migrant students conduct migrant parents' meetings and home visits to meet with families in order to address concerns and their needs. The frequency depending on the population of the districts.

- vii. Describe the SEA's priorities for use of Title I, Part C funds, specifically related to the needs of migratory children with "priority for services" under section 1304(d) of the ESEA, including:
 - 1. The measures and sources of data the SEA, and if applicable, its local operating agencies, which may include LEAs, will use to identify those migratory children who are a priority for services; and
 - 2. When and how the SEA will communicate those determinations to all local operating agencies, which may include LEAs, in the State.
 - A. Nevada adopted the definition of "priority for services" (PFS) defined by the Office of Migrant Education, U.S Department of Education. This term is described in Section 1304(d) of the statute as "migratory children who are failing, or most at risk of failing, to meet the State's challenging State academic content standards and challenging State student academic achievement standards, and whose education has been interrupted during the regular school year." The State includes this definition in the state Migrant Directors' Meeting/Training agenda to ensure the district migrant program coordinators and recruiters to understand the definition.
 - B. The migratory students who are eligible as a PFS are indicated on their COEs and then recorded in the state migrant database system. The districts are required to create an educational plan for these PFS students. The plan needs to address their assessment results, areas of concerns both academic and non-academic issues, and goals/plan to assist them in those areas of concerns.

C. When a migratory child qualified as a PFS, he or she will receive priority migrant services based on their unique needs for the first year of their eligibility. The timeline can be discussed individually with the district/school team regarding the continuation of priority services supported by other supplemental funding sources. The PFS students should have their individual education plan so the districts are aware of the timeline and determination.

C. Title I, Part D: Prevention and Intervention Programs for Children and Youth who are Neglected, Delinquent, or At-Risk

i. Describe the SEA's plan for assisting in the transition of children and youth between correctional facilities and locally operated programs.

With NDE's plan for assisting in the transition of children and youth between correctional facilities and locally operated programs, the focus related to transition for neglected, delinquent, or at-risk youth encompasses four areas: independent living, employment, education, and community participation. All Title I, Part D, Subpart 1 programs (State agency programs) will annually identify transition activities that take place at their respective programs and meet the 15 to 30 percent reservation of funds for re-entry or transition services as required by law. To assist in the transition of youth between locally operated programs to correctional facilities and correctional facilities back to locally operated programs, a Student Transition Planning Tool (STPT) will be utilized. The STPT will need to be completed within the first 30 days of a student's placement in a facility in collaboration with the student, his/her family, program personnel, and representatives from other involved entities, as appropriate. It is created to support students, their families, and other involved entities by outlining specific action steps to assist in academic and program decisions concerning the student's transition process and timelines. Once the STPT is completed, program personnel will be responsible for implementing the plan, monitoring the student's progress, and revising it accordingly to align with any change in circumstances. NDE will conduct annual monitoring of the STPTs. Once a student is ready to be transitioned out of a facility to a locally operate program, a new STPT will be created, 30 to 60 days prior to the completion of the long term stay, that will outline clear transition action steps, goals and strategies relating to independent living, employment, education, and community participation for the student. In addition, a list of programs and supports that the student can access for more assistance will also be included in the STPT. This process will help to ensure a smooth and successful transition to Title I, Part D programs and from Title I, Part D programs back to locally operated educational programs.

In addition, Subpart 2 programs (local agencies programs) will also be required to provide transitional services (although no specific funding percentage is outlined in the law) to assist students in both the transition to a Title I-Part D program and returning to locally operated schools and to promote positive academic and vocational outcomes for youth who are neglected and/or delinquent.

ii. Describe the program objectives and outcomes established by the State that will be used to assess the effectiveness of the program in improving the academic, career, and technical skills of children in the program, including the knowledge and skills needed to earn a regular high school diploma and make a successful transition to postsecondary education, career and technical education, or employment.

Title I, Part D programs are critical in maintaining student' academic progress in both short and long term neglected and delinquent situations. The importance of these programs to engage and work collaboratively with families and student's "school of origin" (when appropriate and applicable) cannot be overlooked. The following program objectives and outcomes have been established to assess the effectiveness in improving the academic, career, and technical skills of youth who are served through Title I, Part D state agencies/local education agencies:

Objective 1: Title I, Part D programs will provide for individualization of instructional experience beginning with an intake process that includes an identification of each student's academic strengths and weaknesses in reading and math.

Outcome: Each Title I, Part D program will provide tailored educational services and supports for children and youth who are neglected or delinquent to ensure that they have the opportunity to meet challenging State academic content and achievement standards. The state will ensure that these services and supports are effective through periodic program review and ongoing collaboration with each Title I, Part D entity. Additionally, through annual data collection each program will be required to report on the following:

- Long-term students with negative grade level change from the pre- to post-test exams
- Long-term students with no change in grade level from the pre-to post-test exams
- Long-term students with improvement up to one full grade level from the pre- to posttest exams for reading and math

Objective 2: Title I, Part D programs will ensure that all neglected and delinquent students accrue school credits that meet state requirements for grade promotion and secondary school graduation. *Outcome:* Each Title I, Part D program will post-test each student using a standards-based test to determine academic growth during the student's placement in the academic program. Success will be determined by calculating the percentage of students that improved from the pre- to post-test exams after the annual collection of data has occurred for Neglected and Delinquent programs.

Objective 3: Title I, Part D programs will use a Student Transition Planning Tool (STPT) to ensure that all long term neglected and delinquent students are prepared to transition to a regular community school or other education program operated by an LEA, complete secondary school (or secondary school equivalency requirements), and/or obtain employment after leaving the facility. The STPT (completed 30 to 60 days prior to the completion of the long term stay) will summarize the student's academic progress as well as short and long term goals related to graduation requirements, post-secondary education and/or career technical education, or employment goals.

Outcome: Title I, Part D programs will annually report on the types of transitional services and the number of students that have transitioned from the facilities to the regular community schools or other education programs, completed secondary school (or secondary school equivalency requirements), and/or obtained employment after leaving the facility. To this end the following will be collected during the annual data collection for Neglected and Delinquent students:

- Students that enrolled in their Local District School
- Students that earned high school course credits
- Students that enrolled in a GED program
- Students that earned a GED
- Students that obtained a High School Diploma
- Students that accepted and or enrolled into Post-Secondary Education
- Students that enrolled in job training course/programs
- Students that obtained employment

Objective 4: Title I, Part D programs will ensure (particularly for long term students) that neglected and delinquent students have the resources and completed Student Transition Planning Document related to their participation in post-secondary education and/or job training programs.

Outcome: Title I, Part D programs will annually report on the number of neglected and delinquent students who participated in postsecondary education and job training programs. Data analysis of student participation and achievement outcomes will be used to determine the effectiveness of the program in improving career and technical skills of children in the program.

D. Title III, Part A: Language Instruction for English Learners and Immigrant Students.

- i. Describe the SEA's standardized entrance and exit procedures for English learners consistent with section 3113(b)(2) of the ESEA. These procedures must include valid and reliable, objective criteria that are applied consistently across the State. At a minimum, the standardized exit criteria must:
 - 1. Include a score of proficient on the State's annual English language proficiency assessment;
 - 2. Be the same criteria used for exiting students from the English learner subgroup for Title I reporting and accountability purposes; and
 - 3. Not include performance on an academic content assessment.

In Nevada, the entrance and exit criteria and procedures are standardized and are implemented consistently, and with timely and meaningful consultation with LEAs representing the geographic diversity of the State. Each school administers the home language survey (HLS) to all students enrolling for the first time in preschool, kindergarten, or any of grades 1 through 12. Three (3) HLS questions in the HLS are used across all LEAs to screen students who have a language background other than English. For those students who have a positive response to questions on the HLS and are potential English learners, schools will administer the WIDA Screener to assess English language proficiency. Based on the statewide entrance criteria, each student whose score on the screening instrument is "not English proficient" shall be considered an English Learner and eligible for an appropriate language assistance program.

Nevada's standardized entrance and exit procedures will include the use of WIDA assessments:

The WIDA Screener (grades 1-12) and the W-APT (kindergarten), the current prescribed screening instruments, will be used for identification (levels below English proficient) within 30 days of the student's enrollment.

The WIDA ACCESS and Alternate ACCESS will be administered annually for all English learners to determine English proficiency levels. The performance levels for both the Composite (minimum score of 5.0) and Literacy sub-score (minimum score of 5.0) are the exit criteria. The state will establish protocols to consider individual circumstances in eligibility determination for which an exception may be warranted. The English learner subgroup for Title I reporting and the ELP indicator in the accountability system is the same English learners subgroup under Title III funded program. Therefore, the exit criteria will be the same criteria used for exiting students from the English learner subgroup for Title I reporting and accountability on the Progress in Achieving ELP indicator.

In 2012 when NDE joined the WIDA consortium, a common entrance and exit criteria were established for the state of Nevada. The statewide entrance and exit criteria was reviewed in 2015 and 2016, by three established work groups - the English Mastery Council, the ESSA EL Work Group, and the Title III district (LEA) directors. These groups represented the geographically diverse LEAs in Nevada. The recommendations derived from the three work groups regarding the ESSA and EL District Policy and Plans (inclusive of the Entrance and Exit Criteria) were presented to the State Board of Education. As required by statue, the opportunity for public comments from stakeholders

and others was provided. Written comments from stakeholders and others were also submitted to NDE.

NDE will assist eligible entities in meeting the State-designated long-term goal for progress in achieving English language proficiency and ensuring that English learners meet challenging academic standards in a variety of ways. In addressing the State and LEAs' legal obligations under Title III, Title IV of the Civil Rights Act of 1964, and EEOA, the Nevada Revised Statue (NRS 388.409) established one of the work groups, the English Mastery Council, to provide recommendations to the Superintendent of Public Instruction, State Board of Education, Commission on Professional Standards, Board of Regents, and school districts. The recommendations were to help ensure that English learners in Nevada's public schools (Pre-Kindergarten through grade 12) have access to quality education programs (NRS 388.405). NDE works with the sixteen-member English Mastery Council from differing backgrounds and responsibilities to fulfill this charge. Individuals are nominated by statutorily defined representative organizations and are appointed by the Governor, the Chancellor of the Nevada System of Higher Education, or the Superintendent of Public Instruction.

Through a facilitation process with the support of NDE, the English Mastery Council established a recommendation for EL District Policy and Plans that include the entrance and exit indicators.

NDE meets with Title III district (LEA) directors in the annual fall and spring meetings, and additionally with small focus work groups of members from districts with expertise in a specific topic addressed. The entrance and exit criteria was reviewed, and the opportunity to consider a recommendation for an adjustment to the entrance and exit criteria. The entrance and exit criteria review was discussed in the annual meeting and small work groups of district and school experts in the development of the EL District Policy and Plan criteria and the State ESSA Plan.

The ESSA EL Work Group (2016) was established to address the Title III requirements and Title I accountability and reporting requirements within the ESSA Consolidated Plan for Nevada. The ESSA EL Work Group met four (4) times: June 30, 2016; August 12, 2016; September 19, 2016; and October 18, 2016.

At various times the three work groups (Title III district directors, English Mastery Council, and ESSA EL Work Group) met during a period beginning in 2014 through 2017. The entrance and exit criteria, along with other specified program indicators and expectations were addressed.

The statewide District EL Policy recommendation - that included the entrance and exit indicators - was approved in regulatory workshop by the State Board of Education on 9/15/15. The Legislative Counsel Bureau drafted the proposed regulation (R106-15) on December 21, 2015.

In providing meaningful consultation with the LEAs to establish and implement entrance and exit criteria, the established approach included the following:

- Title III district directors meetings (fall and spring annually);
- Onsite or virtual consultation with the NDE EL Team;
- NDE webinars to provide guidance on the implementation of the entrance and exit criteria;
 and

NDE is currently developing an EL program guidance document to be available on the website (released in fall 2017).

ii. Awarding Subgrants: Describe how the SEA will ensure that awards made to LEAs under Title IV, Part A, Subpart 1 are in amounts that are consistent with ESEA section 4105(a)(2).

NDE will award funding to local education agencies for Title IV, Part A, through a competitive grant application and review process to eligible entities in accordance to the Consolidated Appropriations Act 2017. The subgrants will be at least \$10,000 and for a term of one year. In the competitive grant application and review process, the Department will prioritize those local education agencies that demonstrate the greatest commitment to school improvement and use evidence-based support providers and interventions. To facilitate this process, the Department will create approved lists of evidence-based support providers. In addition, the Department will prioritize "local educational agencies that have the greatest need based on the number or percentage of children counted under section 1124(c)" to ensure that subgrant recipients represent geographic diversity across the state (i.e., rural, urban, and suburban areas). This may include the creation of priority points and consortia opportunities for those local education agencies with the greatest need in the competitive grant application process, as well as prioritizing targeted support and technical assistance to these local education agencies throughout the application process and implementation efforts.

Furthermore, Title IV, part A, will prioritize its awards according to those applications that align with Nevada's State Goals.

E. Title IV, Part B: 21st Century Community Learning Centers.

i. Describe how the SEA will use its Title IV, Part B, and other Federal funds to support State-level strategies that are consistent with the strategies identified in 6.1.A above.

The NDE will administer and supervise funds and programs under Title IV, Part B and ensure that evidence-based community learning centers will help participating students meet challenging state and local academic standards. NDE will use these funds to award subgrants, through a competitive grant process, to eligible evidence-based entities that propose to serve students who primarily attend schools implementing comprehensive support and improvement activities or targeted support and improvement activities under 1111(d) and schools that are in need of intervention and additional support. All eligible entities and interventions must be evidence-based. Title IV, part B, will provide subgrants to eligible entities to establish evidence-based centers that provide academic enrichment activities for students during non-school hours in an effort to increase academic performance and educational outcomes. In addition, the 21st Century Community Learning Centers program activities connect with Nevada's Academic Content Standards in order to complement the regular academic program and help students succeed in Math and ELA, as well as, in alignment to the Nevada State Goals and 21st CCLC Performance Indicators. Based on lessons learned, and in alignment with statelevel strategies, the SEA will provide support and technical assistance to districts and schools in order to facilitate strategic blending and braiding of these funds to leverage their resources with other Federal and State funds and programs (e.g., ZOOM, Victory, and Read by Grade 3, to name a few).

ii. Describe the SEA's processes, procedures, and priorities used to award subgrants consistent with the strategies identified above in 6.1.A. above and to the extent permitted under applicable law and regulations.

NDE will award funding for Title IV, Part B, through a competitive grant application and will implement a rigorous review process for eligible entities in accordance to Section 4204. The priorities used to award sub-grants are based on those outlined in in Sec. 4203(a)(3), which states that "State educational agencies will make awards under this part to eligible entities that serve students who primarily attend schools implementing comprehensive support and improvement activities or targeted support and improvements activities under section 1111(d); and other schools determined by the local educational agency to be in need of intervention and support; and the families of such students." In addition, the Department will prioritize those local education agencies that demonstrate the greatest

commitment to school improvement. Only evidence-based interventions will be funded. Non-profit support providers and districts can apply independently, or in partnership, but these eligible entities must demonstrate they are evidence-based and meet the evidence requirements. The Department will create a list of evidence-based non-profits to help facilitate the matching of evidence-based interventions with the local needs of districts and schools, in alignment with Title IV, Part B. NDE will also prioritize funds to applications that align with Nevada's state goals, as well as those with the greatest needs (e.g., as shown through school performance plans (Sec. 1111(d)); or having students who may be at risk for academic failure, dropping out of school, involvement in criminal or delinquent activities, or who lack strong positive role models (Sec. 4204(i)(1)(A)(II)).

The competitive grant applications will be reviewed and scored by an external Peer Review Committee comprised of specialists from public and private schools, local organizations, and agencies as selected from the state grant team reviewers list. The reviewers must submit a reviewer application and resume to the state's grant office to determine the appropriate skill level and qualifications necessary for eligible reviewers. The Department will provide required training for reviewers to ensure they understand evidence-based requirements for interventions and non-profit support providers, review grant applications consistently, and only grant funding for those applications that meet all requirements (e.g., evidence requirements). The committee will have up to 5 days to preview the applications and 2 days to meet as a group to discuss and determine scores. The Peer Review Committee will determine quality and score of proposals according to the rubric. In order for the application to be recommended for funding, it must receive at least 126 points out of the 180 possible points and all required elements must be addressed. An application receiving a score of 0 on any required/section of the rubric will not be funded. Applications must use funds for evidence-based non-profit support providers and interventions; if applications do not, they will not be funded. Applicants may receive up to an additional 15 points under competitive priorities. These points (if applicable) will be added to the overall application total. Only those grants receiving a base score of 126 points or higher will be considered for funding. Funding will be allocated based upon the final scores with equitable geographical distribution of programs and continue until funding is exhausted or all eligible programs receive funding. After the selection process, applicants will receive the readers' comments and feedback from the review process, as well as information on the state appeal process.

The Nevada Department of Education (NDE) requires applicants to consult extensively within their communities to ensure that parents, community organizations (public or private), faith-based organizations, colleges/universities, businesses, arts and cultural organizations and other youth development agencies can work in meaningful collaboration with schools in order to become 21st Century Community Learning Centers. The application process includes providing details and additional information to support this process. As well as, requires the applicant to provide details on the alignment of the center's activities to the student academic needs. This includes identifying and use of research-based curriculum aligning with the school's Performance Plans and/or Nevada Common Core Standards to guide the programming and activities delivered through the center. All approved grantees are monitored monthly (desktop) and evaluated annually to determine if the center has met the stated annual performance goals.

The state performance goals for Nevada's 21st CCLC program are listed below. They are a part of the state Performance Indicator report and have corresponding clearly defined benchmarks, which are utilized for monitoring the progress of programs. All activities provided at the site level must align with one of the performance indicators categories.

- Regular attendees who need to improve will demonstrate improvement in math grades.
- Regular attendees who need to improve will demonstrate improvement in math on state assessments.

- Regular attendees who need to improve will demonstrate improvement in reading grades.
- Regular attendees who need to improve will demonstrate improvement in reading on state assessments.
- Regular attendees who need to improve will demonstrate improvement in behavior.
- Regular attendees who need to improve will demonstrate improvement in completion of homework.
- Regular attendees who need to improve will demonstrate improvement in class participation.
- Programs will offer enrichment and support activities.
- Programs will offer enrichment and support activities in Science, Technology, Engineering, and Math (STEM)
- Programs will offer enrichment activities in Civics Education.
- Programs will offer enrichment activities in Physical Fitness.
- Programs will offer enrichment activities in drug and Alcohol Prevention, Violence Prevention, and/or Character Education.
- Programs will provide support for literacy and related educational service to families of program youth.

F. Title V, Part B, Subpart 2: Rural and Low-Income School Program.

i. Provide the SEA's specific measurable program objectives and outcomes related to activities under the Rural and Low-Income School Program, if applicable.

Currently Nevada has one county that is eligible for these funds. Nevada uses a narrative application, with needs assessment information on specific measureable goals. The desired outcomes are: increased student academic achievement and decreased student dropout rates. The county uses benchmark tests, writing assessments, classroom observations and parent/community surveys to determine growth towards goals. Nevada does not have a school district that meets 3 year qualification for continued participation.

G. McKinney-Vento Act.

i. Consistent with section 722(g)(1)(B) of the McKinney-Vento Act, describe the procedures the SEA will use to identify homeless children and youths in the State and assess their needs.

Nevada Revised Statutes mandate that each school district appoint a liaison for the homeless to coordinate with local social service agencies, homeless service providers, and other programs to assist homeless children and their families, and ensure that each school within the school district has identified an on-site advocate for the homeless to assist any homeless children and their families and to serve as a contact for the liaison.

Nevada's school district liaisons visit locations where homeless children and runaway youth are most likely to be living (shelters, motels, campgrounds) in order to identify homeless children and youth. Additionally, they build relationships with people who administer these locations to alert the district liaison when students who have run away or are experiencing homelessness move into the location.

In these locations, as well as in schools, posters/flyers have been posted that inform families experiencing homelessness of their rights. Additionally, contact information is listed for professionals who are available to assist families experiencing homelessness (state coordinator and district liaison).

Nevada schools provide brochures produced by the National Center for Homeless Education that describe the rights of children and youth experiencing homelessness and provide contact information for professionals available to assist families experiencing homelessness.

Nevada's State Coordinator of Education for Homeless Children and Youth (EHCY) provides training to school district liaisons focused on recognizing students experiencing homelessness or who have run away, how liaisons can meet the needs of these students and their families, and requirements of the McKinney-Vento Act, as well as school registration practices that can be useful in identifying families experiencing homelessness and runaway and/or unaccompanied youth, and common student behavior that might indicate homelessness or runaway situations. Additionally, district liaisons are encouraged to attend the NAEHCY national conference for professional development opportunities.

School district liaisons and site advocates assist families in acquiring immunization records, birth certificates, health records, residency requirements, uniform and dress code requirements, and guardianship issues, and other school records as needed and refer them to appropriate resources in the community. In all cases, students are immediate enrolled in school as liaisons and advocates assist families in gathering required documentation and supplies. The LEAs processes for identifying homeless, runaway, and unaccompanied children and youth will be reviewed during regular monitoring of the LEAs.

ii. Describe the SEA's programs for school personnel (including liaisons designated under section 722(g)(1)(J)(ii) of the McKinney-Vento Act, principals and other school leaders, attendance officers, teachers, enrollment personnel, and specialized instructional support personnel) to heighten the awareness of such school personnel of the specific needs of homeless children and youths, including such children and youths who are runaway and homeless youths.

Each year, the Nevada Department of Education hosts Title I Director meetings in which all eighteen of the Title I LEA Directors or their designees attend. The Nevada State Coordinator of Education for Homeless Children and Youth presents new materials, reviews old materials, and distributes information from NCHE and NAEHCY. The Title I Coordinators then distribute these materials to the district liaisons and advocates. This information is regularly used for district level trainings.

The State Coordinator of EHCY sponsors an annual conference with school district liaisons. During this conference, national experts on homeless education, LEA practitioners, and others present information designed to provide professional development, guidance on the McKinney-Vento Act, and best practices for identifying students experiencing homelessness or living as runaway or unaccompanied youth.

Funds from the state-level activity account are provided to new and existing homeless liaisons to attend the NAEHCY National conference and state trainings.

District Liaisons are required to provide training to school personnel about the requirements of the McKinney-Vento Act and best practices in identifying and meeting the needs of students experiencing homelessness or living as runaway or unaccompanied youths, as well as maintaining records of attendance. School registrars are trained to identify potentially homeless or runaway youths when they register or change addresses by noting certain zip codes that indicate areas of high density motels that house homeless families/students. Homeless children school advocates have established relationships with people in the community who will notify them of homeless youth.

The State Coordinator of EHCY provides trainings and technical assistance meetings to districts and schools. These trainings can be requested by the LEA or initiated by the state coordinator when a need is evident in monitoring. Additionally, the state coordinator collaborates with community organizations working with homelessness to bring visibility to the issues facing families experiencing homelessness and strengthen available services.

iii. Describe the SEA's procedures to ensure that disputes regarding the educational placement of homeless children and youths are promptly resolved.

The school must immediately admit the child or youth to the school selected by the parent/guardian or youth pending resolution of the dispute. The District Liaison must ensure that the student is immediately enrolled, and that the decision was made promptly and based on the best interest of the child or youth. The school must provide the parent/guardian or youth a written explanation of the decision, including a statement of the parent/guardian or youth's rights.

Where disagreements or disputes continue, the site administrator, the family or its representative should contact the Title I Director of the LEA to settle the matter. If the disagreement or dispute is not settled to the satisfaction of all concerned, the family or its representative should contact the State Coordinator of EHCY to appeal the decision. This appeal must include an explanation of the dispute and a record of the steps taken thus far. The State Coordinator of EHCY will contact the LEA for its explanation of the dispute and record of the steps taken thus far. A meeting with both the LEA representative and the family or its representative will be scheduled to offer help in facilitating a resolution. The State Coordinator of EHCY will make a ruling on the dispute based on the best interests of the child or youth.

Records will be kept at the Nevada Department of Education regarding all paperwork and the resolution of the dispute.

iv. Describe the SEA's procedures to ensure that that youths described in section 725(2) of the McKinney-Vento Act and youths separated from the public schools are identified and accorded equal access to appropriate secondary education and support services, including by identifying and removing barriers that prevent youths described in this paragraph from receiving appropriate credit for full or partial coursework satisfactorily completed while attending a prior school, in accordance with State, local, and school policies.

Training is provided to school staff members and community organizations working with families experiencing homelessness on identifying children and youth who are not enrolled in school. Once identified, these students are immediately enrolled in school, provided with free lunch and school supplies, and the family or youth is assisted in acquiring needed documents for school enrollment.

Further, the State Coordinator of EHCY is working with school districts in Nevada to revise current board policies, and where appropriate, assist in establishing new policies and procedures to provide appropriate credit for partial coursework satisfactorily completed while attending a school, in accordance with state, local, and school policies. Additionally, during a state-wide training on April 26, 2017 school districts were instructed that federal law now requires schools to award homeless, runaway, or unaccompanied youth partial credit for successfully completed course work. The State Coordinator of EHCY will ensure districts are in compliance with this provision of the law during desktop and onsite monitoring of the McKinney-Vento Program. School districts found to be out of compliance will face corrective action from the state, which could impact the district's ability to apply for McKinney-Vento Subgrants or receive Title I funds. Finally, during the 2019 state legislative session a bill draft request will be created by NDE to ensure homeless, runaway, and unaccompanied youth receive partial credit for successfully completed course work.

- v. Describe the SEA's procedures to ensure that homeless children and youths:
 - 1. Have access to public preschool programs, administered by the SEA or LEA, as provided to other children in the State;
 - 2. Who meet the relevant eligibility criteria, do not face barriers to accessing academic and extracurricular activities; and
 - 3. Who meet the relevant eligibility criteria, are able to participate in Federal, State, and local nutrition programs.

Nevada's Administrative Code 392.205 states the following:

"Within 7 working days after receiving the name and location of a child who is homeless and who meets the age requirements of NRS 392.040, a school district shall provide the homeless child with education and services that are provided to the other pupils within the school district."

In listing their priority of needs for possible preschool students, applicants for state early childhood funding will be required to include homeless students as one of their priorities. In listing their locations for recruitment of preschool students, applicants will be required to coordinate with homeless liaisons for those districts and to include homeless shelters, motels where homeless children may be found, and any other places suggested by the homeless liaisons. The State Coordinator of EHCY will collaborate with the Nevada Director of Early Childhood to create training materials for day care providers and preschool settings and review enrollment data to ensure children experiencing homelessness are being enrolled.

NDE has policies in place that prohibit schools from using outstanding fines or school attendance issues as factors in or barriers to the students being immediately enrolled in school and fully

participating in school activities. NDE will monitor district enrollment practices during annual desktop monitoring, as well as on site monitoring to ensure these policies are being followed. NDE will periodically review these policies to removing barriers and revise, as necessary.

After-school tutoring is offered in most school districts, through the use of Title I and McKinney-Vento funds, for those elementary students who are homeless. By virtue of their enrollment in a public school, students in schools which have before- and after-school programs are eligible for those programs. If the funds to establish and run those programs are from Title I, districts are mandated to give priority to homeless students. These tutoring services are offered at schools with a large population of homeless students, with transportation from other schools being offered by bus for the young students. These tutoring services are not labeled as "homeless classes," and, where capacity is available, other students do participate. School districts are required to waive fees for academic or extracurricular programs for students experiencing homelessness. In situations where fees cannot be waived, the school district will explore using donation accounts, McKinney-Vento or Title I set aside funds. Additionally, homeless, runaway, or unaccompanied youth meeting the relevant eligibility criteria are able to participate fully in magnet schools, summer schools, career and technical education, advanced placement, JUMP Start College Participation, online learning, and charter school programs when and where available. District staff and school staff are required to work with students and their families in accessing application materials, learning about enrollment procedures and opportunities, and removing barriers that interfere with the students attending and participating fully in the selected program/programs. The state coordinator will monitor student access to academic and extracurricular activities annually in desktop or on-site monitoring.

All of Nevada's students who meet the relevant eligibility criteria for federal, state, or local food programs are served under the Child and Adult Care Food Program, the National School Lunch Program, and the National School Breakfast Program. In addition, those elementary schools offering after-school tutoring programs usually offer after-school snacks for those participating in the tutoring programs. It is the responsibility of the district liaison and school advocate to ensure that the name of the child or youth and their status as homeless is communicated to the nutrition director so that free meals are provided immediately.

The Nevada Department of Education Child and Adult Care Food Program Coordinator ensures that shelters with children residing there are receiving reimbursement for nutritious meals served by the shelter. Finally, those homeless students who are not currently attending school because they are on a track break or summer break may receive meals free of charge through the Summer Food Service Program.

Organizations involved in this program distribute information through the press and neighborhood flyers to notify the community of these free meals. The State Coordinator of EHCY meets with the individuals providing these services to determine if all needs are being met and will provide and coordinate support as necessary. In addition, each District Homeless Liaison will be provided with relevant information, when available, to share with shelters in his or her district.

vi. Describe the SEA's strategies to address problems with respect to the education of homeless children and youths, including problems resulting from enrollment delays and retention, consistent with sections 722(g)(1)(H) and (I) of the McKinney-Vento Act.

The State Coordinator of EHCY and district liaisons provide trainings on best practices for school staff members and service providers. These practices are designed to meet the unique needs of students and youth experiencing homelessness and ensuring that these students attend school regularly, are immediately enrolled, and are able to fully participate in school. Schools are prohibited from using outstanding fines or school attendance issues as factors in or barriers to the students being

immediately enrolled in school and fully participating in school activities. NDE will monitor district enrollment practices during annual desk top monitoring, as well as on site monitoring.

The district liaison, site advocate, and classroom teacher will coordinate efforts to identify needs of the student or youth and plan enrichment or remediation strategies as needed.

vii. Assistance from Counselors (722(g)(1)(K)): A description of how youths described in section 725(2) will receive assistance from counselors to advise such youths, and prepare and improve the readiness of such youths for college.

All McKinney-Vento youth will receive individualized counseling from school counselors to prepare and improve their readiness for college, including college selection, application processes and supports available during application processes, financial aid, and other on-campus supports available. School districts will be required to maintain records ensuring that McKinney-Vento youth have received this counseling. Additionally, the district must also verify that all unaccompanied youth were informed of their status as independent students and have obtained verification of that status. The NDE will review records verifying counseling focused on college readiness for homeless youth and information provided to unaccompanied youth informing them of their status as an independent student. Districts unable to produce such records or who do not demonstrate that all of these youths are receiving appropriate counseling services will receive technical assistance from NDE. This assistance will be targeted toward putting the necessary student supports in place and revising and updating school policies to better meet the needs of students. Districts unwilling to put better supports in place or revise or update these policies may face corrective action from NDE.

Additionally, homeless children and youth are provided access to educational and other services that they need to enable them to meet the same challenging State student academic achievement standards to which all students are held. Nevada works with the National Association for the Education of Homeless Children and Youth (NAEHCY) to provide access to the NAEHCY Higher Education Helpline. This service offers assistance to:

- 1. Unaccompanied Homeless Youth who want to attend college but aren't sure what options are available to them to assist in paying for it.
- 2. Financial Aid Administrators seeking to assist students experiencing homelessness with accessing financial aid.
- 3. Higher Education Professionals seeking to link homeless students with the supports they need to succeed in college.
- 4. High School Counselors seeking to assist homeless students with applying to and finding resources to pay for college.
- 5. State Coordinators for Homeless Education and Local Homeless Education Liaisons seeking to understand what educational rights students experiencing homelessness have in regards to college access and what support options may be available to them.
- 6. Parents of students experiencing homelessness who wish to understand what supports may be available to their students to help them attend college.

Consolidated State Plan Assurances

	tructions: Each SEA submitting a consolidated State plan must review the assurances below and nonstrate agreement by selecting the boxes provided.
	Coordination. The SEA must assure that it coordinated its plans for administering the included programs, other programs authorized under the ESEA, as amended by the ESSA, and the Individuals with Disabilities Education Act (IDEA), the Rehabilitation Act, the Carl D. Perkins Career and Technical Education Act of 2006, the Workforce Innovation and Opportunity Act, the Head Start Act, the Child Care and Development Block Grant Act of 1990, the Education Sciences Reform Act of 2002, the Education Technical Assistance Act of 2002, the National Assessment of Educational Progress Authorization Act, and the Adult Education and Family Literacy Act.
	Challenging academic standards and academic assessments. The SEA must assure that the State will meet the standards and assessments requirements of sections 1111(b)(1)(A)-(F) and 1111(b)(2) of the ESEA and applicable regulations.
	State support and improvement for low performing schools. The SEA must assure that it will approve, monitor, and periodically review LEA comprehensive support and improvement plans consistent with requirements in section 1111(d)(1)(B)(v) and (vi) of the ESEA and 34 C.F.R. § 200.21(e).
	Participation by private school children and teachers. The SEA must assure that it will meet the requirements of sections 1117 and 8501 of the ESEA regarding the participation of private school children and teachers.
	Appropriate identification of children with disabilities. The SEA must assure that it has policies and procedures in effect regarding the appropriate identification of children with disabilities consistent with the child find and evaluation requirements in section 612(a)(3) and (a)(7) of the IDEA, respectively.
	Ensuring equitable access to Federal programs. The SEA must assure that, consistent with section 427 of the General Education Provisions Act (GEPA), it described the steps the SEA will take to ensure equitable access to and participation in the included programs for students, teachers and other program beneficiaries with special needs as addressed in sections described below (e.g., 4.3 State Support and Improvement for Low-performing Schools, 5.3 Educator Equity).
Γhe	e Nevada Department of Education will create and distribute an informational flyer regarding access to educational programs and opportunities. The flyer will be developed in collaboration with Nevada's PTI and Special Education Advisory Committee. These organizations will also be leveraged to allow for widespread distribution.

APPENDICES

APPENDIX LETTER	PAGE NUMBER	DOCUMENT TITLE
A	113	Measurements of Interim Progress
В	115	Educator Equity Differences in Rates Tables
С	117	Educator Equity Extension Plan and Differences in Rates Tables
D	118	ESSA Work Group Recommendations
Е	126	Nevada's Approach to Differentiated School Support & Improvement
F	127	Overview of ESSA Programs and Budgets
G	129	Nevada Educator Performance Framework for Teachers
Н	130	Staffing / Vacancy Data Comparisons (2015-16 to 2016- 17)

Appendix A: Measurments of interim progress

Instructions: Each SEA must include the measurements of interim progress for academic achievement, graduation rates, and English language proficiency consistent with the long-term goals described in Section 1 for all students and separately for each subgroup of students (except that measurements of interim progress for English language proficiency must only be described for English learners), consistent with the State's minimum number of students. For academic achievement and graduation rates, the State's measurements of interim progress require greater rates of improvement for subgroups of students that are lower-achieving or graduating at lower rates, respectively.

A. Academic Achievement

Smarter Balanced

Nevada Goal Description	Current Percent Proficient	Annual ELA Targets	Annual Math Targets	Interim Proficient Goal: 2020	Long-Term Proficient Goal: 2022
The fastest	2015-16	2016-17	2016-17	ELA	ELA
improving state on	ELA	51%	36%	59%	61%
Smarter Balanced	48%	2017-18	2017-18		
		54%	37%	Math 39%	Math 41%
	Math 34%	2018-19	2018-19		
		57%	38%		

ACT

Nevada Goal Description	Baseline Composite Score	Annual Targets	Interim Score Goal: 2020	Long-Term Score Goal: 2022
The fastest	2015-16	2016-17	18.5	20
improving state on	17.7	17.9		
the ACT		2017-18		
composite score.		18.1		
		2018-19		
		18.3		

B. Graduation Rates

Four-year adjusted cohort graduation rate

Nevada Goal Description	Class of 2015 Rate	Annual Targets	Interim Graduation Rate Goal: 2020	Long-Term Graduation Rate Goal: 2022
The fastest improving state on graduation rate	70.77%	2016-17 73% 2017-18 75% 2018-19 77%	80%	84%

5-year adjusted cohort graduation rate

Nevada Goal Description	Class of 2015 Rate	Annual Targets	Interim Graduation Rate Goal: 2020	Long-Term Graduation Rate Goal: 2022
The fastest improving state on graduation rate	72%%	2016-17 74% 2017-18 76% 2018-19 78%	82%	86%

C. English Language Proficiency

Nevada Goal Description	ELP Baseline Score	Annual Targets	Interim Score Goal: 2020	Long-Term Score Goal: 2022
The fastest improving state on	24.9%	2016-17 25%	64%	90%
the English language		2017-18 38%		
proficiency		2018-19		
assessment		51%		

Appendix B: EDUCATOR EQUITY DIFFERENCES IN RATES

Instructions: Each SEA must complete the appropriate table(s) below. Each SEA calculating and reporting student-level data must complete, at a minimum, the table under the header "Differences in Rates Calculated Using Student-Level Data".

Nevada Department of Education does not currently have a system in place to calculate educator equity rates using student-level data.

DIFFERENCES IN RATES CALCULATED USING STUDENT-LEVEL DATA

2017-2018*

Appendix B

Schools	% of Teachers Rated Ineffective	% of Teachers who are Out-of-field	% Teachers who are Inexperienced	Total Number of Teachers**	Number of Schools
High FRL Title I Schools	1.5064% (of 7,302)	1.4536% (of 9,081)	12.2343% (of 9,081)	Data Set Dependent	189
Low FRL Non-Title I Schools	0.8775% (of 3,198)	2.0574% (of 4,666)	5.8937% (of 4,666)	Data Set Dependent	110

Difference 0.629% -0.60% 6.34%

Schools	% of Teachers Rated Ineffective	% of Teachers who are Out-of-field	% Teachers who are Inexperienced	Total Number of Teachers**	Number of Schools
High Minority Title I Schools	1.5914% (of 6,598)	1.0168% (of 8,261)	11.8388% (of 8,261)	Data Set Dependent	136
Low Minority non-Title I Schools	1.039% (of 1,925)	3.0272% (of 2,940)	6.4626% (of 2,940)	Data Set Dependent	98

Difference 0.55% -2.01% 5.38%

- ** The percentages reported are based on two distinct data sets, each with a different total number of teacher count as indicated by including the numbers in parentheses. Due to the differences, the rates to determine "% of Teachers who are Out-of-field" and "% Teachers who are Inexperienced" have common denominators, and the rates to determine "% of Teachers Rated Ineffective" is based on a data set that has a lower total number of teachers. While the data was matched to determine the total number of schools included, the total number of teachers is data set dependent to allow the most robust data to be reported for each metric.
- * NDE has not historically collected teacher experience data, other than years of in-state Nevada teaching, and districts all had varying definitions and business rules to determine teacher placement on their salary schedules based on years of experience. With the implementation of OPAL, all Nevada educators will be required to update their online portal with years of experience outside of the state, as defined by the business rules based on the ESSA

Teaching & Leading Work Group recommendations. Therefore, the addition of this information will allow NDE to determine educator equity gaps based on inexperience beginning with the 2018-2019 school year.

Data Sources: NDE Bighorn Licensure Database; District-Reported NEPF Ratings Spreadsheets; District-Reported Licensed Personnel Staffing Placement Report; SAIN (System of Accountability Information in Nevada) Student Database, OPAL.

Appendix C: EDUCATOR EQUITY EXTENSION

Instructions: If an SEA requests an extension for calculating and reporting student-level educator equity data under 34 C.F.R. § 299.13(d)(3), it must: (1) provide a detailed plan and timeline addressing the steps it will take to calculate and report, as expeditiously as possible but no later than three years from the date it submits its initial consolidated State plan, the data required under 34 C.F.R. § 299.18(c)(3)(i) at the student level and (2) complete the tables below.

DIFFERENCES IN RATES CALCULATED USING DATA OTHER THAN STUDENT-LEVEL DATA

Prior to the collection of the educator equity data included in this the most recent analysis and reporting of Nevada educator equity data is outlined in the Nevada Plan for Equitable Access to Excellent Educators that was submitted to US ED in June 2015 and approved on September 10, 2015. This information is reflected in the table below and reflects 2013-14 educator data. Regarding this data, it is important to note the following:

- Two of the three measures (out-of-field and inexperienced) were included.
- "Inexperienced was defined as teachers who are in their first year of practice (Due to limitations with data collection / reporting processes, this data reflects those who are in their first year of practice in the state of Nevada only). Future plans will reflect overall total years of experience.
- "Out of field" was defined as one who has licensure in an areas other than the subject of a teacher's current assignment.
- The ineffective measure is not included, as the NEPF was not yet implemented statewide. (Educator evaluation data was collected by NDE for the first time in 2017, using 2015-16 school year ratings.)
- Rates for "Non-Highly Qualified" teachers (pursuant to the NCLB definition) are included, since these data were collected and used to develop the 2015 Plan. "Full-state certification" will be used in future plans.

The Plan in its entirety is available on the NDE website.

Appendix D: ESSA WORK GROUP RECOMMENDATIONS

Accountability Work Group

#	Recommendation	ESSA Advisory Group Decision
1	Accountability measures of workforce/college and career (CCR) readiness should only apply to high schools.	Approved
2	Use the ACT and ACT Work Keys Assessment as a measure of CCR.	Approved
3	Indicate the percentage of students taking the ACT and/or ACT Work Keys and the average score earned on the ACT and ACT Work Keys in the NSPF school rating.	Approved
4	Clarify/communicate the NSPF measures and meaning.	Approved
5	Revise the NSPF to include trends in accountability measures including reporting on subgroup measurements (EL, FRPC, etc.).	Approved
6	Ensure the rating system addresses the progress that all student groups make in order to provide an equitable picture and demonstrate school achievement.	Approved
7	Measure school offerings of courses with supports and accommodations to all students.	Review feasibility
8	Track the growth of students as individual learners.	Included in NSPF
9	Promote and track student access and participation in before and after school clubs, sports, enrichment, and/or activities.	Review feasibility
10	Compare percentage of clubs and capacity to the percentage of students enrolled. Schools allocate adequate funding and personnel for before and after school activities.	Review feasibility
11	Track staff attendance.	Recommend for District framework
12	Track staff continuity and transiency.	Recommend for reporting but not Accountability framework
13	Use an N-size of 10 for all accountability determinations.	Convene technical advisory group to review
14	Calculation of 4-year Adjusted Cohort Graduation Rate (ACGR) should also include ESSA's Section 1111(c)(4)(F) "Partial Attendance" requirement.	Study impact
15	Identify "Comprehensive Intervention" high schools based on more than just the 4-year ACGR graduation rates.	Approved

#	Recommendation	ESSA Advisory Group Decision
16	At the District level, measure access to a Well-Rounded Education.	Approved
17	Measure a District's collaborative communication plan.	Reporting and transparency only through link to school or district communications plan, if feasible

Assessment Work Group

#	Recommendation	ESSA Advisory Group Decision
1	End of Course Exams (EOCs) should be offered more often than once per year, and extend the testing window to include the last week of the school year for all Nevada school districts.	Approved
2	Implement multiple assessments for the Nevada Alternative Assessments (NAA).	Approved
3	Provide educational institutions with a more accurate measure of EL students' progress over time (i.e. after they have exited EL services).	Approved
4	Create assessment advisory group for communication from Nevada Department of Education (NDE) to Nevada districts.	Approved
5	Assess social and emotional skills (soft skills) development.	Consider for dashboard, if feasible
6	Utilize non-profits, community partners, institutions of higher learning, and others, to build a network of providers to support the Nevada State Assessment System and assessment related services.	Not Approved
7	Leverage Smarter Balanced Digital Library, interim assessments and summative assessments to provide actionable feedback to educators that can be used to adjust ongoing instruction to meet the need of individual students.	Approved

English Language Learner Work Group

#	Recommendation	ESSA Advisory		
		Group Decision		
1	Accountability: Use Adequate Growth Percentile (AGP) as English learner accountability measure.	Approved		
2	Accountability: Include English Learner performance in reporting annually.	Approved		
3	Accountability: Include English Learners performance across all grade levels in accountability system.	Approved		
4	Accountability: Ensure that the weighting of English language development in new accountability determinations is meaningful.	Approved		
5	Accountability: Include former English Learner performance in accountability for four years	Approved		
6	Accountability: Include recently arrived English Learners in assessment in first year; include them in accountability results beginning year three	Approved		
7	Statewide Identification and Reclassification: Nevada should adopt the updated Nevada English Learner Program Flowchart as the standardized, statewide procedure to identify and reclassify English learners.	Approved		
8	Statewide Identification and Reclassification: Convene multi-specialty expert work groups to establish formal protocols to ensure consistent implementation that ensures appropriate decisions are made and that the rights of English learners are safeguarded.	Approved		
9	Statewide Identification and Reclassification: Seek state funding to support districts in the monitoring and support of students reclassified English proficient during the 4- year period following reclassification.	Approved		
10	Statewide Identification and Reclassification: Periodically review the proficiency scores on the WIDA ACCESS assessment used to determine English language proficiency for the state of Nevada to ensure that the criteria are appropriately aligned with the academic language needs of students to ensure access to state academic content standards.	Approved		
11	Long-term English Learners:	Approved		
	Define Long-term English learner as an English learner who has not achieved English language proficiency within 6 years of initial classification.			
12	Long-term English Learners:	Approved		
	Schools/districts should be required to provide language instruction educational program models, which are specifically designed, for long-term English learners.			
13	Long-term English Learners:	Approved		

#	Recommendation	ESSA Advisory
		Group Decision

Ensure that teachers and administrators receive the professional learning necessary to build capacity to provide language instruction educational program models that are designed to meet the unique needs of long-term English learners.

School Improvement Work Group

#	# Recommendation				
1	NDE's role in school improvement should move form compliance to collaboration. This means:	Approved			
	 providing structure/framework for the consolidated application (needs assessment, school performance plan, grant applications, etc.) facilitate the sharing of resources and best practices data collection/monitoring collaborate and support when completing required documentation throughout the year, i.e., needs assessment to monitoring reports. Emphasis on working collaboratively to set goals when creating the SPP and choosing evidence-based programs for improvement. technical assistance 				
	 identifying funding aligned to needs assessment 				
	 articulate course of action for those not meeting goals identifying schools (designations) ensuring timeliness and quality of data 				
2	NDE should provide districts and schools with the following:	Approved			
	 assistance with capacity building a gradual release of support to schools as they improve hierarchy of supports at state, district, school levels regular school support meetings action plan and aligned timelines clear and consistent messaging of federal and state requirements clearly defined expectations competence 				
3	 NDE should help districts and schools create strong improvement plans by: providing examples building a hierarchy of support with action plan and timeline (MTSS model) creating flexibility to address unique needs providing resource lists providing PD on data-based decision making and evidence-based strategies Technical assistance Have clear, consistent, well-defined expectations/requirements for school improvement aligned to Framework for 3-stars and above Guide/facilitate the SPP process for priority districts/schools based on 	Approved			
4	needs/capacity. Expectations for Level 1 and 2 Schools:	Approved			

#	Recommendation	ESSA Advisory Group Decision
	Level 1 (Accelerated Support includes Comprehensive Schools)	
	 SEA and LEA approves School Performance Plan Complete interim needs assessment every year and full assessment every 3 years; SEA monitors progress in collaboration with the LEA and school team Must show rapid improvements (within 3 years) in Conditions for School Effectiveness; Schools receive priority assistance from NDE, both in strategies, technical assistance and funding; Schools can be designated Turnaround. 	

Level 2 (Priority Support includes Targeted Schools)

- LEA approves School Performance Plan
- Complete interim needs assessment every year and full assessment every 3 years;
- Schools receive priority assistance from NDE, both in strategies, technical assistance and funding;
- LEA monitors benchmark progress throughout the year;
- Schools can be designated Turnaround.
- **5** Expectations for Level 3 and 4 Schools:

Approved

Level 3 (Coordinated Support)

- LEA reviews and monitors the School Performance Plan (SPP);
- Must complete a needs assessment every 3 years;
- NDE and/or LEA supports schools in area of need.

Level 4 (Self Support)

- Considerable autonomy and flexibility;
- LEA reviews and monitors the School Performance Plan (SPP);
- Must complete a needs assessment every 3 years;
- LEA led support as needed;
- Has access to NDE tools and resources as needed.

Funding Streams Work Group

#	Recommendation	ESSA Advisory Group Decision
1	Create a process by which the Department solicits, reviews, and establishes a list of evidence-based programs. In this work, the Department will include learnings from the field (teachers, existing NV providers, etc.)	Approved
2	In an effort to create efficiency, the Department will work with districts to create a consolidated application that better facilitates strategic planning. This work would result in the alignment of the needs assessment, strategy selection, and available funding resources. It would also free up time spent on applications so that school site, district, and NDE staff can spend more time in service to students.	Approved

#	Recommendation	ESSA Advisory Group Decision
3	The Department provides written guidance on the allowable uses of federal funds. Guidance must be both relevant and actionable.	Approved
4	The Department identifies and communicates the SEA strategies that will drive the stat's strategic use of federal funds.	Approved
	Leadership: Investment in evidence-based programs to provide sustained support of school leaders (and district teams in certain cases).	
	Professional Development: NEPF	
5	Districts perform an audit of existing use of federal funds and identify short, mid, and long-term goals to align funding and high-impact programming.	Approved

Teaching and Leading Work Group

#	Recommendation	ESSA Advisory
		Group Decision
1	Definition of Inexperienced/Experienced Teachers	Approved (with
	 "Inexperienced" teachers should be defined as those with less than 3 full years of contracted teaching experience in a K-12 public school. In addition to "inexperienced" teachers being reported, experience levels of teachers at 5-year intervals (i.e. 5-10, 11-15, 16-20, 21-25, 26-30, 31+ years) should be reported for each school. 	intervals based on capacity for dashboard reporting)
2	Not Fully Licensed/Out of Field Teachers: Grades/Subjects/Areas of Licensure	Approved Areas
	 Nevada should report the number/percentage of teachers at each school who are "teaching out-of-field or are not fully state certified" in the following areas: Core Content Areas – Math, Language Arts, Science, Social Studies Elementary Early Childhood Special Education Possible consideration of other areas to report: Business and Industry Art/Music/PE Foreign Languages Other Licensed Personnel 	Under First Bullet (future consideration for second bullet)
3	Not Fully Licensed/Out of Field Teachers: Types of Licensure	Approved
	 Nevada should report the number/percentage of teachers at each school who are teaching with the following: Provisional Licenses Conditional/Alternative Route to Licensure ARC/Option Special Education Program 	

#	Recommendation	ESSA Advisory		
		Group Decision		
4	Requirements Permitted for Provisional Licensure	Approved (including student		
	• The following requirements should continue to be permitted for provisional licensure:	teaching)		
	Basic Skills ProficiencySubject Area Proficiency			
	 Pedagogy Proficiency 			
	 Up to 6 Credits of Coursework Provisional licensure should not be permitted if student teaching requirement has not 			
	been met.			
5	Other Areas of Data Collection/Reporting	Approved		
	• The number/percentage of teachers with the following licensure endorsements			
	should be reported by school: O TESL/ELAD			
	 Reading Specialist 			
	 National Board Certification Teacher Leadership* 			
	 Numbers/percentages of the following staffing data should be reported by 			
	school: O Teacher Vacancies			
	o Teacher Absences			
	Long Term SubstitutesTeacher Turnover/Retention Rates			
6	Educator Effectiveness: Statewide Educator Evaluation System for Licensed Personnel	Approved		
	 Nevada should maintain a statewide system for evaluation for licensed personnel. 			
	 Current measures and percentages of state and district-determined measures should be maintained. 			
7	Educator Effectiveness: Definition of "Ineffective" Teachers and Reporting (Ratings, Standards, Indicators)	Approved		
	 Nevada should use NEPF ratings to define ineffective/effectiveness. 			
	• Ineffective and Developing NEPF ratings should be combined for purposes of federal reporting of "Ineffective" teachers.			
	• For state reporting, all ratings (including Effective and Highly Effective) should be reported separately.			
	 Standard and Indicator-level scores should be reported to identify areas of strength/professional growth. 			
8	Data Collection/Reporting for School Administrators/Leaders	Not Required for ESSA/For Further		
	None of the following should be considered for school-based	Consideration		
	administrator/leader reporting: o Inexperienced/Years of Experience	(possible		
	 Effectiveness Ratings 	dashboard)		
0	Areas of Licensure/Endorsements Title H. A. Frynd User, State Activities and Districts/Charters.	Lavound		
9	Title II-A Fund Use: State Activities and Districts/Charters	Approved		

#	Recommendation	ESSA Advisory Group Decision	
	Use of Title II-A funds at state and district/charter levels should be targeted and	•	
	focused, and aligned with identified state and local human capital needs.		
10	3% of Title II-A for Statewide "Principal and Other School Leader" Development	Approved	
	3% of Nevada's Title II-A allocation should be used for statewide activities related to principal/other school leader development. The funds should be spent on a variety of areas related to leader development, but a portion should focus on NEPF implementation and school turnaround/transformation.		

Nevada's Approach to Differentiated School Support & Improvement

NDE (SEA) Actions District (LEA) Actions **School Community Actions** Accountability: Establish Targets. Accountability: Celebrate and recognize the work of schools. Identify places to expand impact of school-level practices, including matching mentor schools to similar schools both **Self Support:** Participate in active dialogues on school data and plans. Recognition <u>Support</u>: Review implementation of district & school plans; review and disseminate promising practice examples. District facilitates data sharing with families. & Replication Schools (Reward, Shining <u>Support</u>: Provide voluntary access to district analysis & review tools for every district & school. Star, Blue Ribbon, etc.) Accountability: Establish Targets Accountability: Recognize improvement. Participate in active dialogues on school data and plans. <u>Support</u>: Provide assistance; as requested, including professional development <u>Support</u>: Use district analysis & review tools to **Coordinated Support:** On-Track Schools (Sustainably 3 & 4 Star Schools) improvement plans Accountability: Revise plans & monitoring Accountability: Monitor and support Performance Communicate with Org Team/ Board Team Compact Schools trending up. **Priority Support: Guiding Principles** Support: Collaborate Expanding opportunities for Non-Rising Star, Non-Sustained 3 Star Support: Consult on parents to participate. Schools, may also include Targeted Support w/ SEA on SPP. Assist in increases outcomes for kids Role Clarity and Collaboration are driving factors in the success of our kids Accelerated Support: Recognition is a centerpiece of Rising Star (1 Star, 2 Star Flat or Downward SEA establishes targets via Facilitated conversation growing what works Performance Compact. School collaborates w/ LEA & SEA on SPP Trending, Federally Designated Comprehensive by SEA and LEA on Data dialogues at every level Support) and schools that have entered an School Performance. promote positive growth and migrates to intervention. alternative governance model (SB 92, ASD, Non-Participate in crafting Collective oversight of plan school vision & Profit Partnership, Local Government design, delivery, implementation, participate available Partnership, Empowerment School, target setting, monitoring, and identification of funding streams. governance structures Performance Compact School)

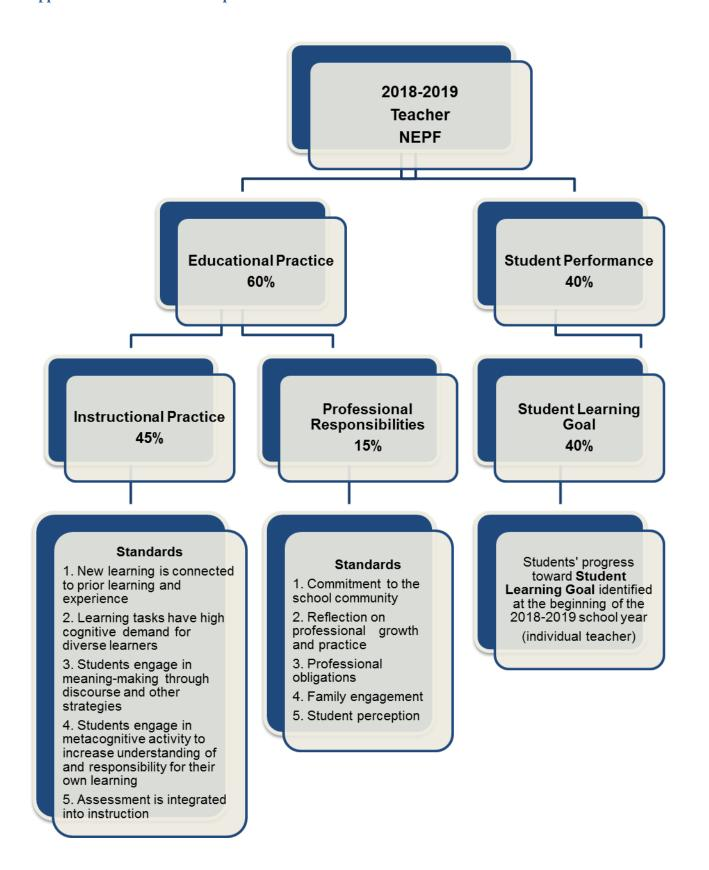
Appendix F: overview of essa programs and budgets

Title	Program	Funds Available to Nevada*
Title I, Part A*	Improving Basic Programs Operated By State and Local Educational Agencies	Estimated 2017–18 funding: \$123.1 million
		 99% to LEAs= \$121,869,000 1% for state administration= \$1,231,000
Title I, Part B*	State Assessment Grants	Estimated 2017–18 funding: \$4.7 million
Title I, Part C*	Education of Migratory Children	Estimated 2017–18 funding: \$210, 361
Title I, Part D*	Prevention and Intervention Programs for Children and Youth Who Are Neglected, Delinquent, or At-Risk	Estimated 2017–18 funding: \$355, 832
Title II, Part A*	Preparing, Training, and Recruiting High Quality Teachers, Principals, and Other School Leaders	Estimated 2019–20 funding: \$13.1 million
		 92.15% to LEAs= \$12,087,754 %5 for administrative and state-level activities= \$655,873 3% set aside for school leader development = \$373,848
Title II, Part B	National Activities: Variety of competitive grant opportunities including:	National authorized appropriation for 2017–18: \$468,880,575
	 Literacy Education for All, Results for the Nation Teacher and School Leader Incentive 	
	program (Formerly the Teacher Incentive Fund)School Leader Recruitment and Support	
Title III*	STEM Master Teacher Corps Language Instruction for English Learners and Immigrant Students	Estimated 2017–18 funding: \$7.6 million
Title IV, Part A*	Student Support and Academic Enrichment Grants	Estimated 2017–18 funding: \$4 million
		 95% to LEAs= \$3,800,000 5% for administrative and state-level activities= \$200,000
Title IV, Part B*	21st Century Community Learning Centers	Estimated 2017–18 funding: \$7.9 million

Title	Program	Funds Available to Nevada*
Title IV, Part C Expanding Opportunity Through Quality Charter schools		Information not yet available. The NDE anticipates that Nevada will apply for funds in 2017–18.
Title IV, Part D	Magnet Schools Assistance	SEA not eligible for funding
Title IV, Part E	Family Engagement in Education Programs	SEA not eligible for funding
Title IV, Part F	 National Activities Education innovation and research Community support for school success Promise neighborhoods and community schools National activities for school safety Academic enrichment 	SEA not eligible for funding
Title V*	Rural Education Initiative	Estimated 2017–18 funding: \$91,429 million
Title VI	Indian, Native Hawaiian, and Alaska Native Education	SEA not eligible for funding
Title VII	Impact Aid	SEA not eligible for funding
Title VIII	General Provisions and Definitions	SEA not eligible for funding
Title IX, Part A* (Title VII, Subpart B of the McKinney Vento-Homeless Assistance Act)	Education for Homeless Children and Youth	Estimated 2017–18 funding: \$685,268
Title IX, Part B, Section 9212	Preschool Development Grants	National authorized appropriation for 2017–18: \$40,993,152

^{*}State allocations are preliminary estimates based on currently available data and subject to change. The estimated amount of funds that may be used for state-level administration in Titles IA, IIA, III, and IV A is provided for planning purposes. However, NDE may use a portion of the funds for administrative purposes across programs.

Appendix G: Nevada educator performance framework for teachers



Appendix H: Staffing/Vacancy Data Comparisons (2015-2016 to 2016-2017)

Statewide

Novemb er 2016 Total Staffing	Nov 2016 Total Vacancies	November 2016 % Vacant Positions	December 2015 Total Staffing	December 2015 Total Vacancies	December 2015 % Vacant Positions	# Diff fro m 15- 16 to 16- 17	% Diff from 15-16 to 16- 17
22,781	578	2.5%	21,972	817	3.7%	-239	- 1.18 %

District	November 2016 Total Staffing	Nov 2016 Total Vacancies	November 2016 % Vacant Positions	December 2015 Total Staffing	December 2015 Total Vacancies	December 2015 % Vacant Positions	# Diff fro m 15- 16 to 16- 17	% Diff from 15-16 to 16- 17
Clark	15,808	437	2.8%	15,695	698	4.4%	-261	- 1.68 %
Washoe	4,004	34	0.8%	3,127	27	0.9%	7	- 0.01 %
Others/ Rurals	2,969	108	3.6%	3,151	92	2.9%	16	0.72 %

Schools	November 2016 Total Staffing	Nov 2016 Total Vacancies	November 2016 % Vacant Positions	December 2015 Total Staffing	December 2015 Total Vacancies	December 2015 % Vacant Positions	# Diff fro m 15- 16 to 16- 17	% Diff from 15-16 to 16- 17
Victory	1,168	47	4.0%	1,071	95	8.9%	-48	- 4.85 %
Zoom	2,638	87	3.3%	1,660	94	5.7%	-7	- 2.36 %
Focus	1,153	62	5.4%	1,135	74	6.5%	-12	- 1.14 %
Priority	1,371	59	4.3%	1,328	99	7.5%	-40	- 3.15 %

Stars	November 2016 Total Staffing	Nov 2016 Total Vacancies	November 2016 % Vacant Positions	December 2015 Total Staffing	December 2015 Total Vacancies	December 2015 % Vacant Positions	# Diff fro m 15- 16 to 16- 17	% Diff from 15-16 to 16- 17
1-Star	516	25	4.8%	460	39	8.5%	-14	- 3.63 %
2-Star	4,811	218	4.5%	4,729	304	6.4%	-86	- 1.90 %
3-Star	10,071	204	2.0%	9,813	354	3.6%	-150	- 1.58 %
4-Star	3,672	61	1.7%	3,548	67	1.9%	-6	0.23 %
5-Star	3,076	40	1.3%	3,000	39	1.3%	1	0.00

APPENDIX I: Point Attribution Tables for the Nevada School Performance Framework

The Point Attribution Table (PAT) identifies points for each Indicator and Measure and were developed in collaboration with Nevada stakeholders. The information in the rate column represents the percent of performance for each Indicator/Measure and the corresponding points assigned. Typically performance in the PAT is set at maximum point earnings at the SEA 2022 Long term Goals or 85th percentile of statewide student performance, half points set at the 2017 measures of interim progress or 50th percentile of statewide student performance, and minimum point earning at the 15th percentile of statewide student performance.

Elementary School Point Attribution Tables:

ES Indicator: Academic Achievement (25 points total)

ES Measure: Math, ELA, and Science Pooled Proficiency (20 points possible)

D ((0/)	
Rate (%)	Points
≥60	20
<60 and ≥58	19
<58 and ≥56	18
<56 and ≥55	17
<55 and ≥54	16
<54 and ≥53	15
<53 and ≥52	14
<52 and ≥50	13
<50 and ≥49	12
<49 and ≥48	11
<48 and ≥46	10
<46 and ≥44	9
<44 and ≥42	8
<42 and ≥40	7
<40 and ≥38	6
<38 and ≥35	5
<35 and ≥33	4
<33 and ≥30	3
<30 and ≥26	2
<26	1

ES Measure: Grade 3 ELA Proficiency (5 points possible)

Rate	Points
≥63	5
< 63 and ≥51	4
<51 and ≥38	3
<38 and ≥25	2
<25	1

ES Measure: Math CRT MGP (10 points possible)

Rate	Points
≥65	10
<65 and ≥61	9
<61 and ≥58	8
<58 and ≥54	7
<54 and ≥51	6
<51 and ≥48	5
<48 and ≥44	4
<44 and ≥40	3
<40 and ≥35	2
<35	1

ES Measure: ELA CRT MGP (10 points possible)

Rate	Points
≥65	10
<65 and ≥61	9
<61 and ≥58	8
<58 and ≥54	7
<54 and ≥51	6
<51 and ≥48	5
<48 and ≥44	4
<44 and ≥40	3
<40 and ≥35	2
<35	1

ES Measure: Math CRT AGP (7.5 points possible)

Rate	Points
≥52	7.5
<52 and ≥50	7.0
<50 and ≥47	6.5
<47 and ≥44	6
<44 and ≥41	5.5
<41 and ≥39	5
<39 and ≥37	4.5
<37 and ≥35	4
<35 and ≥33	3.5
<33 and ≥31	3
<31 and ≥29	2.5

Rate	Points
<29 and ≥27	2
<27 and ≥25	1.5
<25 and ≥23	1
< 23	0.5

ES Measure: ELA CRT AGP (7.5 points possible)

Rate	Points
≥63	7.5
<63 and ≥61	7.0
<61 and ≥59	6.5
<59 and ≥57	6
<57 and ≥55	5.5
<55 and ≥53	5
<53 and ≥51	4.5
<51 and ≥49	4
<49 and ≥47	3.5
<47 and ≥45	3
<45 and ≥43	2.5
<43 and ≥41	2
<41 and ≥38	1.5
<38 and ≥35	1
< 35	0.5

ES Indicator: English Language Proficiency (10 points total)

ES Measure: English Learner WIDA AGP

Rate	Points
≥57	10
<57 and ≥54	9
<54 and ≥51	8
<51 and ≥48	7
<48 and ≥45	6
<45 and ≥42	5
<42 and ≥39	4
<39 and ≥36	3
<36 and ≥33	2
<33	1

ES Indicator: Opportunity Gap (20 points total)

ES Measure: Prior non-proficient meeting Math CRT AGP (10 points possible)

Rate	Points
≥42	10
<42 and ≥39	9
<39 and ≥36	8
<36 and ≥33	7
<33 and ≥30	6
<30 and ≥27	5
<27 and ≥24	4
<24 and ≥20	3
<20 and ≥16	2
<16	1

ES Measure: Prior non-proficient meeting ELA CRT AGP (10 points possible)

Rate	Points
≥52	10
<52 and ≥49	9
<49 and ≥46	8
<46 and ≥43	7
<43 and ≥40	6
<40 and ≥37	5
<37 and ≥34	4
<34 and ≥31	3
<31 and ≥27	2
<27	1

ES Indicator: Student Engagement (10 points total)

ES Measure: Chronic Absenteeism (10 points possible)

Rate	Points
<5	10
≥5 and <6	9.5
≥6 and <7	9
≥7 and <8	8.5
≥8 and <9	8
≥9 and <10	7.5
≥10 and <11	7
≥11 and <12	6.5
≥12 and <13	6
≥13 and <14	5.5
≥14 and <15	5
≥15 and <16	4.5
≥16 and <17	4
≥17 and <18	3.5

Rate	Points
≥18 and <19	3
≥19 and <20	2.5
≥20 and <21	2
≥21 and <22	1.5
≥22 and <23	1
≥23 and <24	0.5
≥24	0

Note: A school demonstrating improvement of at least 10% over the prior year's performance for Chronic Absenteeism will earn an additional 1 point (elementary/middle school) up to the maximum number of possible points (10 points for Elementary/Middle school).

ES Measure: Climate Survey Participation Bonus (2 points possible)

Rate	Points
≥75	2

Middle School Point Attribution Tables

MS Indicator: Academic Achievement (25 points total)

MS Measure: Math, ELA, Science CRT Pooled Proficiency (25 points possible)

Rate	Points
≥ 56	25
<56 and ≥55	24
<55 and ≥54	23
<54 and ≥52	22
<52 and ≥50	21
<50 and ≥48	20
<48 and ≥46	19
<46 and ≥44	18
<44 and ≥42	17
<42 and ≥41	16
<41 and ≥40	15
<40 and ≥39	14
<39 and ≥37	13
<37 and ≥36	12
<36 and ≥34	11
<34 and ≥32	10
<32 and ≥30	9
<30 and ≥28	8
<28 and ≥27	7

Rate	Points
<27 and ≥26	6
<26 and ≥25	5
<25 and ≥24	4
<24 and ≥23	3
<23 and ≥22	2
<22	1

MS Indicator: Growth (30 points total)

MS Measure: Math CRT MGP (10 points possible)

Rate	Points
≥65	10
<65 and ≥61	9
<61 and ≥58	8
<58 and ≥54	7
<54 and ≥51	6
<51 and ≥48	5
<48 and ≥44	4
<44 and ≥40	3
<40 and ≥35	2
<35	1

MS Measure: ELA CRT MGP (10 points possible)

Rate	Points
≥65	10
<65 and ≥61	9
<61 and ≥58	8
<58 and ≥54	7
<54 and ≥51	6
<51 and ≥48	5
<48 and ≥44	4
<44 and ≥40	3
<40 and ≥35	2
<35	1

MS Measure: Math CRT AGP (5 points possible)

Rate	Points
≥42	5
<42 and ≥39	4.5
<39 and ≥35	4
<35 and ≥31	3.5

Rate	Points
<31 and ≥27	3
<27 and ≥24	2.5
<24 and ≥21	2
<21 and ≥18	1.5
<18 and ≥15	1
<15	0.5

MS Measure: ELA CRT AGP (5 points possible)

Rate	Points
≥61	5
<61 and ≥58	4.5
<58 and ≥55	4
<55 and ≥51	3.5
<51 and ≥48	3
<48 and ≥45	2.5
<45 and ≥41	2
<41 and ≥37	1.5
<37 and ≥32	1
<32	0.5

MS Indicator: English Language Proficiency (10 points total)

MS Measure: English Learner WIDA AGP (10 points possible)

Rate	Points
≥36	10
<36 and ≥32	9
<32 and ≥29	8
<29 and ≥26	7
<26 and ≥23	6
<23 and ≥20	5
<20 and ≥18	4
<18 and ≥16	3
<16 and ≥13	2
<13	1

MS Indicator: Opportunity Gap (20 points total)

Measure: Prior non-proficient meeting Math CRT AGP (10 points possible)

Rate	Points
≥24	10
<24 and ≥21	9
<21 and ≥19	8
<19 and ≥17	7
<17 and ≥15	6
<15 and ≥13	5
<13 and ≥11	4
<11 and ≥10	3
<10 and ≥8	2
<8	1

MS Measure: Prior non-proficient meeting ELA CRT AGP (10 points possible)

Rate	Points
≥34	10
<34 and ≥32	9
<32 and ≥30	8
<30 and ≥28	7
<28 and ≥26	6
<26 and ≥24	5
<24 and ≥22	4
<22 and ≥19	3
<19 and ≥16	2
<16	1

MS Indicator: Student Engagement (15 points total)

MS Measure: Chronic Absenteeism (10 points possible)

Rate	Points
<5	10
≥5 and <6	9.5
≥6 and <7	9
≥7 and <8	8.5
≥8 and <9	8
≥9 and <10	7.5
\geq 10 and <11	7
≥11 and <12	6.5
≥12 and <13	6
≥13 and <14	5.5

Rate	Points
≥14 and <15	5
≥15 and <16	4.5
\geq 16 and <17	4
\geq 17 and <18	3.5
\geq 18 and <19	3
≥19 and <20	2.5
≥20 and <21	2
≥21 and <22	1.5
≥22 and <23	1
≥23 and <24	0.5
≥24	0

Note: A school demonstrating improvement of at least 10% over the prior year's performance for Chronic Absenteeism will earn an additional 1 point (elementary/middle school) up to the maximum number of possible points (10 points for Elementary/Middle school).

MS Measure: Students on Track for High School per NAC 389.445 (I) A-D

Rate	Points
≥90	3
<90 and ≥75	2
<75 and ≥60	1
<60	0

MS Measure: Academic Learning Plans (2 points possible)

Rate	Points
≥95	2

MS Measure: Climate Survey Participation Bonus (2 points possible)

Rate	Points
≥75	2

High School Point Attribution Tables

HS Indicator: Academic Achievement (25 points total)

HS Measure: Math ACT (10 points possible)

Rate	Points
≥ 42.4	10
< 42.4 and ≥ 41.1	9.5
$< 41.1 \text{ and } \ge 39.7$	9
$< 39.7 \text{ and } \ge 38.4$	8.5
< 38.4 and ≥ 37	8
$< 37 \text{ and } \ge 35.7$	7.5
$< 35.7 \text{ and } \ge 34.3$	7
< 34.3 and ≥ 33	6.5
< 33 and ≥ 31.6	6
$< 31.6 \text{ and} \ge 30.3$	5.5
$< 30.3 \text{ and} \ge 28.3$	5
$< 28.3 \text{ and} \ge 25.3$	4.5
$< 25.3 \text{ and} \ge 22.4$	4
< 22.4 and ≥ 19.4	3.5
$< 19.4 \text{ and} \ge 16.5$	3
$< 16.5 \text{ and} \ge 13.5$	2.5
$< 13.5 \text{ and} \ge 10.6$	2
$< 10.6 \text{ and} \ge 7.6$	1.5
$< 7.6 \text{ and } \ge 4.7$	1
< 4.7	0.5

HS Measure: ELA ACT (10 points possible)

Rate	Points
≥ 55.9	10
$< 55.9 \text{ and} \ge 54.9$	9.5
$< 54.9 \text{ and} \ge 53.9$	9
$< 53.9 \text{ and} \ge 52.9$	8.5
$< 52.9 \text{ and} \ge 51.9$	8
$< 51.9 \text{ and} \ge 50.9$	7.5
$< 50.9 \text{ and} \ge 49.8$	7
$< 49.8 \text{ and} \ge 48.8$	6.5
$< 48.8 \text{ and} \ge 47.8$	6
$< 47.8 \text{ and} \ge 46.8$	5.5
$< 46.8 \text{ and} \ge 44.8$	5
< 44.8 and ≥ 41.1	4.5
$< 41.1 \text{ and} \ge 37.3$	4

Rate	Points
$< 37.3 \text{ and} \ge 33.5$	3.5
$< 33.5 \text{ and} \ge 29.8$	3
< 29.8 and ≥ 26	2.5
< 26 and ≥ 22.2	2
< 22.2 and ≥ 18.4	1.5
< 18.4 and ≥ 14.7	1
< 14.7	0.5

HS Measure: Nevada High School Science Assessment (5 points possible)

Rate	Points
≥ 54.3	5
< 54.3 and ≥ 49	4.5
$< 49 \text{ and} \ge 43.7$	4
$< 43.7 \text{ and } \ge 38.4$	3.5
$< 38.4 \text{ and} \ge 33.1$	3
$< 33.1 \text{ and } \ge 29.3$	2.5
$< 29.3 \text{ and} \ge 25.5$	2
$< 25.5 \text{ and} \ge 21.7$	1.5
< 21.7 and ≥ 17.9	1
< 17.9	0.5

HS Indicator: Graduation Rate (30 points total)

HS Measure: 4-Year ACGR (25 points possible)

Rate	Points
≥ 89.4	25
$< 89.4 \text{ and} \ge 88.7$	24
$< 88.7 \text{ and } \ge 87.9$	23
$< 87.9 \text{ and } \ge 87.2$	22
$< 87.2 \text{ and } \ge 86.4$	21
$< 86.4 \text{ and} \ge 85.7$	20
$< 85.7 \text{ and } \ge 84.9$	19
$< 84.9 \text{ and} \ge 84.2$	18
$< 84.2 \text{ and} \ge 83.4$	17
$< 83.4 \text{ and} \ge 82.7$	16
$< 82.7 \text{ and } \ge 81.9$	15
$< 81.9 \text{ and} \ge 81.2$	14
$< 81.2 \text{ and} \ge 80.4$	13

Rate	Points
$< 80.4 \text{ and} \ge 79.3$	12
$< 79.3 \text{ and} \ge 78.2$	11
$< 78.2 \text{ and} \ge 77.1$	10
$< 77.1 \text{ and } \ge 75.9$	9
$< 75.9 \text{ and} \ge 74.8$	8
< 74.8 and ≥ 73.7	7
$< 73.7 \text{ and } \ge 72.6$	6
$< 72.6 \text{ and} \ge 71.5$	5
$< 71.5 \text{ and} \ge 70.4$	4
$< 70.4 \text{ and} \ge 69.3$	3
$< 69.3 \text{ and} \ge 68.1$	2
< 68.1 and ≥ 67	1
< 67	0

HS Measure: 5-Year ACGR (5 points possible)

Rate	Points
≥91.4	5
$< 91.4 \text{ and} \ge 85.3$	4
$< 85.3 \text{ and} \ge 79.2$	3
$< 79.2 \text{ and} \ge 73.1$	2
$< 73.1 \text{ and } \ge 67$	1
< 67	0

HS Indicator: English Language Proficiency (10 points total)

HS Measure: English Learner WIDA AGP (10 points possible)

Rate	Points
≥20	10
<20 and ≥18	9
<18 and ≥15	8
<15 and ≥12	7
<12 and ≥10	6
<10 and ≥8	5
<8 and ≥7	4

Rate	Points
<7 and ≥6	3
<6 and ≥5	2
<5	1

HS Indicator: College and Career Readiness (25 points total)

HS Measure: Post-Secondary Preparation Participation (10 points possible)

Rate	Points
≥ 74.5	10
$< 74.5 \text{ and } \ge 73$	9.5
< 73 and ≥ 71.4	9
$< 71.4 \text{ and } \ge 69.9$	8.5
$< 69.9 \text{ and} \ge 68.3$	8
$< 68.3 \text{ and} \ge 66.8$	7.5
$< 66.8 \text{ and} \ge 65.2$	7
$< 65.2 \text{ and } \ge 63.7$	6.5
$< 63.7 \text{ and } \ge 62.1$	6
< 62.1 and ≥ 60.6	5.5
< 60.6 and ≥ 59	5
< 59 and ≥ 57.5	4.5
$< 57.5 \text{ and} \ge 55.9$	4
$< 55.9 \text{ and} \ge 54.4$	3.5
$< 54.4 \text{ and} \ge 52.8$	3
$< 52.8 \text{ and} \ge 51.3$	2.5
< 51.3 and ≥ 49.7	2
$< 49.7 \text{ and } \ge 48.2$	1.5
< 48.2 and ≥ 46.6	1
< 46.6	0.5

HS Measure: Post-Secondary Preparation Completion (10 points possible)

Rate	Points
≥ 55.8	10
< 55.8 and ≥ 53	9.5
$< 53 \text{ and} \ge 50.1$	9
$< 50.1 \text{ and} \ge 47.3$	8.5
$< 47.3 \text{ and} \ge 44.4$	8
< 44.4 and ≥ 41.6	7.5
$< 41.6 \text{ and} \ge 38.7$	7
$< 38.7 \text{ and} \ge 35.9$	6.5
$< 35.9 \text{ and } \ge 33$	6
< 33 and ≥ 30.2	5.5

Rate	Points
$< 30.2 \text{ and} \ge 27.3$	5
$< 27.3 \text{ and } \ge 24.5$	4.5
$< 24.5 \text{ and} \ge 21.6$	4
$< 21.6 \text{ and} \ge 18.8$	3.5
$< 18.8 \text{ and} \ge 15.9$	3
$< 15.9 \text{ and} \ge 13.1$	2.5
$< 13.1 \text{ and} \ge 10.2$	2
$< 10.2 \text{ and} \ge 7.3$	1.5
$< 7.3 \text{ and } \ge 4.5$	1
< 4.5	0.5

HS Measure: Advanced Diploma (5 points possible)

Rate	Points
≥ 53.3	5
$< 53.3 \text{ and} \ge 39.4$	4
$< 39.4 \text{ and} \ge 25.5$	3
$< 25.5 \text{ and} \ge 11.5$	2
< 11.5	1

HS Indicator: Student Engagement (10 points total)

HS Measure: Chronic Absenteeism (5 points possible)

Rate	Points
<5	5
≥5 and <7	4.5
≥7 and <9	4
≥9 and <11	3.5
≥11 and <13	3
≥13 and <15	2.5
≥15 and <17	2
≥17 and <19	1.5
≥19 and <21	1
≥21 and <23	0.5
≥23	0

Note: A school demonstrating improvement of at least 10% over the prior year's performance for Chronic Absenteeism will earn an additional 0.5 point up to the maximum number of possible points (5 points for High school).

HS Measure: 9th Grade Credit Sufficiency (5 points possible)

Rate	Points
≥ 99.7	5
$< 99.7 \text{ and } \ge 92.4$	4
$< 92.4 \text{ and } \ge 85.1$	3
$< 85.1 \text{ and } \ge 77.8$	2
< 77.8	1

HS Measure: Climate Survey Participation Bonus (2 points possible)

Rate	Points
≥75	2