

INVESTING IN INNOVATION FUND (i3)

FY 2016 VALIDATION APPLICATIONS RECEIVED SUMMARY DOCUMENT

Notes on the i3 Validation Applications Received Summary Document

- 1. The information in this summary is based primarily on the supplemental Applicant Information Sheets submitted by applicants to the i3 grant program; because not all applicants submitted an Applicant Information Sheet, the summary that follows does not necessarily include all applications in all summary data.
- 2. Inclusion of an application in the summary data that follows does not ensure that the application will be considered eligible for an award, or that the application will be funded by the Department of Education. Inclusion of an application in the summary data that follows does not ensure that the application will be considered eligible for an award, or that the application will be funded by the Department of Education.
- 3. Inclusion of an application in this summary information is not an endorsement of an organization, idea, program, or product, and the Department does not validate or guarantee the accuracy of this information. The data are provided in this summary solely for the convenience of the public.

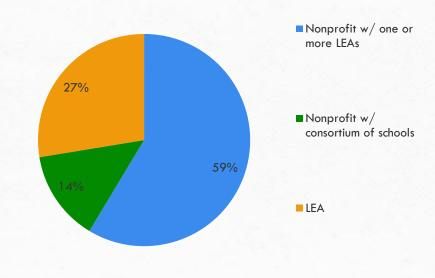


Summary Data

Eligible Applicant Type

Eligible Applicant Type Total Nonprofit w/ one or more LEAs 17 Nonprofit w/ consortium of schools 4 LEA 8 Total

Eligible Applicant Type



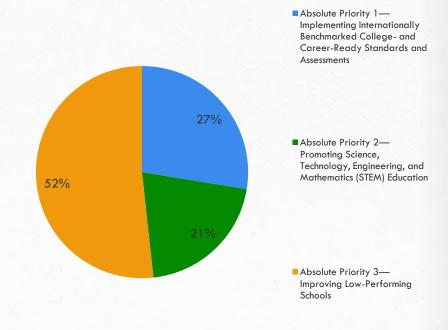


Summary Data

Validation Applications Received by Absolute Priority

Absolute Priority Total Absolute Priority 1—Implementing Internationally Benchmarked College- and Career-Ready Standards and Assessments Absolute Priority 2—Promoting Science, Technology, Engineering, and Mathematics (STEM) Education Absolute Priority 3—Improving Low-Performing Schools 15 29 Total

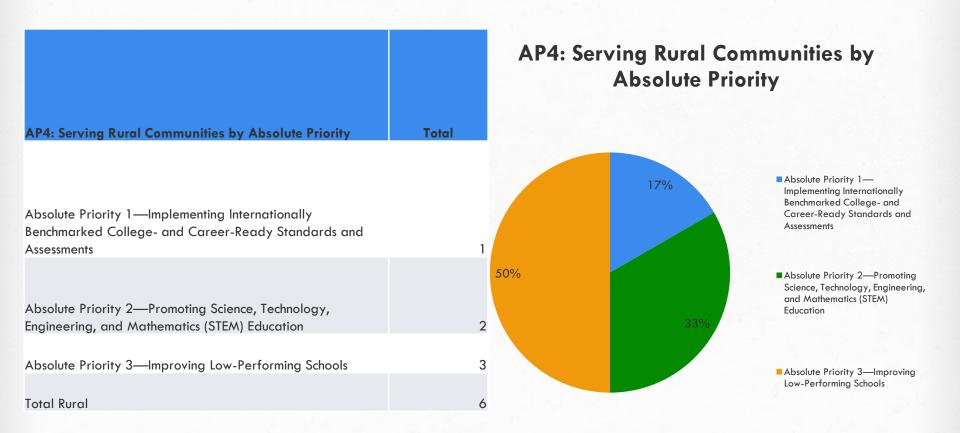
Which Absolute Priority will you address?





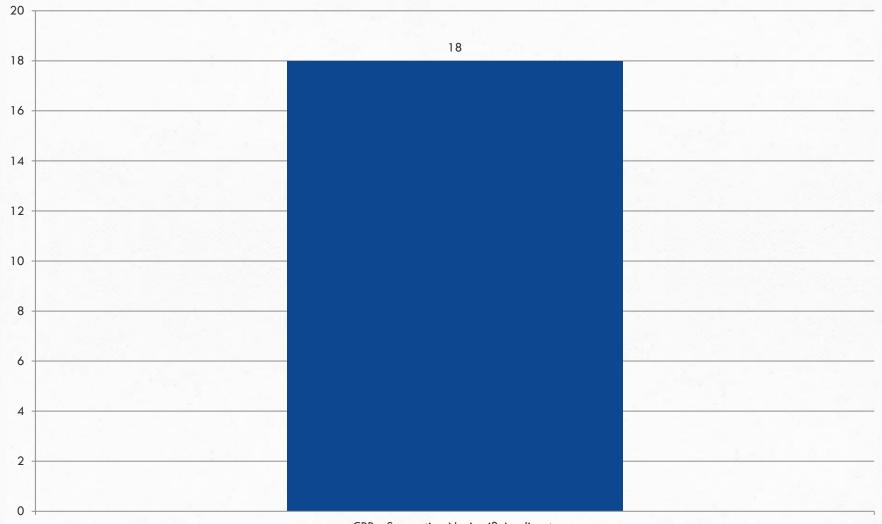
Summary Data

AP4 Serving Rural Communities by Absolute Priority





Competitive Preference Priority Identified





Organization Chart

92697 57069
92697
57069
57069
3,003
43606
38363
02138
32611
93721
46545
.55.5
77845



Organization Chart cont.

ID	Organization:	City/Town:	State:	Zip Code:	
11	New Teacher Project, Inc.	Brooklyn	NY	11201	
12	Carroll County Schools	Carrollton	GA	30116	
12	editori codincy schools	Carroncon		30110	
13	Elements of Education Partners	Tacoma	WA	98402	
	Conses Family of Associate	Cara Lagradus	64	0.4570	
14	Seneca Family of Agencies	San Leandro	CA	94578	
15	Bibb County School District	Macon	GA	31201	
16	Tripura Foundation Incorporated	Pittsburgh	PA	15213	
17	Young Audiences, Inc.	New York	NY	10016	
17	Touring Addresses, men	New York	.,,,	10010	
18	Strategic Education Research Partnership Institute	Washington	DC	20036	
10	The University of Alabama at Dismingham	Dirmingham	A 1	25204	
19	The University of Alabama at Birmingham	Birmingham	AL	35294	
20	Uncommon Schools, Inc.	New York	NY	10003	



Organization Chart cont.

ID	Organization:	City/Town:	State:	Zip Code:
21	University of Indianapolis	Indianapolis	IN	46227
22	Niswonger Foundation	Greeneville	TN	37643
23	Monterey County Office of Education	Salinas	CA	93912
24	New Leaders, Inc.	New York	NY	10010
25	City Garden Montessori School	Saint Louis	МО	63110
26	Westside C	Omaha	NE	68114
27	Worcester Polytechnic Institute	Worcester	MA	01609
28	Education Analytics, Inc.	Madison	WI	53703
29	Success for All Foundation	Baltimore	MD	21286



